

Puerto Rico Aqueduct and Sewer Authority

Preliminary Financial Results for 3rd Quarter of Fiscal Year 2023

April 26, 2023



Puerto Rico Aqueduct and Sewer Authority GOVERNMENT OF PUERTO RICO

Disclaimer

The Puerto Rico Fiscal Agency and Financial Advisory Authority ("AAFAF"), the Puerto Rico Aqueduct and Sewer Authority ("PRASA" or the "Authority"), the Government of Puerto Rico (the "Government"), and each of their respective officers, directors, employees, agents, attorneys, advisors, members, partners or affiliates (collectively, with AAFAF, PRASA and the Government instrumentalities the "Parties") make no representation or warranty, express or implied, to any third party with respect to the information contained herein and all Parties expressly disclaim any such representations or warranties. The Parties do not owe or accept any duty or responsibility to any reader or recipient of this presentation, whether in contract or tort, and shall not be liable for or in respect of any loss, damage (including without limitation consequential damages or lost profits) or expense of whatsoever nature of such third party that may be caused by, or alleged to be caused by, the use of this presentation or that is otherwise consequent upon the gaining of access to this document by such third party.

This document does not constitute an audit conducted in accordance with generally accepted auditing standards, an examination of internal controls or other attestation or review services in accordance with standards established by the American Institute of Certified Public Accountants or any other organization. The projections set forth in this presentation were not prepared with a view toward complying with the guidelines established by the American Institute of Certified Public Accountants with respect to prospective financial information, but, in the view of the officers of the Government or its agencies or instrumentalities responsible for the preparation of such information, were prepared on a reasonable basis, reflect the best currently available estimates and judgments, and present, to the best of such officers' knowledge and belief, the expected course of action and the expected future financial performance of the Government and/or its agencies and instrumentalities, as applicable. However, this information should not be relied upon as being necessarily indicative of future results, and readers of this presentation are cautioned not to place undue reliance on the prospective financial information. Future events and actual results may differ materially from any estimates, projections, or statements contained herein. Nothing in this document should be considered as an express or implied commitment to do or take, or to refrain from taking, any action by AAFAF, PRASA, the Government, or any government instrumentality in the Government or an admission of any fact or future event. Accordingly, the Parties do not express an opinion or any other form of assurance on the financial statements or any financial or other information or the internal controls of the Government and the information contained herein.

Any statements and assumptions contained in this document, whether forward-looking or historical, are not guarantees of future performance and involve certain risks, uncertainties, estimates and other assumptions made in this document. The information included in this presentation may contain certain "forward-looking" statements. These forward-looking statements may relate to the fiscal and economic condition, economic performance, plans and objectives of the Government of Puerto Rico and/or its agencies and instrumentalities. All statements contained herein that are not clearly historical in nature are forward-looking, and the words "anticipates," "believes," "continues," "expects," "estimates," "intends," "aims," "projects," and similar expressions, and future or conditional verbs such as "will," "would," "should," "could," "might," "can," "may," or similar expressions, are generally intended to identify forward-looking statements. These statements are not guarantees of future performance and involve certain risks, uncertainties, estimates, and assumptions by the Government and/or its agencies and instrumentalities that are difficult to predict. The economic and financial condition of the Government and its agencies and instrumentalities is affected by various financial, social, economic, environmental, and political factors. These factors can be very complex, may vary from one fiscal year to the next, and are frequently the result of actions taken or not taken, not only by the Government and/or its agencies and instrumentalities, but also by entities such as the government of the United States of America or other nations that are not under the control of the Government. Because of the uncertainty and unpredictability of these factors, their impact cannot, as a practical matter, be included in the assumptions underlying the Government's or its agencies and instrumentalities' projections.

This presentation does not constitute, nor does it form part of, an offer to sell or purchase, or the solicitation of an offer to sell or purchase, any securities or an offer or recommendation to enter into any transaction. This presentation has been prepared for informational purposes only. Nothing in this document shall be considered a solicitation, recommendation or advice to any person to participate, pursue or support a particular course of action or transaction, to purchase or sell any security, or to make any investment decision. By accepting this document, the recipient shall be deemed to have acknowledged and agreed to the terms of these limitations. This document may contain capitalized terms that are not defined herein, or may contain terms that are discussed in other documents or that are commonly understood. You should make no assumptions about the meaning of capitalized terms that are not defined, and you should consult with advisors of PRASA should clarification be required.





- The Authority at a Glance
- Operating Data
- Preliminary Financial results
- Capital Improvement Program
- Liquidity
- Debt and Debt Service Coverage



The Authority at a Glance¹

The Puerto Rico Aqueduct and Sewer Authority (the "Authority" or "PRASA") owns and operates the potable water supply and wastewater systems in Puerto and endeavors to provide high-quality water and wastewater services at an affordable cost

SERVING **1,267,311 CUSTOMERS** (96% WATER / 59% WASTEWATER)

IN A SERVICE AREA OF 3,535 SQUARE MILES

> WITH 4,578 EMPLOYEES



8 DAMS Owned by PRASA



112 FILTRATION PLANTS with 136 intakes



51 SEWER PLANTS



AROUND 3,800 AUXILIARY FACILITIES, INCLUDING: TANKS - 1,568 PUMP STATIONS - 1,966 WATER WELLS - 238



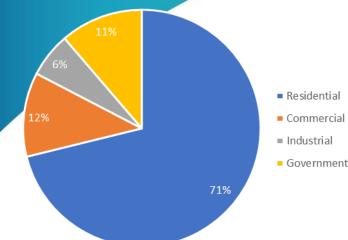
OVER 20,000 MILES OF PIPES Water & wastewater

¹Preliminary data as of March 31, 2023



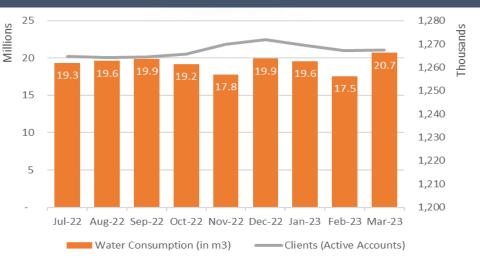
Operating Data As of March 31, 2023

Consumption by Customer Type



Government

Consumption and Clients



Residential Accounts Statistics



Billings and Collections



Preliminary Financial Results As of March 31, 2023

Results for the period				
were affected as a				
result of the impact				
of Hurricane Fiona.				

FY2023 Budget does not reflect an amendment approved by FOMB after March 31, 2023



	Mar 31, 2023 - YTD			
(\$000's)	Budget	Actual	Variance (\$)	
Authority Revenues				
1 Service Revenues - Regular	678 <i>,</i> 867	674,425	(4,443)	
2 Service Revenues - Government	141,816	151,291	9,475	
3 Miscellaneous & Insurance (BI)	1,875	1,858	(17)	
4 Total Auhtority Revenues	822,558	827,573	5,015	
5 Senior and Senior Sub Debt	(190,782)	(183,391)	7,391	
Operating Expenses				
6 Payroll & Related	(231,580)	(233,952)	(2,372)	
7 Electricity	(155 <i>,</i> 143)	(130,717)	24,426	
8 Maintenance & Repair	(43 <i>,</i> 457)	(42,760)	696	
9 Chemicals	(41,674)	(52,228)	(10,555)	
10 Other Expenses	(142,344)	(128,316)	14,028	
11 Total Net Operating Expenses	(614,197)	(587,973)	26,224	
12 FEMA / ARPA Funds	-	13,146	13,146	
13 Operating Reserve Fund	(11,137)	(11,137)	0	
14 Capital Improvement Fund	(9,732)	(9,732)	0	
15 Balance	(3,290)	48,485	51,776	

Source: SAP for operating expenses (accrual basis) and cash flow for other line items (cash basis).

Notes: Information presented based on the Master Agreement of Trust ("MAT") flow of funds. Budget for FY2023

presented as certified by the Oversight Board (prior to the April 2023 amendment) and actual numbers are presented as preliminary and subject to material change.

Capital Improvement Program ("CIP") As of March 31, 2023

Actual CIP costs are lower than projected as most projects are in planning or design stages. Additionally, the process for approval and fund disbursement for Reconstruction & Recovery projects is under development and the COVID-19 pandemic continues to affect the coordination and procurement process as well as resources availability. Also, Hurricane Fiona resulted in changes to the projects schedules



(Amounts expressed in \$000's)

	Budget	Actual	ariance (\$)
Reconstruction & Recovery	\$ 205,673	\$ 58,832	146,841
Renewal & Replacement	41,389	42,605	(1,216)
Mandatory Compliance	71,121	27,230	43,891
Non-Mandatory Compliance	38,423	26,868	11,554
Quality	29,041	7,812	21,229
Electric Generators and Meters	19,951	5,260	14,691
Fleet and IT	17,570	8,258	9,311
Emergency & Contingencies	750	-	750
Safety & Growth	9,395	3,647	5,748
Others & Accruals	21,310	24,390	(3,080)
Total CIP Incurred	\$ 454,620	\$ 204,901	\$ 249,719

Mar 31. 2023 - YTD

Source: CIP Budget as included in the FY2023 Budget certified by the Oversight Board and actual based on CIP incurred costs recorded in SAP, prior to overhead charges and other fiscal year end adjustments. Preliminary, subject to change.

Liquidity

	Group of Funds	March 31, 2023	
		(\$'000)	Do
	Debt Service Account	105,293	De
	Debt Service Reserve	93,508	
	Restricted for Debt Service	198,801	0
	Capital Improvement	10,202	
	Construction Fund	86,521	
Cash	Disaster Recovery (FEMA/Insurance)	120,081	
	FEMA (FAASt WCA)/ARPA Advances	235,761	
ances	Compliance Escrow Accounts	3,293	
	Restricted for CIP and Compliance	455,857	("(
	Operating Reserve	211,653	da
	Operating Reserve Fund	211,653	
	Current Expense and Petty Cash	269,696	
	Revenue Fund	16,907	
	Other Funds	286,603	ex
	Total	\$ 1,152,914	

Debt Service Reserve Fund is for the benefit of outstanding 2008A Bonds only

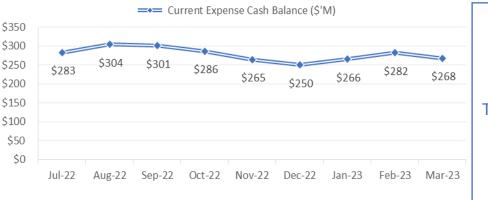
The Authority has an operating reserve fund ("ORF") with a balance of **90 days of operating expenses per MAT.** The ORF is available for operating expenses, if and as needed.

Current Expense Fund

GOVERNMENT OF

PUERTO RICO

Bal



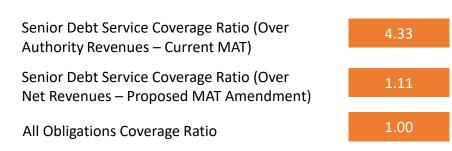
In addition to the ORF, the Current Expense Fund as of March 31, 2023 had around **120 days of cash on hand.** The balance reduction during the last quarter of calendar year 2022 is mostly the result of Hurricane Fiona impact

Debt and Debt Service Coverage

Outstanding Senior Debt

(in \$000s)	31	1-Mar-23
<u>Senior Bonds</u>		
2008 Series A Bonds (CAB)		46,195
2020 Series A Bonds		1,305,545
2020 Series B Bonds		17,095
2021 Series A Bonds		85,270
2021 Series B Bonds		827,510
2021 Series C Bonds		155,090
2022 Series A Bonds		527,685
		2,964,390
Other Senior Indebtedness		
2019 State Revolving Fund Loans		560,677
New State Revolving Fund Loans		41,479 *
2019 Rural Development Loans		395,414
		997,570
Total Senior Debt	\$	3,961,960

* Since August 2020, the Authority has closed on \$237.4 million in new SRF loans. The balance shown reflects amounts drawn down under the new SRF loans as of March 31, 2023.





Debt Service Coverage (FY2023 Budget)

For questions or additional information please contact:

Omar Rivera Rolón – Finance Director omar.rivera@acueductospr.com



