

FY2021 Quarterly Financial Report

For the six-month period ending on **December 31, 2020**



Puerto Rico Aqueduct and Sewer Authority government of puerto rico

Published on:

February 19, 2021

acueductospr.com

Disclaimer



The Puerto Rico Fiscal Agency and Financial Advisory Authority ("AAFAF"), the Puerto Rico Aqueduct and Sewer Authority ("PRASA" or the "Authority"), the Government of Puerto Rico (the "Government"), and each of their respective officers, directors, employees, agents, attorneys, advisors, members, partners or affiliates (collectively, with AAFAF, PRASA and the Government instrumentalities the "Parties") make no representation or warranty, express or implied, to any third party with respect to the information contained herein and all Parties expressly disclaim any such representations or warranties. The Parties do not owe or accept any duty or responsibility to any reader or recipient of this presentation, whether in contract or tort, and shall not be liable for or in respect of any loss, damage (including without limitation consequential damages or lost profits) or expense of whatsoever nature of such third party that may be caused by, or alleged to be caused by, the use of this presentation or that is otherwise consequent upon the gaining of access to this document by such third party.

This document does not constitute an audit conducted in accordance with generally accepted auditing standards, an examination of internal controls or other attestation or review services in accordance with standards established by the American Institute of Certified Public Accountants or any other organization. The projections set forth in this presentation were not prepared with a view toward complying with the guidelines established by the American Institute of Certified Public Accountants with respect to prospective financial information, but, in the view of the officers of the Government or its agencies or instrumentalities responsible for the preparation of such information, were prepared on a reasonable basis, reflect the best currently available estimates and judgments, and present, to the best of such officers' knowledge and belief, the expected course of action and the expected future financial performance of the Government and/or its agencies and instrumentalities, as applicable. However, this information should not be relied upon as being necessarily indicative of future results, and readers of this presentation are cautioned not to place undue reliance on the prospective financial information. Future events and actual results may differ materially from any estimates, projections, or statements contained herein. Nothing in this document should be considered as an express or implied commitment to do or take, or to refrain from taking, any action by AAFAF, PRASA, the Government, or any government instrumentality in the Government or an admission of any fact or future event. Accordingly, the Parties do not express an opinion or any other form of assurance on the financial statements or any financial or other information or the internal controls of the Government and the information contained herein.

Any statements and assumptions contained in this document, whether forward-looking or historical, are not guarantees of future performance and involve certain risks, uncertainties, estimates and other assumptions made in this document. The information included in this presentation may contain certain "forward-looking" statements. These forward-looking statements may relate to the fiscal and economic condition, economic performance, plans and objectives of the Government of Puerto Rico and/or its agencies and instrumentalities. All statements contained herein that are not clearly historical in nature are forward-looking, and the words "anticipates," "believes," "continues," "expects," "estimates," "intends," "aims," "projects," and similar expressions, and future or conditional verbs such as "will," "would," "should," "could," "might," "can," "may," or similar expressions, are generally intended to identify forward-looking statements. These statements are not guarantees of future performance and involve certain risks, uncertainties, estimates, and assumptions by the Government and/or its agencies and instrumentalities that are difficult to predict. The economic and financial condition of the Government and its agencies and instrumentalities is affected by various financial, social, economic, environmental, and political factors. These factors can be very complex, may vary from one fiscal year to the next, and are frequently the result of actions taken or not taken, not only by the Government and/or its agencies and instrumentalities, but also by entities such as the government of the United States of America or other nations that are not under the control of the Government. Because of the uncertainty and unpredictability of these factors, their impact cannot, as a practical matter, be included in the assumptions underlying the Government's or its agencies and instrumentalities' projections.

This presentation does not constitute, nor does it form part of, an offer to sell or purchase, or the solicitation of an offer to sell or purchase, any securities or an offer or recommendation to enter into any transaction. This presentation has been prepared for informational purposes only. Nothing in this document shall be considered a solicitation, recommendation or advice to any person to participate, pursue or support a particular course of action or transaction, to purchase or sell any security, or to make any investment decision. By accepting this document, the recipient shall be deemed to have acknowledged and agreed to the terms of these limitations. This document may contain capitalized terms that are not defined herein, or may contain terms that are discussed in other documents or that are commonly understood. You should make no assumptions about the meaning of capitalized terms that are not defined, and you should consult with advisors of PRASA should clarification be required.

Contents



- The Authority at a Glance
- Operating Data
- Financial Results
- Capital Improvement Program
- Liquidity
- Debt and Debt Service Coverage



The Authority at a Glance¹



The Authority was created by Act 49 of 1945 as a governmental instrumentality if the Commonwealth for the purpose of owing and operating the potable water supply and wastewater systems in Puerto Rico and is the sole provider of potable water and wastewater services

SERVING **1,239,823 CUSTOMERS** (96% WATER/59% WASTEWATER)

IN A SERVICE AREA OF 3,535 SQUARE MILES

> WITH 4,583 EMPLOYEES



8 DAMS



113 FILTER PLANTS



51 SEWER PLANTS



OVER 3,700 AUXILIARY FACILITIES: TANKS - 1,557 PUMP STATIONS – 1,981 WATER WELLS - 249



OVER 20,000 MILES OF PIPES

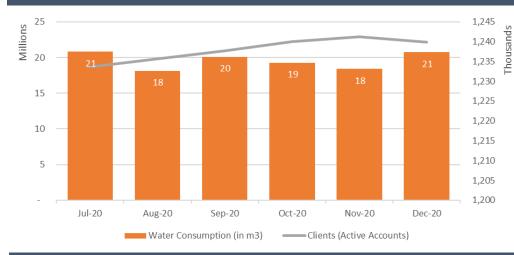
¹Preliminary data as of December 31, 2020



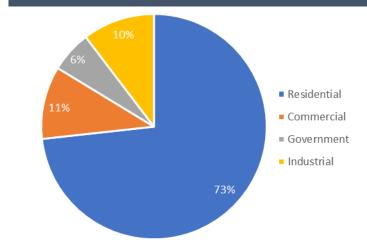
Operating Data As of December 31, 2020



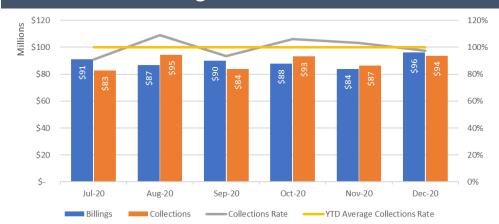
Consumption and Clients



Consumption by Customer Type



Billings and Collections



Residential Accounts Statistics

Average Consumption	13 m ³
Average Bill (Water Only)	\$25.53
Average Bill (Water and Wastewater)	\$45.83

Source: BW/SAP – Preliminary information subject to change

Financial Results For the six-month period ending on December 31, 2020



		December 31, 2020 - YTD			
	(\$000's)		Budget	Actual	Variance (\$)
	Authority Revenues				
1	Service Revenues - Regular	\$	418,625 \$	420,173	\$ 1,548
2	Service Revenues - Government		79,490	105,001	25,510
3	Miscellaneous & Insurance (BI)		1,000	1,447	447
4	Total Auhtority Revenues		499,115	526,621	27,506
5	Senior and Senior Sub Debt		(126,222)	(125 <i>,</i> 395)	828
	Operating Expenses				
6	Payroll & Related		(145,133)	(154,410)	(9,277)
7	Electricity		(64,365)	(61,216)	3,150
8	Maintenance & Repair		(28,089)	(21,749)	6,341
9	Chemicals		(19,736)	(22 <i>,</i> 559)	(2,823)
10	Other Expenses		(89,126)	(81,511)	7,614
11	Total Net Operating Expenses		(346,450)	(341,445)	5,005
12	FEMA / Insurance Reimb.		21,500	6 <i>,</i> 898	(14,602)
13	Operating Reserve Fund		(16,767)	(16 <i>,</i> 838)	(70)
14	Capital Improvement Fund		(45,472)	(45 <i>,</i> 472)	(0)
15	Commonwealth Payment Fund		(12,978)	(10,815)	2,163
16	Balance	\$	(27,275) \$	(6,446)	\$ 20,829

Source: SAP for operating expenses (accrual basis) and cash flow for other line items (cash basis). Presented based on the Master Agreement of Trust ("MAT") flow of funds. Preliminary information subject to change

Capital Improvement Program ("CIP") For the six-month period ending on December 31, 2020



(Amounts expressed in \$000's)		December 31, 2020 - YTD			
		Budget	Actual	Variance (\$)	
Emergency / Permanent Works	\$	62,682	\$ 10,565	\$ 52,117	
Renewal & Replacement		48,793	18,576	30,216	
Mandatory Compliance		22,004	2,056	19,948	
Non Mandatory Compliance		14,595	177	14,418	
Optimization & Emergencies		7,500	-	7,500	
Fleet & IT		7,226	3,608	3,618	
Quality		7,225	817	6,407	
Meter Replacement		500	121	379	
Safety & Other		3,875	294	3,581	
Total CIP Incurred	\$	174,398	\$ 36,215	\$ 138,183	

Actual CIP costs are lower than projected because (i) the obligation of funds from FEMA for Permanent Work did not occur until January 2021 and (ii) other projects not funded by FEMA experienced delays from the lockdown forced by the COVID-19 Pandemic. It should be noted that obligation of funds from FEMA does not constitute an authorization for construction and each project will have to be submitted to FEMA for eligibility determination and formulation. **PRASA is in the process of reviewing its CIP to incorporate the impact of both: the recent FEMA award and the updates in execution timeline.**

Source: CIP Budget as included in the FY2021 Budget certified by the Oversight Board and actual based on CIP incurred costs recorded in SAP. Preliminary information, subject to change



Liquidity



Cash Balances

Group of Funds	Balance as of December 31, 2020 (in \$'000)		Trust
			Accounts
Debt Service Account	98,531		Ø
Debt Service Reserve Fund	98,573		
Restricted for Debt Service		197,104	
Capital Improvement Fund	140,622		
Disaster Recovery (FEMA/Insurance)	84,976		
Construction Fund	74,017		Ø
Compliance Escrow Accounts	1,370		
Restricted for CIP and Compliance		300,984	
Operating Reserve Fund	168,466		
Operating Reserve Fund		168,466	
Current Expense Fund and Others	164,123		
Revenue Fund	6,488		
Other Operational Funds		170,611	
Total		\$ 837,165	

The Debt Service Reserve Fund is for the 2008A Bonds only

The Authority has an operating reserve fund, which as required by the MAT, is expected to reach **90 days of operating expenses** by the end of FY2021





¹Reduction of \$20.5 million for one-time payment of an Authority obligation with the GDB Debt Recovery Authority for its settlement in full

Debt and Debt Service Coverage



(in \$000s)	Balance as of December 31, 2020
<u>Senior Bonds</u>	
2008 Series A Bonds (CAB)	87,215
2012 Series A Bonds	1,695,055
2012 Series B Bonds	153,585
2020 Series A Bonds	1,351,300
2020 Series B Bonds	18,775
	3,305,930
Other Senior Indebtedness	
2019 State Revolving Fund Loans	585,677
2020 State Revolving Fund Loans	10,970
2019 Rural Development Loans	400,469
	997,116
Total Senior Debt	\$ 4,303,046

Debt Service Coverage (FY2021 Budget)

Outstanding

Senior Debt

Senior Debt Service Coverage Ratio (Over Authority
Revenues – Current MAT)4.24Senior Debt Service Coverage Ratio (Over Net
Revenues – Proposed MAT Amendment)1.59All Obligations Coverage Ratio1.00



For additional clarification or questions please contact: Omar Rivera Rolón – Finance Director omar.rivera@acueductospr.com