Requirement 1 (A)



Puerto Rico Department of Treasury

Treasury Single Account ("TSA") FY 2022 Cash Flow For the month of April FY22

CONFIDENTIAL 1

Disclaimer

- The Puerto Rico Fiscal Agency and Financial Advisory Authority ("AAFAF"), the Government of Puerto Rico (the "Government"), and each of their respective officers, directors, employees, agents, attorneys, advisors, members, partners or affiliates (collectively, with AAFAF and the Government the "Parties") make no representation or warranty, express or implied, to any third party with respect to the information contained herein and all Parties expressly disclaim any such representations or warranties.
- The Parties do not owe or accept any duty or responsibility to any reader or recipient of this presentation, whether in contract or tort, and shall not be liable for or in respect of any loss, damage (including without limitation consequential damages or lost profits) or expense of whatsoever nature of such third party that may be caused by, or alleged to be caused by, the use of this presentation or that is otherwise consequent upon the gaining of access to this document by such third party.
- This document does not constitute an audit conducted in accordance with generally accepted auditing standards, an examination of internal controls or other attestation or review services in accordance with standards established by the American Institute of Certified Public Accountants or any other organization. Nor does this document constitute an audit of compliance with any other federal law, rule, or regulation. Accordingly, the Parties do not express an opinion or any other form of assurance on the financial statements or any financial or other information or the internal controls of the Government and the information contained herein.
- Any statements and assumptions contained in this document, whether forward-looking or historical, are not guarantees of future performance and involve certain risks, uncertainties, estimates and other assumptions made in this document. The economic and financial condition of the Government and its instrumentalities is affected by various financial, social, economic, environmental and political factors. These factors can be very complex, may vary from one fiscal year to the next and are frequently the result of actions taken or not taken, not only by the Government and its agencies and instrumentalities, but also by entities such as the government of the United States. Because of the uncertainty and unpredictability of these factors, their impact cannot be included in the assumptions contained in this document. Future events and actual results may differ materially from any estimates, projections, or statements contained herein. Nothing in this document should be considered as an express or implied commitment to do or take, or to refrain from taking, any action by AAFAF, the Government, or any government instrumentality in the Government or an admission of any fact or future event. Nothing in this document shall be considered a solicitation, recommendation or advice to any person to participate, pursue or support a particular course of action or transaction, to purchase or sell any security, or to make any investment decision.
- By receiving this document, the recipient shall be deemed to have acknowledged and agreed to the terms of these limitations.
- This document may contain capitalized terms that are not defined herein, or may contain terms that are discussed in other documents or that are commonly understood. You should make no assumptions about the meaning of capitalized terms that are not defined, and you should consult with advisors of AAFAF should clarification be required.

CONFIDENTIAL 2

Glossary

Term	Definition
ACAA	- Automobile Accident Compensation Administration, or Administración de Compensaciones por Accidentes de Automoviles, is a component unit of the Commonwealth of Puerto Rico.
Act 154	- Act 154 means Act No. 154-2010, which, inter alia, imposes a temporary excise tax on the acquisition by multinationals of certain property manufactured or produced in whole or in part in Puerto
	Rico and on the acquisition of certain manufacturing services carried out in Puerto Rico. The Act 154 temporary excise tax expires on December 31, 2027.
AFI / PRIFA	- Infrastructure Financing Authority.
ASC	- `
ASES	Puerto Rico Health Insurance Administration, a public corporation and component unit of the Commonwealth of Puerto Rico.
CINE	- Puerto Rico Cinema Fund, a recipient of certain assigned sales and use tax revenues.
COFINA	- Puerto Rico Sales Tax Financing Corporation.
Deferred General Fund Receipt	- Revenues pertaining to Fiscal Year 2020, such as individual and corporate income taxes, that are collected in Fiscal Year 2021 due to various executive orders and tax extensions in response to the COVID-19 pandemic.
DTPR	- Department of the Treasury of Puerto Rico.
DTPR Collection System	- This is the software system that DTPR uses for collections.
FAM	- Municipal Fund Administration, a recipient of certain assigned sales and use tax revenues.
General Fund Collections	- All gross tax collections received and deposited into the TSA from all Hacienda Collection Posts, through the Hacienda Colecturia Virtual (online), and/or SURI, as well as certain pass-through collections and others.
General Fund	- General Fund (Operating Fund) means the Commonwealth principal operating fund; disbursements from such fund are generally approved through the Commonwealth's annual budgeting process.
Gross Payroll	- Gross Payroll is equal to the sum of: (i) Net Payroll from the DTPR RHUM system; (ii) Other Payroll and (iii) Cash outlays for wage garnishments by Agency.
нта	- Puerto Rico Highways and Transportation Authority, a public corporation and a component unit of the Commonwealth of Puerto Rico.
Liquidity Plan (LP)	- The Liquidity Plan is the translation of the Certified Fiscal Plan ("CFP") and Certified Budget ("Budget") into a cash flow projection. The TSA Liquidity Plan encompasses all cash flow activity within the
	TSA. Certain cash flow activity is contemplated in the CFP and Budget, but occurs outside the TSA. Cash flow bridges from the TSA to the CFP and Budget have been included to facilitate comparison.
Liquidity Plan Reforecast (RF	- The TSA Liquidity Plan Reforecast accounts for the re-certified FY22 budget and fiscal plan which account for upward revised revenue projections, Plan related disbursements, and other budgetary
or "Reforecast")	changes.
NAP	- NAP, or the Nutrition Assistance Program, also known as PAN, or Programa de Asistencia Nutricional is a federal assistance nutritional program provided by the United States Department of Agriculture (USDA) solely to Puerto Rico.
Other Payroll	- Other Payroll expenses relate to employee withholdings, social security, insurance, and other deductions.
Other State Collections	- Inflows related to various Health Department programs, the State Insurance Fund, the Commissioner of Financial Institutions, interest earned on TSA bank accounts and others.
PayGo	- PayGo - Puerto Rico pension system that is funded through a pay-as-you-go system. Retirement benefits expenses of government employers are paid by the central government and reimbursed by the employers, with such funds received by the TSA.
Plan of Adjustment ("Plan")	- Plan to adjust the liabilities for the Commonwealth of Puerto Rico, the Puerto Rico Public Building Authority, and Employee Retirement System of the Government of Puerto Rico confirmed on 1/18/22 by the US District Court for the District of Puerto Rico under PROMESA.
PRASA	- Puerto Rico Aqueduct and Sewer Authority, a public corporation and a component unit of the Commonwealth of Puerto Rico.
PREPA	- Puerto Rico Electric Power Authority, a public corporation and a component unit of the Commonwealth of Puerto Rico.
PRITA	- Puerto Rico Integrated Transport Authority, a public corporation and component unit of the Commonwealth of Puerto Rico.
PSTBA	- The PSTBA is an amount established under Act 91-2006, as amended, and the Sales Tax Revenue Bond Resolution, as amended and restated on June 10, 2009 (the "Bond Resolution"), that currently must be received by COFINA from 5.5% of the SUT before the Commonwealth can receive any of the other 5.5% SUT.
Public Corporation	- Public corporations are governmental authorities with autonomous structure separate from the central government administration and with independent treasury functions.
RHUM System	- This is the software system that DTPR uses for payroll.
SIFC	- State Insurance Fund Corporation, a public corporation and a component unit of the Commonwealth of Puerto Rico.
Special Revenue Receipts	- Collections made by central government agencies at collection posts for services rendered by the agencies as well as fees, licenses, permits, fines and others.
SURI	- Sistema Unificada de Rentas Internas is the new digital tool of the Department of the Treasury that will allow integration and streamlining of the administration of taxes and revenues and eliminate the complexity of the current systems for the benefit of the Treasury and the taxpayers.
Sweep Account Transfers	- Transfers of Fiscal Year 2020 collections in the SURI sweep account to the TSA during Fiscal Year 2021. The closing balance of the sweep account on June 30, 2020, was \$1,024 million.
TSA	- Treasury Single Account, the Commonwealth's main operational bank account (concentration account) in which a majority of receipts from Governmental funds are deposited and from which most expenses are disbursed. TSA receipts include tax collections, charges for services, intergovernmental collections, the proceeds of short and long-term debt issuances and amounts held in custody by the Secretary of the Treasury for the benefit of the Commonwealth's fiduciary funds. Only a portion of the revenues received by the TSA is included in the annual General Fund budget presented to the Puerto Rico Legislative Assembly for approval. Other revenues are separately assigned by law to certain agencies or public corporations but still flow through the TSA.

3

Introduction

- Enclosed is the monthly Treasury Single Account ("TSA") cash flow report and supporting schedules with monthly YTD FY2022 actual results compared to the FY2022 Liquidity Plan Reforecast ("RF").
- TSA is the Commonwealth's main operational bank account (concentration account) in which a majority of receipts from Governmental funds are deposited and from which most expenses are disbursed.
- Receipts in the TSA include tax collections (including revenues assigned to certain public corporations and pledged for the payment of their debt service), charges for services, intergovernmental collections (such as reimbursements from Federal assistance grants), the proceeds of short and long-term debt issuances held in custody by the Secretary of Treasury for the benefit of the Government fiduciary funds, and other receipts. Only a portion of the revenues received by the TSA is included in the annual General Fund budget presented to the Puerto Rico Legislative Assembly for approval. Other revenues are separately assigned by law to certain agencies or public corporations but still flow through the TSA.
- Disbursements from the TSA include payroll and related costs, vendor and operational disbursements (including those reimbursed by Federal assistance grants and funded from Special Revenue Funds), welfare expenditures, capital outlays, debt service payments, required budgetary formulas and appropriation payments, pass-through payments of pledged revenues to certain public corporations, tax refunds, payments of current pension benefits and other disbursements.
- Federal funds related to disaster relief for hurricanes Irma and Maria are deposited in a separate bank account overseen by the Government Authorized Representative ("GAR"). Funds may be transferred to the TSA either: (i) after admissible disbursements (per approved Project Worksheets) have been made or (ii) once supporting documentation for an accrual or related expense are provided to and approved by FEMA. Therefore, FEMA funding may also be received in advance of actual cash disbursement, as payments to vendors may occur subsequent to when the corresponding services are rendered / expenses are recorded.
- Federal funds related to the Coronavirus Aid, Relief, and Economic Security ("CARES") Act have been deposited into bank accounts overseen by Hacienda, but separate from the TSA.
- Sistema Unificada de Rentas Internas ("SURI") is the new digital platform designed to integrate and streamline the administration of taxes and revenues. Collections are initially deposited into a SURI sweep account outside of the TSA. Collections must be verified and reconciled before they can be swept into the TSA. The reconciliation process is still being refined, and as a result, there have been significant delays in transferring collections from the sweep account to the TSA. The SURI sweep account balance is reported on page 5 of this report.
- Data limitations and commentary:

 The government has focused on cash transaction information for which access to reliable, timely, and detailed data is readily available. The government continues to work with DTPR and other parties to access additional reliable data that would help to provide additional detail in the future.

CONFIDENTIAL 4

Executive Summary - TSA Cash Flow Actual Results (figures in Millions)

\$6,309 \$566 \$423 (\$5,362) \$653

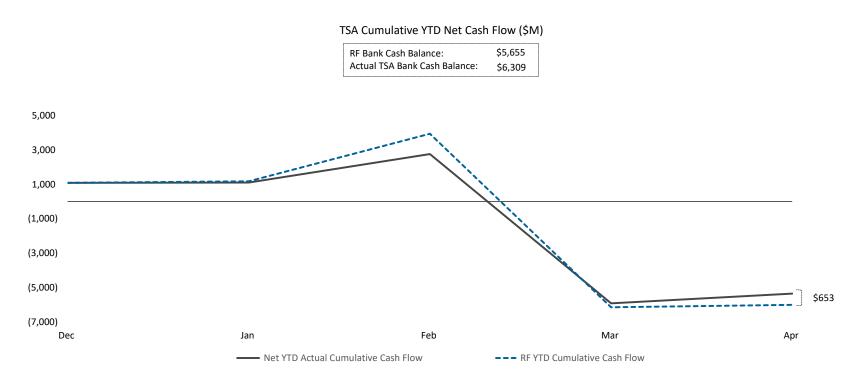
Bank Cash April Monthly YTD Net YTD Net Cash

Position Cash Flow Variance Cash Flow Flow Variance

Bridge from Liquidity Plan projected cash balance and actual ending cash balance as of April 30, 2022

Cash Flow line item	Variance Bridge (\$M)	Comments
Liquidity Plan RF Projected Cash Balance 4/30/22:	\$ 5,655	1. State collections are ahead of plan. General fund collections drive \$501M of the
1 State Collections	688	positive variance. The remaining \$187M of outperformance pertains to SRF receipts, which are largely pledged to specific uses and expected to be cash flow neutral over
2 Other Programs	450	the long term. 2. The Liquidity Plan and TSA Reforecast projected funds for other programs,
3 GF Operating Disbursements	229	including \$400M for Broadband Infrastructure funding and \$50M for the 21st Century Technical Business Education fund, would be disbursed from the TSA at the
4 Custody Account Transfers	131	end of April 2022. These transfers have not yet occurred, though the funds remain
5 ASES GF Clawback	102	available and are expected to be used in the future. 3. GF Operating disbursements are \$229M lower than projected YTD. A portion of
6 Tax Credits & Refunds	(993)	the unspent balance from the FY22 GF budget at year-end may be carried over and used early next fiscal year.
All Other	46	4. The RF projected various custody account and other transfers from the TSA
Actual TSA Cash Balance	\$ 6,309	through the date of this report, several of which have not been made, including new parametric insurance, UHC Increase per union agreement, a portion of funds for
Memo: Summary of Cash Balances		PREPA Mobility Plan payroll, and others. Variances in these categories may reverse
TSA Operational Cash	\$ 4,194	by year-end. 5. On April 27, 2022, ASES transferred \$102M of received GF funds back to the TSA.
TSA Reserves	2,115	These funds were clawed back in accordance with the amended FY22 ASES budget,
		which has been reduced as a result of increased federal Medicaid funding.
Note on Reforecasted Liquidity Plan		6. Negative YTD variance is driven by: (i) temporary timing variances that will unwind
Note the TSA LP has been reforecast to account for t	•	by year-end; and (ii) federally-funded work credits not contemplated in the initial
FY22 budget and fiscal plan, which includes upward projections, Plan-related disbursements, and other budgets.		FY2022 Certified Budget. Disbursements related to these credits will be reimbursed with federal dollars and are expected to be net cash flow neutral over time.

YTD TSA Cash Flow Summary - Actual vs LP



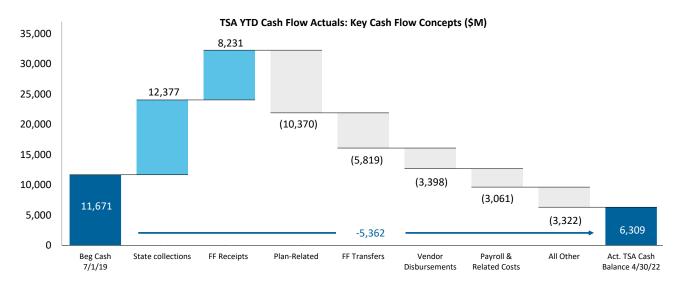
YTD Actuals vs. Liquidity Plan

YTD net cash flow is -\$5,362M and cash flow variance to the Reforecast is \$653M, with various offsetting variances within.

YTD Cash Flow Summary - TSA Cash Flow Actual Results

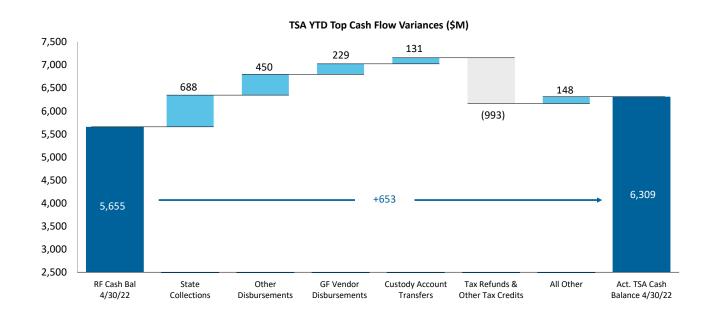
Net Cash Flow - YTD Actuals

1.) The primary cash driver of FY22 is strong state collections. This is partially offset by \$10.4B of Plan-related disbursements. Federal Fund inflows of \$8,231M represent 35% of YTD inflows, but are largely offset by Federal Fund disbursements, with YTD net surplus of \$150M (Refer to page 13 for additional detail).



Net Cash Flow YTD Variance - LP vs. Actual

 Continuing strong collections drive YTD cash flow variance. This is offset by greater than projected tax refunds and credits, as well as negative timing variances related to Plan disbursements. A significant portion of incremental tax refunds and credits relates to federal programs and will be reimbursed to the TSA.



Puerto Rico Department of Treasury | AAFAF TSA Cash Flow Actual Results as of April 30, 2022

(figures in Millions)	FY22 Actual April	FY22 RF April	Variance April	FY22 Actual YTD	FY22 RF YTD	Variance YTD vs RF	FY22 LP YTD	FY21 Actual YTD (a)
State Collections General fund collections (b)	\$1,710	\$1,702	\$7	\$11,223	\$10,722	\$501	\$8,193	\$9,766
2 Other fund revenues & Pass-throughs (c)	26	\$1,702 4	22	191	119	73	113	218
3 Special Revenue receipts	56	36	20	414	322	92	262	363
All Other state collections (d)	64	43	21	548	526	22	462	529
Sweep Account Transfers Subtotal - State collections (e)	\$1,856	\$1,786	<u> </u>	<u> </u>	<u> </u>	\$688	\$9,031	1,024 \$11,900
Federal Fund Receipts	+=,	7-7:	7	+,-	7-2,000	,,,,,	+-/	¥ == ,= = =
Medicaid	33	256	(222)	2,100	2,499	(399)	769	2,289
Nutrition Assistance Program	280	267	13	3,134	3,060	74	2,716	2,407
All Other Federal Programs	177	339	(161)	2,045	2,411	(366)	2,368	1,405
Other Subtotal - Federal Fund receipts	34 \$525	17 \$879	17 (\$354)	951 \$8,231	711 \$8,681	(\$450)	157 \$6,011	1,185 \$7,286
Balance Sheet Related								
2 Paygo charge 3 Other	52 —	51	1 _	433	445	(11)	316	459
Subtotal - Other Inflows	\$52	\$51	\$1	\$433	\$445	(\$11)	\$316	\$459
Plan of Adjustment Related						()		
Intragovernmental Transfers (f)	_	-	-	2,176	2,536	(360)	_	-
6 Other 7 Subtotal - Plan Inflows				243 \$2,419	\$2,536	(\$117)		
3 Total Inflows	\$2,433	\$2,716	(\$283)	\$23,460	\$23,351	\$109	\$15,357	\$19,645
Payroll and Related Costs (g)	()	()		(· - ·	(· - ·	(-)		4
General fund (j) Federal fund	(230)	(229)	(1) 88	(2,217)	(2,210)	(7) 342	(2,020)	(2,210)
Federal fund Other State fund	(52) (11)	(140) (9)	(1)	(696) (147)	(1,038) (130)	(17)	(834) (108)	(387) (135)
2 Subtotal - Payroll and Related Costs	(\$293)	(\$379)	\$86	(\$3,061)	(\$3,378)	\$318	(\$2,963)	(\$2,732)
Operating Disbursements (h)	(4.4.)	(4.00)		(4.040)	(4.440)		(4.004)	(4.44
General fund (j) Federal fund	(111) (159)	(180) (190)	69 31	(1,213) (1,566)	(1,442) (1,780)	229 214	(1,304) (1,534)	(1,445) (1,663)
Other State fund	(85)	(63)	(21)	(618)	(576)	(43)	(519)	(545)
Subtotal - Vendor Disbursements	(\$355)	(\$434)	\$78	(\$3,398)	(\$3,798)	\$400	(\$3,357)	(\$3,653)
State-funded Budgetary Transfers General Fund (j)	(35)	(144)	108	(1,801)	(1,884)	84	(2,225)	(1,701)
Other State Fund	(14)	(6)	(8)	(1,801)	(1,884)	(51)	(102)	(202)
Subtotal - Appropriations - All Funds	(\$50)	(\$150)	\$100	(\$1,960)	(\$1,993)	\$32	(\$2,327)	(\$1,903)
Federal Fund Transfers	(22)	(256)	222	(2.007)	(2.407)	400	(700)	(2.200)
Medicaid Nutrition Assistance Program	(33) (271)	(256) (269)	223 (2)	(2,097) (3,111)	(2,497) (3,057)	400 (55)	(769) (2,716)	(2,289 (2,364
2 All other federal fund transfers	(128)	(203)	(128)	(610)	(3,037)	(252)	(90)	(1,020)
Subtotal - Federal Fund Transfers	(\$432)	(\$525)	\$93	(\$5,819)	(\$5,912)	\$93	(\$3,575)	(\$5,673)
Other Disbursements - All Funds	(240)	(242)	2	(2.427)	(2.454)	47	(4.026)	(2.125)
Retirement Contributions Tax Refunds & other tax credits (i) (j)	(210) (420)	(213) (241)	3 (179)	(2,137) (1,639)	(2,154) (646)	17 (993)	(1,936) (401)	(2,125 (521
5 Title III Costs	(13)	(19)	6	(185)	(178)	(7)	(147)	(131)
7 State Cost Share	-	-	_	-	-	-	-	(40)
Milestone Transfers	_	-	-	-	-	-	(21)	(2)
Custody Account Transfers	(2)	(20)	18	(79)	(210)	131	(230)	(53)
Other items paid from FY22 Surplus Cash Reserve	_	_	-	(173)	(695)	522	_	_
All Other	(0)	(450)	450	(0)	(450)	450	(50)	(76
Subtotal - Other Disbursements - All Funds	(\$644)	(\$943)	\$299	(\$4,214)	(\$4,333)	\$119	(\$2,784)	(\$2,947
Plan of Adjustment Related	(02)	_	(02)	(10.270)	(0.266)	(1 OOE)	_	
4 Disbursements to Paying Agent 5 Direct Disbursements	(92) –	(142)	(92) 142	(10,370) –	(9,366) (587)	(1,005) 587	_	_
Subtotal - Plan Disbursements	(\$92)	(\$142)	\$50	(\$10,370)	(\$9,952)	(\$418)	_	-
7 Total Outflows	(\$1,867)	(\$2,573)	\$706	(\$28,822)	(\$29,366)	\$545	(\$15,006)	(\$16,907)
Net Operating Cash Flow	\$566	\$143	\$423	(\$5,362)	(\$6,015)	\$653	\$351	\$2,738
Bank Cash Position, Beginning	5,742	5,512	230	11,671	11,671		11,671	7,701
Bank Cash Position, Ending	\$6,309	\$5,655	\$653	\$6,309	\$5,655	\$653	\$12,021	\$10,439
Memo: Summary of Accounts	\$4,194							
Operational Reserves (k)	2,115							

 $\underline{\textit{Note:}} \ \textit{Refer to page 10 for footnote reference descriptions}.$

9

Puerto Rico Department of Treasury | AAFAF

FY22 TSA Cash Flow Actual Results - Footnotes

Footnotes:

- (a) Represents FY2021 actual results through April 30, 2021.
- (b) Represents gross tax collections received and deposited from all Hacienda Collection Posts, through the Hacienda Colecturia Virtual (online) and/or SURI. Additionally, as of the date of this report, this line item includes unreconciled collections due to DTPR transition to collecting various gross tax receipts through the new SURI system. The transition from the Hacienda Colecturia collections system to SURI is ongoing and as such, revenue concept detail for the general tax SURI collections is not available at this time for the portion of collections received by the new general tax SURI account. This resulted in timing-related unreconciled gross collections which will be retroactively allocated to each revenue concept as appropriate once this information becomes available.
- (c) These revenues are collected by DTPR and immediately appropriated.
- (d) Inflows related to the State Insurance Fund, the Department of Labor and Human Resources, the Commissioner of Financial Institutions, interest earned on TSA bank accounts and others. As of the date this report the TSA has received \$7M in interest income in FY22 from earnings on the TSA cash balance.
- (e) As of April 30, 2022, there are \$421M in collections in the SURI sweep account pending reconciliation and transfer to the TSA.
- (f) Transfer of Government cash balances previously held outside of the TSA into a segregated TSA Plan account. These funds are being accumulated pursuant to the Plan for disbursement on, or after, the Plan effective date.
- (g) Represents total gross payroll. Gross payroll includes net payroll disbursed to government employees, cash transfers to the Police Department for payroll costs, and other payroll related costs (employee withholdings, social security, insurance, and other deductions).
- (h) Includes payments to third-party vendors as well as intergovernmental payments to agencies with separate Treasuries.
- (i) Includes Federally Funded Employee Retention Credits.
- (j) These line items include transfers out of the TSA related to the COVID-19 Emergency Measures Support Package. Total TSA outflows related to the COVID-19 Emergency Measures Support Package are approximately \$534M as of March 31, 2022. Of this amount, \$459M was disbursed in FY2020, \$75M in FY2021, and \$562k in FY2022.
- (k) Funds held in segregated accounts and unavailable for ordinary-course Commonwealth operations. These funds include the "rainy day" reserve, funds for Plan-related payments, and the revolving Disaster Relief Fund ("DRF").

General Fund Collections Summary

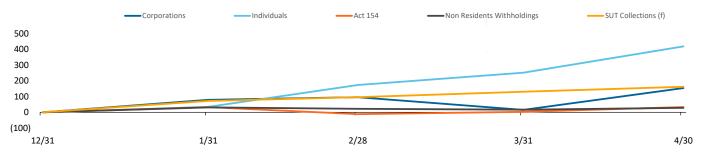
Key Takeaways / Notes

General Fund Collections Year to Date: Actual vs. Forecast (\$M)

Accumulated collections into TSA sweep accounts are generally transferred to the TSA with a 7-10 day lag. The process experienced delays throughout April, though regular transfers have resumed. As of the date of this report, there were \$0M in collections in the SURI sweep account pending transfer to the TSA. The revenue schedule to the right includes \$247M of collections in the SURI sweep account pending final reconciliation and transfer to the TSA. This collections schedule will be updated as information becomes available.

	Actual (a) YTD 4/30	RF YTD 4/30	Var \$ YTD 4/30	Var % YTD 4/30	LP YTD 4/30
General Fund Collections					
Corporations	\$2,037	\$1,915	\$122	6%	\$1,786
Current Year Collections	2,023	1,869	154	8%	1,695
Current Year CIT for FEDE (Act 73-2008) (b	14	46	(32)	-70%	44
FY20 Deferrals/Extensions	-	-	-	NA	48
Individuals	3,020	2,602	419	16%	2,510
Current Year Collections	3,020	2,602	419	16%	2,422
FY20 Deferrals/Extensions	-	-	-	NA	89
Partnerships	379	326	53	16%	78
Act 154	1,274	1,240	33	3%	1,282
Non Residents Withholdings	424	396	28	7%	296
Current Year Collections	410	382	29	7%	287
Current Year NRW for FEDE (Act 73-2008)	14	15	(1)	-4%	10
Motor Vehicles	542	520	22	4%	435
Rum Tax (c)	252	234	18	8%	178
Alcoholic Beverages	234	232	1	1%	215
Cigarettes (d)	134	144	(10)	-7%	112
HTA	378	438	(61)	-14%	449
Gasoline Taxes	114	120	(7)	-6%	115
Gas Oil and Diesel Taxes	8	14	(6)	-45%	14
Vehicle License Fees (\$15 portion)	21	25	(5)	-19%	26
Vehicle License Fees (\$25 portion)	49	83	(33)	-40%	86
Petroleum Tax	189	170	19	11%	179
Other	(2)	26	(28)	-110%	30
CRUDITA	116	136	(21)	-15%	161
Other General Fund	548	567	(19)	-3%	511
Total (e)	\$9,336	\$8,750	\$586	7%	\$8,015
SUT Collections (f)	2,134	1,972	162	8%	1,829
Current Year Collections	2,134	1,972	162	8%	1,765
FY20 Deferrals/Extensions	-	-	-	NA	64
Total General Fund Collections	\$ 11,470	\$ 10,722	\$ 748	7%	\$ 9,844
Less Recognized Revenue in Sweep Account	(247)	-	(247)	NA	-
Total TSA Cash General Fund Collections	\$ 11,223	\$ 10,722	\$ 501	5%	\$ 9,844

YTD General Fund Receipts Cumulative Variance Liquidity Plan vs. Actual Cumulative Variance by Category (\$M)



Footnotes:

- (a) General Fund gross cash receipts by concept are approximated using net General Fund revenues adjusted for recurring monthly gross-ups and other adjustments.
- (b) Relates to income tax reserves that are subsequently passed through to PRIDCO.
- (c) Positive variance of +\$31M relates to timing of cash transfers to the TSA.
- (d) Includes some cigarette tax collections that are subsequently passed through to HTA, PRMBA and other.
- (e) This amount includes FY20 Income Tax from Partnerships.
- (f) SUT collections excludes PSTBA, FAM & CINE, and only includes the amounts deposited into the TSA for General Fund use.

Other State Fund Collections Summary

Key Takeaways / Notes

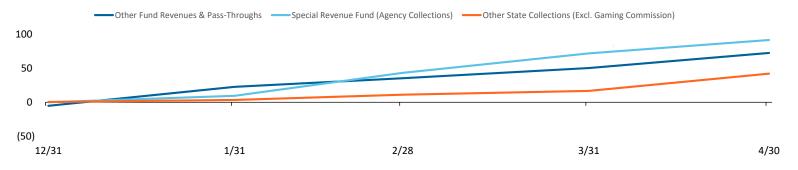
1.) Other state fund collections are ahead of the Liquidity

Plan Reforecast. Most variance is mostly assumed to be temporary due to timing, as special revenues and other collections may be received with irregular cadence.

Other State Fund Collections Year to Date: Actual vs. Forecast (\$M)

	Actual (a) YTD 4/30	RF YTD 4/30	Var \$ YTD 4/30	Var % YTD 4/30
Other State Fund Collections				
Other Fund Revenues & Pass-Throughs	\$191	\$119	\$73	61%
Electronic Lottery	52	41	11	26%
Cigarettes (PRITA)	-	-	-	NA
ASC Pass Through	17	14	2	16%
ACCA Pass Through	71	68	3	5%
Other	51	(5)	56	-1163%
Special Revenue Fund (Agency Collections)	414	322	92	28%
Department of Education	1	22	(20)	-94%
Department of Health	52	42	10	23%
Department of State	14	10	5	49%
All Other	347	249	98	39%
Other State Collections	548	526	22	4%
Bayamón University Hospital	2	4	(2)	-46%
Adults University Hospital (UDH)	36	41	(5)	-12%
Pediatric University Hospital	14	14	(1)	-5%
Commissioner of the Financial Institution	78	73	5	7%
Department of Housing	19	19	0	1%
Gaming Commission	173	192	(20)	-10%
All Other	226	182	44	24%
Total	\$1,154	\$967	\$187	19%

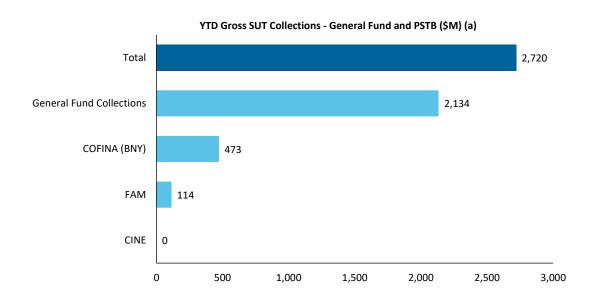
YTD Other State Fund Receipts Cumulative Variance Liquidity Plan vs. Actual Cumulative Variance by Category (\$M)



Sales and Use Tax Collections Summary

Key Takeaways / Notes

1.) The proceeds from the Puerto Rico 10.5% SUT rate are allocated as follows: Of the 10.5%, 5.5% is deposited into a COFINA BNY Mellon account until the PSTBA cap is reached, and 4.5% is deposited into the General Fund. The remaining 0.5% is remitted to FAM. The PSTBA cap for FY22 is \$473 million.



Footnotes

- (a) This schedule reflects gross cash activity and is subject to revision based on periodic reconciliations and accounting adjustments.
- (b) As of April 30, 2022 there is \$36M in SUT collected pending verification and allocation. The verification process includes matching receipts with the appropriate returns and reconciling government account information. Once this process is complete, SUT funds are distributed in accordance with the COFINA Plan of Adjustment based on the ownership of funds and otherwise based on the limits on distributions established therein.

Federal Funds Net Cash Flow Summary

Key Takeaways / Notes

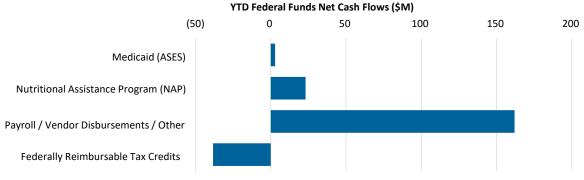
1.) Receipts for the Nutritional Assistance Program (NAP) and Medicaid (ASES Pass-through) are received in advance of the subsequent pass through disbursements. Federal Funds received for Payroll and Vendor Payments are typically reimbursed following disbursement. Currently, there may be temporary surplus / (deficit) due timing differences relating to prior year carryover. Puerto Rico received \$2.24 billion from the Coronavirus Relief Fund (CRF) established under the CARES Act and \$2.5 billion of federal Coronavirus State & Local Fiscal Recovery funds (CSFRF). These funds are held in a separate account outside of TSA. Some of the measures funded by the accounts are initially paid out through TSA, and later reimbursed from the respective external account. On December 15, 2021, the TSA returned \$70M related to federal Economic Incentive Payments to an external bank account. This represents a permanent variance to the Liquidity Plan.

Monthly FF Net Surplus (Deficit)
Medicaid (ASES)
Nutritional Assistance Program (NAP)
Payroll / OpEx / Other Federal Programs, incl. COVID
Federally Reimbursable Tax Credits
Total (a)

YTD Cumulative FF Net Surplus (Deficit)
Medicaid (ASES)
Nutritional Assistance Program (NAP)
Payroll / OpEx / Other Federal Programs, incl. COVID
Federally Reimbursable Tax Credits
Total (a)

				ľ	let Cash	RF	Net Cash		
FF	Inflows	FF	Outflows		Flow		Flow	١	/ariance
\$	33	\$	(33)	\$	1	\$	-	\$	1
	280		(271)		9		(2)		11
	211		(340)		(128)		26		(154)
	-		-		-		-		-
\$	525	\$	(643)	\$	(119)	\$	24	\$	(143)
			•		•		•		•

				N	let Cash	RF	Net Cash		
FF I	nflows	FF	Outflows		Flow		Flow	١	/ariance
\$	2,100	\$	(2,097)	\$	3	\$	2	\$	1
	3,134		(3,111)		23		4		19
	3,035		(2,873)		162		(80)		242
	(38)		-		(38)		25		(64)
\$	8,231	\$	(8,081)	\$	150	\$	(49)	\$	198



Footnotes

(a) Please note that federal fund classification as represented here is based on the fund classification at the point of transaction. Agencies regularly review cash transactions and make accounting adjustments that result in fund reclassifications.

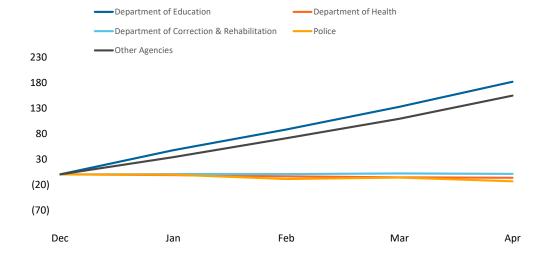
Payroll / Vendor Disbursements Summary

Key Takeaways / Notes : Gross Payroll

1.) Positive YTD payroll variance is primarily driven by lower than projected federal fund disbursments for Department of Education payroll.

Gross Payroll (\$M) (a) (b)	YTD
Agency	Variance
Department of Education	182
Department of Health	(7)
Department of Correction & Rehabilitation	1
Police	(14)
All Other Agencies (c)	155
Total YTD Variance	\$ 318

Cumulative YTD Variance - Payroll by Agency (\$M) (a)

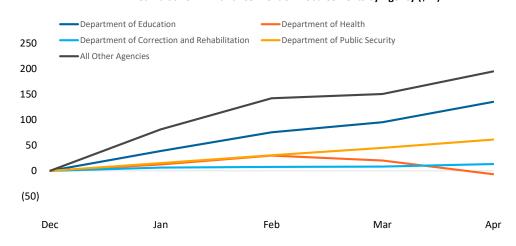


Key Takeaways / Notes: Vendor Disbursements

1.) Positive overall variance is due to lower than projected spending by the Department of Education, primarily of federal funds.

Vendor Disbursements (\$M) Agency	YTD Variance
Department of Education	 135
Department of Health	(7)
Department of Correction and Rehabilitation	13
Department of Public Security	61
All Other Agencies (c)	 197
Total YTD Variance	\$ 400

Cumulative YTD Variance -Vendor Disbursements by Agency (\$M)



Footnotes

- (a) Gross Payroll is equal to the sum of: (i) Net Payroll by Agency from the DTPR RHUM system; (ii) Other Payroll and (iii) Cash outlays for wage garnishments by Agency.
- (b) Central government Christmas Bonus was funded on 12/3/2021 and it is included in payroll for the week ended 12/3. Funds for the Police bonus were transferred on 11/23.
- (c) Includes the positive variance from budgeted amounts not disbursed in H1. These amounts were not reallocated to specific agencies in the TSA Reforecast for H2.

State Funded Budgetary Transfers Summary

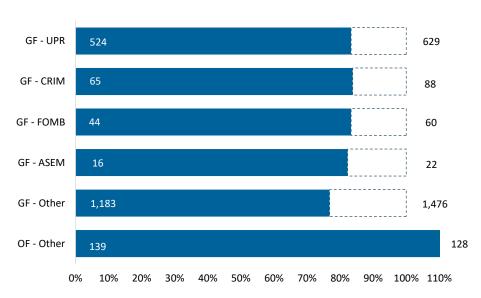
Key Takeaways / Notes

1.) General Fund appropriations are generally executed throughout the year on a consistent basis in the first week of a given month. The amount transferred each month is usually the sum of the receiving entity's budgeted amount for FY22 divided into twelve, subject to a 2.5% holdback through the first nine months of the fiscal year, to be disbursed during the fourth quarter following reconciliation of General Fund revenues to Fiscal Plan projections and subsequent approval and authorization for release by the Oversight Board and the Director of OMB. Other General Fund transfers and Other Fund transfers require the recognition of certain revenues within DTPR accounting records prior to sending funds to a receiving entity. In December, the ASES GF budget was reduced by \$786M after additional Federal Funds became available for healthcare costs. Note the \$786M have been reapportioned to an unallocated GF capex budgetary account under the custody of OMB. On March 15, 2022, newly enacted federal legislation increased the amount of federal funding available to the Commonwealth for Medicaid, and the FY22 GF ASES budget was further reduced, driving \$102M of permanent positive variance within the "Other" GF category.

Remaining Appropriation Budget (\$M)

		Full Year	
Entity Name	Actual YTD	Expectation	Remaining
GF - UPR	\$ 524	\$ 629	\$ 105
GF - CRIM	74	88	14
GF - FOMB	50	60	10
GF - ASEM	18	22	4
GF - Other	1,135	1,476	341
OF - Other	160	128	(32)
Total	\$ 1,960	\$ 2,402	\$ 441

YTD FY2022 Budgeted Appropriations Executed (\$M)



YTD Appropriation Variance (\$M)

Actual YTD		RF YTD		Variance
\$ 524	\$	524	\$	0
74		74		(0)
50		50		(0)
18		18		0
1,135		1,219		84
 160		108		(51)
\$ 1,960	\$	1,993	\$	32
\$	\$ 524 74 50 18 1,135 160	\$ 524 \$ 74 50 18 1,135 160	\$ 524 \$ 524 74 74 50 50 18 18 1,135 1,219 160 108	Actual YTD RF YTD \$ 524 \$ 524 \$ 74 74 50 50 18 18 1,135 1,219 160 108

Tax Refunds / PayGo and Pensions Summary

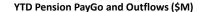
Key Takeaways / Notes : Tax Refunds

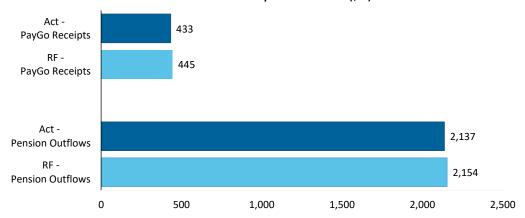
1.) Tax refunds includes EITC distributions, refunds to individuals and seniors as well other tax credits. Tax Refunds are \$993M ahead of projection YTD. Negative YTD variance is driven by: (i) temporary timing variances that will unwind by year-end; and (ii) federally-funded work credits not contemplated in the initial FY2022 Certified Budget. Disbursements related to these credits will be reimbursed with federal dollars and are expected to be net cash flow neutral over time.

Key Takeaways / Notes: Pension PayGo

 YTD PayGo Receipts are mainly in line with forecast. Further details on the status of PayGo can be found in the monthly PayGo Report on AAFAF's website.







Plan of Adjustment TSA Transfers Summary

Key Takeaways / Notes: Intragovernmental Transfers

1.) In order to make distributions pursuant to the Commonwealth Plan of Adjustment and to achieve certain conditions precedent for Plan effectiveness, the Commonwealth is aggregating cash from certain agencies outside of the TSA consistent with the Oversight Board cash restriction analysis. Below reflects the funds that have been transferred into the TSA to date for this purpose.

Plan-Related Intragovernmental Transfers (\$M)

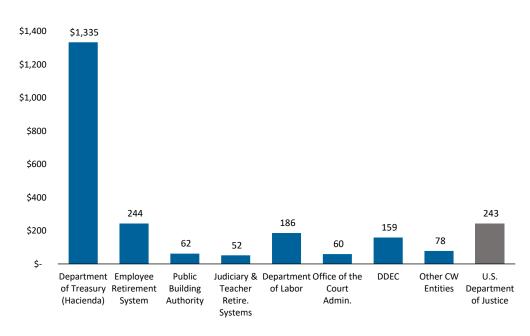
Transferring Entity Name	 ual YTD
Department of Treasury (Hacienda)	\$ 1,335
Employee Retirement System	244
Public Building Authority	62
Judiciary & Teacher Retire. Systems	52
Department of Labor	186
Office of the Court Admin.	60
DDEC	159
Other CW Entities	78
U.S. Department of Justice	 243
Total	\$ 2,419

Key Takeaways / Notes: Plan Disbursements

 A total of \$10.4B has been transferred out of the TSA for Planrelated payments.

Plan-Related TSA Disbursements (\$M)	Ac	tual YTD
Debt Service	\$	8,351
Court Judgements & Indemnifications		2,019
Others		
Total	\$	10,370

Plan-Related Introgovernmental Transfers (\$M)



Plan-Related Disbursements (\$M)



Source: DTPR 17

Schedule A: Central Government - Live Web Portal AP by Payee Type (a) (b) All Agencies

(figures in \$000s) Continues and Continued...

ID	Agency Name		3rd Party Payables	Intergovernmental Payables	Total
071	Department of Health	\$	182,230	\$ 70,158	\$ 252,388
081	Department of Education		100,328	7,487	107,815
025	Hacienda (entidad interna - fines de contabilidad)		46,184	17,646	63,830
123	Families and Children Administration		40,301	-	40,301
271	Office of Information Technology and Communications		34,572	0	34,572
045	Department of Public Security		31,002	3	31,004
050	Department of Natural and Environmental Resources		21,402	7,088	28,490
049	Department of Transportation and Public Works		26,702	103	26,805
122	Department of the Family		25,158	42	25,200
329	Socio-Economic Development Office		11,535	6,694	18,228
038	Department of Justice		16,220	7	16,227
137	Department of Correction and Rehabilitation		15,327	-	15,327
079	Automobile Accident Compensation Administration		-	15,153	15,153
127	Administration for Socioeconomic Development of the Family		15,053	-	15,053
078	Department of Housing		14,343	-	14,343
043	Puerto Rico National Guard		11,939	5	11,944
067	Department of Labor and Human Resources		10,876	28	10,904
095	Mental Health and Addiction Services Administration		9,931	118	10,050
031	General Services Administration		9,844	1	9,845
087	Department of Sports and Recreation		6,732	76	6,809
126	Vocational Rehabilitation Administration		6,726	=	6,726
014	Environmental Quality Board		5,448	328	5,776
024	Department of the Treasury		5,704	17	5,721
124	Child Support Administration		5,280	14	5,294
311	Gaming Comission		5,179	17	5,196
021	Emergency Management and Disaster Administration Agency		4,476	-	4,476
120	Veterans Advocate Office		3,969	-	3,969
241	Administration for Integral Development of Childhood		3,540	-	3,540
220	Correctional Health		3,536	-	3,536
010	General Court of Justice		3,313	0	3,313
055	Department of Agriculture		2,546	2	2,547
015	Office of the Governor		2,183	63	2,246
028	Commonwealth Election Commission		2,096	-	2,096
022	Office of the Commissioner of Insurance		2,023	=	2,023
133	Natural Resources Administration		1,877	-	1,877
023	Department of State		1,504	-	1,504
290	State Energy Office of Public Policy		1,275	-	1,275
016	Office of Management and Budget		1,149	2	1,151

Schedule A: Central Government - Live Web Portal AP by Payee Type (a) (b) All Agencies

(figures in \$000s)
Continues and Continued...

ID	Agency Name	3rd Party Payables	Intergovernmental Payables	Total
152	Elderly and Retired People Advocate Office	1,141	0	1,141
040	Puerto Rico Police	1,062	-	1,062
105	Industrial Commission	994	2	995
189	Institute of Forensic Sciences	934	3	937
208	Contributions to Municipalities	-	933	933
075	Office of the Financial Institutions Commissioner	928	-	928
298	Public Service Regulatory Board	886	-	886
273	Permit Management Office	714	-	714
096	Women's Advocate Office	622	-	622
272	Office of the Inspector General of the Government of Puerto	469	95	564
035	Industrial Tax Exemption Office	562	-	562
266	Office of Public Security Affairs	553	-	553
026	Special Appropriations for the Central Government Retireme	543	-	543
018	Planning Board	457	-	457
155	State Historic Preservation Office	424	4	428
242	PPD Central Committee	427	-	427
141	Telecommunication's Regulatory Board	427	-	427
065	Public Services Commission	303	-	303
089	Horse Racing Industry and Sport Administration	233	-	233
296	Com Audit Int Cred Publico	150	-	150
244	PIP Central Committee	148	-	148
243	PNP Central Committee	121	-	121
226	Joint Special Counsel on Legislative Donations	119	-	119
069	Department of Consumer Affairs	106	-	106
153	Advocacy for Persons with Disabilities of the Commonwealth	92	-	92
060	Citizen's Advocate Office (Ombudsman)	72	0	72
	Other	439	0	439
	Total	704,426	\$ 126,091 \$	830,517

Footnotes:

- (a) Data presented above represents the Central Government live AP Web Portal repository of third party and intergovernmental invoices by agency, implemented in FY2019. The full transition to managing central government payables through the web portal is complete, however government agencies and vendors continue to analyze the information contained in this report to ensure its accuracy. Ongoing efforts with the largest agencies and their vendors to implement the appropriate processes and controls needed to realize improvements in reporting and efficiency continue as of the date of this report.
- (b) On a go-forward basis, vendors submit invoices for approval through the live AP Web Portal where they are logged electronically, matched with the appropriate purchase order or other relevant documentation, and approved / vouchered at the agency level through the online interface.

Schedule B: Central Government - Live Web Portal AP Aging (a) (b) All Agencies

(figures in \$000s) Continues and Continued...

171 Department of Health \$ 18,169 \$ 39,661 \$ 17,396 \$ 177,163 \$ 252,388	ID	Agency Name	(0 - 30		31 - 60		61 - 90	•	Over 90 days	Total
Second S	071	Department of Health	\$	18,169	\$	39,661	\$	17,396	\$	177,163	\$ 252,388
123 Families and Children Administration 3,116 1,014 1,461 34,709 40,301 271 Office of Information Technology and Communications 406 940 496 32,730 34,572 405 Department of Public Security 1,471 539 5,856 23,139 31,004 500 Department of The Natural and Environmental Resources 5,468 1,220 1,669 20,133 28,490 049 Department of Transportation and Public Works 2,151 2,596 662 21,397 26,805 220 Department of Interest of Heramily 763 1,026 874 22,537 25,200 329 Socio-Economic Development Office 96 86 8,524 9,523 18,222 338 Department of Correction and Rehabilitation 1,7675 7,478 - - - 15,153 127 Automobile Accident Compensation Administration 7,675 7,478 - - - 15,153 128 Department of Housing 763	081	Department of Education		25,586		29,338		15,095		37,795	107,815
271 Office of Information Technology and Communications 406 940 496 32,730 34,572 045 Department of Public Security 1,471 539 5,856 22,133 31,004 05 Department of Natural and Environmental Resources 5,688 1,220 1,669 20,133 28,490 122 Department of Transportation and Public Works 2,151 2,596 662 21,397 26,805 122 Department of Justice 36 8,624 9,523 18,228 335 Department of Justice 3,738 600 342 11,547 16,227 137 Department of Justice 3,738 600 342 11,547 16,227 137 Department of Justice 3,738 600 342 11,547 16,227 137 Department of Justice 3,738 600 342 11,561 16,227 137 Department of Housing 763 351 802 11,429 10,086 15,033 128	025	Hacienda (entidad interna - fines de contabilidad)		33,549		341		826		29,113	63,830
Obs Department of Public Security 1,471 539 5,856 23,139 31,004 050 Department of Transportation and Environmental Resources 5,468 1,220 1,669 20,133 22,849 040 Department of Transportation and Public Works 2,151 2,596 662 21,337 25,800 329 Socio-Economic Development Office 96 86 8,524 9,523 18,228 339 Department of Justice 3,738 600 342 11,547 16,227 137 Department of Correction and Rehabilitation 7,675 7,478 - - 1,513 079 Automobile Accident Compensation Administration 7,675 7,478 - - 1,513 079 Automobile Accident Compensation Administration 7,675 7,478 - - 1,513 070 Automobile Accident Compensation Administration 7,675 7,478 - - 1,513 070 Bepartment of Justice 4,444 512 276 10,712 <td>123</td> <td>Families and Children Administration</td> <td></td> <td>3,116</td> <td></td> <td>1,014</td> <td></td> <td>1,461</td> <td></td> <td>34,709</td> <td>40,301</td>	123	Families and Children Administration		3,116		1,014		1,461		34,709	40,301
OSD Department of Natural and Environmental Resources 5,468 1,220 1,669 20,133 28,490 049 Department of the Family 763 1,026 672 21,397 26,805 329 Socio-Economic Development Office 96 86 8,524 9,523 18,228 038 Department of Justice 3,738 600 342 11,547 16,227 137 Department of Correction and Rehabilitation 1,720 3,771 986 8,851 15,237 147 Administration for Socioeconomic Development of the Familinistration of Socioeconomic Development of Each of Socioeconomic Development of Each of Socioeconomic Development of Calculation Socioeconomic Development of Each of Socioeconomic Development of Calculation Socioeconomic Deve	271	Office of Information Technology and Communications		406		940		496		32,730	34,572
049 Department of Transportation and Public Works 2,151 2,596 662 21,397 26,805 122 Department of the Family 763 1,026 874 22,537 25,200 329 Socio-Economic Development Office 96 86 8,524 9,523 18,228 38 Department of Lystice 3,738 600 342 11,547 16,227 137 Department of Correction and Rehabilitation 1,720 3,771 986 8,851 15,337 179 Automobile Accident Compensation Administration 7,675 7,478 - - 15,153 172 Administration for Socioeconomic Development of the Familing Lydromotoric Development of the Familing Lydromotoric Development of Habritation Administration 1,561 1,167 1,429 10,896 15,053 078 Department of Housing 763 351 802 12,427 14,343 043 Puerto Rico National Guard 444 512 276 10,712 11,943 043 Department of Human Resources 1,375	045	Department of Public Security		1,471		539		5,856		23,139	31,004
122 Department of the Family 763 1,026 874 22,537 25,200 329 Socio-Economic Development Office 96 86 8,524 9,523 18,228 380 Department of Justice 3,738 600 342 11,547 16,227 137 Department of Correction and Rehabilitation 1,700 3,771 986 8,851 15,327 079 Automobile Accident Compensation Administration 7,675 7,478 - - 15,153 078 Department of Housing 763 351 802 12,427 14,343 043 Puerto Rico National Guard 444 512 276 10,712 11,494 067 Department of Labor and Human Resources 1,375 1,043 1,040 7,446 10,904 059 Mental Health and Addiction Services Administration 1,357 2,729 1,112 4,842 10,050 031 General Services Administration 319 683 3,843 5,000 9,845 <	050	Department of Natural and Environmental Resources		5,468		1,220		1,669		20,133	28,490
329 Socio-Economic Development Office 96 86 8,524 9,523 18,228 038 Department of Justice 3,738 600 342 11,547 16,227 137 Department of Correction and Rehabilitation 1,720 3,771 986 8,851 15,327 079 Automobile Accident Compensation Administration 7,675 7,478 - - 15,153 127 Administration for Socioeconomic Development of the Famili 1,561 1,167 1,429 10,896 15,053 078 Department of Housing 763 351 802 12,427 14,343 043 Puerto Rico National Guard 444 512 276 10,712 11,944 043 Puerto Rico National Guard 444 512 276 10,712 11,944 049 Puerto Rico National Guard 444 512 276 10,712 11,944 050 Mental Health and Addiction Services Administration 1,352 1,029 1,122 4,842 10,050	049	Department of Transportation and Public Works		2,151		2,596		662		21,397	26,805
038 Department of Justice 3,738 600 342 11,547 16,227 137 Department of Correction and Rehabilitation 1,720 3,771 986 8,851 15,327 079 Automobile Accident Compensation Administration 7,675 7,478 - - 15,153 127 Administration for Socioeconomic Development of the Famili 1,561 1,167 1,429 10,896 15,053 078 Department of Housing 763 351 802 12,427 14,343 043 Puerto Rico National Guard 444 512 276 10,712 11,944 067 Department of Labor and Human Resources 1,357 2,729 1,122 4,842 10,050 059 Mental Health and Addiction Services Administration 319 683 3,843 5,000 9,845 087 Department of Sports and Recreation 122 109 27 6,551 6,809 087 Department of Sports and Recreation 122 109 27 6,551	122	Department of the Family		763		1,026		874		22,537	25,200
137 Department of Correction and Rehabilitation 1,720 3,771 986 8,851 15,327 079 Automobile Accident Compensation Administration 7,675 7,478 - - 15,153 127 Administration for Socioeconomic Development of the Familh 1,561 1,167 1,429 10,896 15,053 078 Department of Housing 763 351 802 12,427 14,343 043 Puerto Rico National Guard 444 512 276 10,712 11,944 067 Department of Labor and Human Resources 1,375 1,043 1,040 7,446 10,904 959 Mental Health and Addiction Services Administration 319 683 3,843 5,000 9,845 087 Department of Sports and Recreation 122 109 27 6,551 6,809 126 Vocational Rehabilitation Administration 591 1,119 203 4,813 6,726 14 Emirorimental Quality Board 387 529 155 4,704	329	Socio-Economic Development Office		96		86		8,524		9,523	18,228
079 Automobile Accident Compensation Administration 7,675 7,478 - - 15,153 127 Administration for Socioeconomic Development of the Familian Lise 1,167 1,429 10,896 15,053 078 Department of Housing 763 351 802 12,427 14,343 049 Puerto Rico National Guard 444 512 276 10,712 11,944 067 Department of Labor and Human Resources 1,375 1,043 1,040 7,446 10,904 095 Mental Health and Addiction Services Administration 1,357 2,729 1,122 4,842 10,050 031 General Services Administration 319 683 3,843 5,000 9,845 047 Department of Sports and Recreation 122 109 27 6,551 6,809 126 Vocational Rehabilitation Administration 591 1,119 203 4,813 6,726 144 Environmental Quality Board 387 529 155 4,704 5,776 <td>038</td> <td>Department of Justice</td> <td></td> <td>3,738</td> <td></td> <td>600</td> <td></td> <td>342</td> <td></td> <td>11,547</td> <td>16,227</td>	038	Department of Justice		3,738		600		342		11,547	16,227
127 Administration for Socioeconomic Development of the Familing 1,561 1,167 1,429 10,896 15,053 078 Department of Housing 763 351 802 12,427 14,343 043 Puerto Rico National Guard 444 512 276 10,712 11,944 067 Department of Labor and Human Resources 1,375 1,043 1,040 7,446 10,904 095 Mental Health and Addiction Services Administration 1,357 2,729 1,122 4,842 10,050 031 General Services Administration 319 683 3,843 5,000 9,845 087 Department of Sports and Recreation 122 109 27 6,551 6,809 126 Vocational Rehabilitation Administration 391 1,119 203 4,813 6,720 041 Environmental Quality Board 387 529 155 4,704 5,776 042 Department of the Treasury 2,019 1,436 1,938 328 5,721<	137	Department of Correction and Rehabilitation		1,720		3,771		986		8,851	15,327
078 Department of Housing 763 351 802 12,427 14,343 043 Puerto Rico National Guard 444 512 276 10,712 11,944 067 Department of Labor and Human Resources 1,375 1,043 1,040 7,46 10,904 095 Mental Health and Addiction Services Administration 1,357 2,729 1,122 4,842 10,050 031 General Services Administration 319 683 3,843 5,000 9,845 087 Department of Sports and Recreation 122 109 27 6,551 6,809 126 Vocational Rehabilitation Administration 591 1,119 203 4,813 6,726 126 Environmental Quality Board 387 529 155 4,704 5,776 042 Department of the Treasury 2,019 1,436 1,938 328 5,721 127 Child Support Administration 588 802 399 3,505 5,294 311 </td <td>079</td> <td>Automobile Accident Compensation Administration</td> <td></td> <td>7,675</td> <td></td> <td>7,478</td> <td></td> <td>-</td> <td></td> <td>-</td> <td>15,153</td>	079	Automobile Accident Compensation Administration		7,675		7,478		-		-	15,153
043 Puerto Rico National Guard 444 512 276 10,712 11,944 067 Department of Labor and Human Resources 1,375 1,043 1,040 7,446 10,904 095 Mental Health and Addiction Services Administration 1,357 2,729 1,122 4,842 10,050 031 General Services Administration 319 683 3,843 5,000 9,845 087 Department of Sports and Recreation 122 109 27 6,551 6,809 126 Vocational Rehabilitation Administration 591 1,119 203 4,813 6,726 014 Environmental Quality Board 387 529 155 4,704 5,776 024 Department of the Treasury 2,019 1,436 1,938 328 5,721 127 Child Support Administration 5,88 802 399 3,505 5,294 311 Gaming Comission 2,027 1,629 577 964 5,196 021	127	Administration for Socioeconomic Development of the Family		1,561		1,167		1,429		10,896	15,053
067 Department of Labor and Human Resources 1,375 1,043 1,040 7,446 10,904 095 Mental Health and Addiction Services Administration 1,357 2,729 1,122 4,842 10,050 031 General Services Administration 319 683 3,843 5,000 9,845 087 Department of Sports and Recreation 122 109 27 6,551 6,809 126 Vocational Rehabilitation Administration 591 1,119 203 4,813 6,726 014 Environmental Quality Board 387 529 155 4,704 5,776 024 Department of the Treasury 2,019 1,436 1,938 328 5,721 124 Child Support Administration 588 802 399 3505 5,294 311 Gaming Comission 2,027 1,629 577 964 5,196 021 Emergency Management and Disaster Administration Agency - - - 4,476 4,476	078	Department of Housing		763		351		802		12,427	14,343
095 Mental Health and Addiction Services Administration 1,357 2,729 1,122 4,842 10,050 031 General Services Administration 319 683 3,843 5,000 9,845 087 Department of Sports and Recreation 122 109 27 6,551 6,809 126 Vocational Rehabilitation Administration 591 1,119 203 4,813 6,720 126 Environmental Quality Board 387 529 155 4,704 5,776 024 Department of the Treasury 2,019 1,436 1,938 328 5,721 124 Child Support Administration 588 802 399 3,505 5,294 311 Gaming Comission 2,027 1,629 577 964 5,196 021 Emergency Management and Disaster Administration Agency - - - - - 4,476 4,476 120 Veterans Advocate Office 12 97 40 3,821 3,560 </td <td>043</td> <td>Puerto Rico National Guard</td> <td></td> <td>444</td> <td></td> <td>512</td> <td></td> <td>276</td> <td></td> <td>10,712</td> <td>11,944</td>	043	Puerto Rico National Guard		444		512		276		10,712	11,944
031 General Services Administration 319 683 3,843 5,000 9,845 087 Department of Sports and Recreation 122 109 27 6,551 6,809 126 Vocational Rehabilitation Administration 591 1,119 203 4,813 6,726 014 Environmental Quality Board 387 529 155 4,704 5,776 024 Department of the Treasury 2,019 1,436 1,938 328 5,721 124 Child Support Administration 588 802 399 3,505 5,294 311 Gaming Comission 2,027 1,629 577 964 5,196 021 Emergency Management and Disaster Administration Agency - - - 4,476 4,476 120 Veterans Advocate Office 12 97 40 3,821 3,969 241 Administration for Integral Development of Childhood 1,382 469 156 1,534 3,540 250	067	Department of Labor and Human Resources		1,375		1,043		1,040		7,446	10,904
087 Department of Sports and Recreation 122 109 27 6,551 6,809 126 Vocational Rehabilitation Administration 591 1,119 203 4,813 6,726 014 Environmental Quality Board 387 529 155 4,704 5,776 024 Department of the Treasury 2,019 1,436 1,938 328 5,721 124 Child Support Administration 588 802 399 3,505 5,294 311 Gaming Comission 2,027 1,629 577 964 5,196 021 Emergency Management and Disaster Administration Agency - - - 4,476 4,476 120 Veterans Advocate Office 12 97 40 3,821 3,969 241 Administration for Integral Development of Childhood 1,382 469 156 1,534 3,540 202 Correctional Health 0 11 0 3,524 3,536 015 Department of A	095	Mental Health and Addiction Services Administration		1,357		2,729		1,122		4,842	10,050
126 Vocational Rehabilitation Administration 591 1,119 203 4,813 6,726 014 Environmental Quality Board 387 529 155 4,704 5,776 024 Department of the Treasury 2,019 1,436 1,938 328 5,721 124 Child Support Administration 588 802 399 3,505 5,294 311 Gaming Comission 2,027 1,629 577 964 5,196 021 Emergency Management and Disaster Administration Agency - - - 4,476 4,476 120 Veterans Advocate Office 12 97 40 3,821 3,969 241 Administration for Integral Development of Childhood 1,382 469 156 1,534 3,540 202 Correctional Health 0 11 0 3,524 3,536 010 General Court of Justice 14 257 143 2,899 3,313 055 Department of Agriculture<	031	General Services Administration		319		683		3,843		5,000	9,845
014 Environmental Quality Board 387 529 155 4,704 5,776 024 Department of the Treasury 2,019 1,436 1,938 328 5,721 124 Child Support Administration 588 802 399 3,505 5,294 311 Gaming Comission 2,027 1,629 577 964 5,196 021 Emergency Management and Disaster Administration Agency - - - 4,476 4,476 120 Veterans Advocate Office 12 97 40 3,821 3,969 241 Administration for Integral Development of Childhood 1,382 469 156 1,534 3,540 240 Correctional Health 0 11 0 3,524 3,536 010 General Court of Justice 14 257 143 2,899 3,313 055 Department of Agriculture 42 466 147 1,893 2,547 015 Office of the Governor 132<	087	Department of Sports and Recreation		122		109		27		6,551	6,809
024 Department of the Treasury 2,019 1,436 1,938 328 5,721 124 Child Support Administration 588 802 399 3,505 5,294 311 Gaming Comission 2,027 1,629 577 964 5,196 021 Emergency Management and Disaster Administration Agency - - - 4,476 4,476 120 Veterans Advocate Office 12 97 40 3,821 3,969 241 Administration for Integral Development of Childhood 1,382 469 156 1,534 3,540 220 Correctional Health 0 11 0 3,524 3,536 010 General Court of Justice 14 257 143 2,899 3,313 055 Department of Agriculture 42 466 147 1,893 2,547 015 Office of the Governor 132 84 118 1,912 2,246 028 Commonwealth Election Commission	126	Vocational Rehabilitation Administration		591		1,119		203		4,813	6,726
124 Child Support Administration 588 802 399 3,505 5,294 311 Gaming Comission 2,027 1,629 577 964 5,196 021 Emergency Management and Disaster Administration Agency - - - - 4,476 4,476 120 Veterans Advocate Office 12 97 40 3,821 3,969 241 Administration for Integral Development of Childhood 1,382 469 156 1,534 3,540 220 Correctional Health 0 11 0 3,524 3,536 010 General Court of Justice 14 257 143 2,899 3,313 055 Department of Agriculture 42 466 147 1,893 2,547 015 Office of the Governor 132 84 118 1,912 2,246 028 Commonwealth Election Commission 219 103 48 1,726 2,096 022 Office of the Commissioner of	014	Environmental Quality Board		387		529		155		4,704	5,776
311 Gaming Comission 2,027 1,629 577 964 5,196 021 Emergency Management and Disaster Administration Agency - - - 4,476 4,476 120 Veterans Advocate Office 12 97 40 3,821 3,969 241 Administration for Integral Development of Childhood 1,382 469 156 1,534 3,540 220 Correctional Health 0 11 0 3,524 3,536 010 General Court of Justice 14 257 143 2,899 3,313 055 Department of Agriculture 42 466 147 1,893 2,547 015 Office of the Governor 132 84 118 1,912 2,246 028 Commonwealth Election Commission 219 103 48 1,726 2,096 022 Office of the Commissioner of Insurance 58 5 95 1,865 2,023 133 Natural Resources Administration	024	Department of the Treasury		2,019		1,436		1,938		328	5,721
021 Emergency Management and Disaster Administration Agency - - - 4,476 4,476 120 Veterans Advocate Office 12 97 40 3,821 3,969 241 Administration for Integral Development of Childhood 1,382 469 156 1,534 3,540 220 Correctional Health 0 11 0 3,524 3,536 010 General Court of Justice 14 257 143 2,899 3,313 055 Department of Agriculture 42 466 147 1,893 2,547 015 Office of the Governor 132 84 118 1,912 2,246 028 Commonwealth Election Commission 219 103 48 1,726 2,096 022 Office of the Commissioner of Insurance 58 5 95 1,865 2,023 133 Natural Resources Administration - - - - 1,877 1,877 023 Department of State 662 112 109 620 1,504 290 State Energy Office of Public Polic	124	Child Support Administration		588		802		399		3,505	5,294
120 Veterans Advocate Office 12 97 40 3,821 3,969 241 Administration for Integral Development of Childhood 1,382 469 156 1,534 3,540 220 Correctional Health 0 11 0 3,524 3,536 010 General Court of Justice 14 257 143 2,899 3,313 055 Department of Agriculture 42 466 147 1,893 2,547 015 Office of the Governor 132 84 118 1,912 2,246 028 Commonwealth Election Commission 219 103 48 1,726 2,096 022 Office of the Commissioner of Insurance 58 5 95 1,865 2,023 133 Natural Resources Administration - - - - 1,877 1,877 023 Department of State 662 112 109 620 1,504 290 State Energy Office of Public Policy 65 29 - 1,180 1,275 016 Office of Management and Budget 98<	311	Gaming Comission		2,027		1,629		577		964	5,196
241 Administration for Integral Development of Childhood 1,382 469 156 1,534 3,540 220 Correctional Health 0 11 0 3,524 3,536 010 General Court of Justice 14 257 143 2,899 3,313 055 Department of Agriculture 42 466 147 1,893 2,547 015 Office of the Governor 132 84 118 1,912 2,246 028 Commonwealth Election Commission 219 103 48 1,726 2,096 022 Office of the Commissioner of Insurance 58 5 95 1,865 2,023 133 Natural Resources Administration - - - - 1,877 1,877 023 Department of State 662 112 109 620 1,504 290 State Energy Office of Public Policy 65 29 - 1,180 1,275 016 Office of Management and Budget 98 20 127 905 1,151 152 Elderly and Retired People Advocate Office 165 300 152 524 1,141 <t< td=""><td>021</td><td>Emergency Management and Disaster Administration Agency</td><td></td><td>-</td><td></td><td>-</td><td></td><td>-</td><td></td><td>4,476</td><td>4,476</td></t<>	021	Emergency Management and Disaster Administration Agency		-		-		-		4,476	4,476
220 Correctional Health 0 11 0 3,524 3,536 010 General Court of Justice 14 257 143 2,899 3,313 055 Department of Agriculture 42 466 147 1,893 2,547 015 Office of the Governor 132 84 118 1,912 2,246 028 Commonwealth Election Commission 219 103 48 1,726 2,096 022 Office of the Commissioner of Insurance 58 5 95 1,865 2,023 133 Natural Resources Administration - - - - 1,877 1,877 023 Department of State 662 112 109 620 1,504 290 State Energy Office of Public Policy 65 29 - 1,180 1,275 016 Office of Management and Budget 98 20 127 905 1,151 152 Elderly and Retired People Advocate Office 165 300 152 524 1,141 040 Puerto	120	Veterans Advocate Office		12		97		40		3,821	3,969
010 General Court of Justice 14 257 143 2,899 3,313 055 Department of Agriculture 42 466 147 1,893 2,547 015 Office of the Governor 132 84 118 1,912 2,246 028 Commonwealth Election Commission 219 103 48 1,726 2,096 022 Office of the Commissioner of Insurance 58 5 95 1,865 2,023 133 Natural Resources Administration - - - 1,877 1,877 023 Department of State 662 112 109 620 1,504 290 State Energy Office of Public Policy 65 29 - 1,180 1,275 016 Office of Management and Budget 98 20 127 905 1,151 152 Elderly and Retired People Advocate Office 165 300 152 524 1,141 040 Puerto Rico Police - - - - - 1,062 1,062 105	241	Administration for Integral Development of Childhood		1,382		469		156		1,534	3,540
055 Department of Agriculture 42 466 147 1,893 2,547 015 Office of the Governor 132 84 118 1,912 2,246 028 Commonwealth Election Commission 219 103 48 1,726 2,096 022 Office of the Commissioner of Insurance 58 5 95 1,865 2,023 133 Natural Resources Administration - - - - 1,877 1,877 023 Department of State 662 112 109 620 1,504 290 State Energy Office of Public Policy 65 29 - 1,180 1,275 016 Office of Management and Budget 98 20 127 905 1,151 152 Elderly and Retired People Advocate Office 165 300 152 524 1,141 040 Puerto Rico Police - - - - 1,062 1,062 105 Industrial Commission	220	Correctional Health		0		11		0		3,524	3,536
015 Office of the Governor 132 84 118 1,912 2,246 028 Commonwealth Election Commission 219 103 48 1,726 2,096 022 Office of the Commissioner of Insurance 58 5 95 1,865 2,023 133 Natural Resources Administration - - - - 1,877 1,877 023 Department of State 662 112 109 620 1,504 290 State Energy Office of Public Policy 65 29 - 1,180 1,275 016 Office of Management and Budget 98 20 127 905 1,151 152 Elderly and Retired People Advocate Office 165 300 152 524 1,141 040 Puerto Rico Police - - - - - 1,062 1,062 105 Industrial Commission 170 32 29 764 995	010	General Court of Justice		14		257		143		2,899	3,313
028 Commonwealth Election Commission 219 103 48 1,726 2,096 022 Office of the Commissioner of Insurance 58 5 95 1,865 2,023 133 Natural Resources Administration - - - - 1,877 1,877 023 Department of State 662 112 109 620 1,504 290 State Energy Office of Public Policy 65 29 - 1,180 1,275 016 Office of Management and Budget 98 20 127 905 1,151 152 Elderly and Retired People Advocate Office 165 300 152 524 1,141 040 Puerto Rico Police - - - - - 1,062 1,062 105 Industrial Commission 170 32 29 764 995	055	Department of Agriculture		42		466		147		1,893	2,547
022 Office of the Commissioner of Insurance 58 5 95 1,865 2,023 133 Natural Resources Administration - - - - 1,877 1,877 023 Department of State 662 112 109 620 1,504 290 State Energy Office of Public Policy 65 29 - 1,180 1,275 016 Office of Management and Budget 98 20 127 905 1,151 152 Elderly and Retired People Advocate Office 165 300 152 524 1,141 040 Puerto Rico Police - - - - 1,062 1,062 105 Industrial Commission 170 32 29 764 995	015	Office of the Governor		132		84		118		1,912	2,246
133 Natural Resources Administration - - - - 1,877 023 Department of State 662 112 109 620 1,504 290 State Energy Office of Public Policy 65 29 - 1,180 1,275 016 Office of Management and Budget 98 20 127 905 1,151 152 Elderly and Retired People Advocate Office 165 300 152 524 1,141 040 Puerto Rico Police - - - - 1,062 1,062 105 Industrial Commission 170 32 29 764 995	028	Commonwealth Election Commission		219		103		48		1,726	2,096
023 Department of State 662 112 109 620 1,504 290 State Energy Office of Public Policy 65 29 - 1,180 1,275 016 Office of Management and Budget 98 20 127 905 1,151 152 Elderly and Retired People Advocate Office 165 300 152 524 1,141 040 Puerto Rico Police - - - - 1,062 1,062 105 Industrial Commission 170 32 29 764 995	022	Office of the Commissioner of Insurance		58		5		95		1,865	2,023
290 State Energy Office of Public Policy 65 29 - 1,180 1,275 016 Office of Management and Budget 98 20 127 905 1,151 152 Elderly and Retired People Advocate Office 165 300 152 524 1,141 040 Puerto Rico Police - - - - 1,062 1,062 105 Industrial Commission 170 32 29 764 995	133	Natural Resources Administration		-		-		-		1,877	1,877
016 Office of Management and Budget 98 20 127 905 1,151 152 Elderly and Retired People Advocate Office 165 300 152 524 1,141 040 Puerto Rico Police - - - - 1,062 1,062 105 Industrial Commission 170 32 29 764 995	023	Department of State		662		112		109		620	1,504
152 Elderly and Retired People Advocate Office 165 300 152 524 1,141 040 Puerto Rico Police - - - 1,062 1,062 105 Industrial Commission 170 32 29 764 995	290	State Energy Office of Public Policy		65		29		-		1,180	1,275
152 Elderly and Retired People Advocate Office 165 300 152 524 1,141 040 Puerto Rico Police - - - 1,062 1,062 105 Industrial Commission 170 32 29 764 995	016	Office of Management and Budget		98		20		127		905	
040 Puerto Rico Police - - - 1,062 1,062 105 Industrial Commission 170 32 29 764 995	152	Elderly and Retired People Advocate Office		165		300		152		524	
105 Industrial Commission 170 32 29 764 995	040	Puerto Rico Police		-		-					
	105	Industrial Commission		170		32		29			
	189	Institute of Forensic Sciences		78		33		29		797	937

Schedule B: Central Government - Live Web Portal AP Aging (a) (b) All Agencies

(figures in \$000s)
Continues and Continued...

ID	Agency Name	0 - 30	31 - 60	61 - 90	Over 90 days	Total
208	Contributions to Municipalities	933	-	-	-	933
075	Office of the Financial Institutions Commissioner	490	11	-	428	928
298	Public Service Regulatory Board	67	62	46	711	886
273	Permit Management Office	14	146	18	536	714
096	Women's Advocate Office	145	2	14	461	622
272	Office of the Inspector General of the Government of Puerto	13	10	6	535	564
035	Industrial Tax Exemption Office	0	-	2	560	562
266	Office of Public Security Affairs	20	27	22	484	553
026	Special Appropriations for the Central Government Retireme	0	2	5	536	543
018	Planning Board	191	25	2	238	457
155	State Historic Preservation Office	3	76	75	273	428
242	PPD Central Committee	-	-	-	427	427
141	Telecommunication's Regulatory Board	-	-	-	427	427
065	Public Services Commission	-	3	-	300	303
089	Horse Racing Industry and Sport Administration	-	-	-	233	233
296	Com Audit Int Cred Publico	-	-	-	150	150
244	PIP Central Committee	-	-	-	148	148
243	PNP Central Committee	-	-	-	121	121
226	Joint Special Counsel on Legislative Donations	-	3	9	107	119
069	Department of Consumer Affairs	5	16	7	77	106
153	Advocacy for Persons with Disabilities of the Commonwealth	0	8	2	82	92
060	Citizen's Advocate Office (Ombudsman)	6	3	0	63	72
	Other	121	45	8	264	439
	Total	\$ 120,566	\$ 103,176	\$ 67,409	\$ 539,365 \$	830,517

Footnotes:

⁽a) Data presented above represents the Central Government live AP Web Portal repository of third party and intergovernmental invoices by agency, implemented in FY2019. The full transition to managing central government payables through the web portal is complete, however government agencies and vendors continue to analyze the information contained in this report to ensure its accuracy. Ongoing efforts with the largest agencies and their vendors to implement the appropriate processes and controls needed to realize improvements in reporting and efficiency continue as of the date of this report.

⁽b) On a go-forward basis, vendors submit invoices for approval through the live AP Web Portal where they are logged electronically, matched with the appropriate purchase order or other relevant documentation, and approved / vouchered at the agency level through the online interface.

Puerto Rico Department of Treasury AAFAF Schedule C: Central Government - Live Web Portal AP Intragovernmental Only (a) (b) (figures in \$000s)	ID - Central Government Agency	71 - Department of Health	81 - Department of Education	25 - Hacienda (entidad interna - fines de contabilidad)	123 - Families and Children Administration	271 - Office of Information Technology and Communications	45 - Department of Public Security	50 - Department of Natural and Environmental Resources	49 - Department of Transportation and Public Works	122 - Department of the Family	329 - Socio-Economic Development Office	38 - Department of Justice	137 - Department of Correction and Rehabilitation	79 - Automobile Accident Compensation Administration	127 - Administration for Socioeconomic Development of t	78 - Department of Housing	43 - Puerto Rico National Guard	67 - Department of Labor and Human Resources	95 - Mental Health and Addiction Services Administration	31 - General Services Administration	87 - Department of Sports and Recreation	126 - Vocational Rehabilitation Administration	14 - Environmental Quality Board	24 - Department of the Treasury	124 - Child Support Administration	311 - Gaming Comission	Other
Invoicer	126,091	70,158	7,487	17,646	-	0	3	7,088	103	42	6,694	7	-	15,153	-	-	5	28	118	1	76	-	328	17	14	17	1,104
Medical Services Administration	53,859	52,038	-	1,811	-	-	-	-	-	-	-	-	-	-	-	-	-	-	6	-	-	-	-	-	-	-	5
Automobile Accident Compensation Administration	15,281	1	3		-	0	3	-	-	1	1	4	-	15,153	-	-	-	-	-	1	0	-	-	6	1	-	108
PREPA	14,543 8,199	2,066 8,099	2,137 9	10,340 79	-	-	-	-	-	-	-	-	-	-	-	-	-	-	-	-	-	-	-	-	10	-	-
Public Buildings Authority US Army Corp Of Engineers	7,077	0,099	-	-	_	_	_	- 7,077	_	_	_	_	_	_	_	_	_	_	_	_	_	_	_	_	-	_	_
Instituto Socio Economico Comu	6,693	-	-	-	-	_	_	-	-	_	6,693	-	_	_	_	-	_	-	_	-	-	-	_	-	-	-	_
Autoridad De Transporte Integr	4,267	-	-	4,267	-	-	-	-	-	-	-	-	-	-	-	-	-	-	-	-	-	-	-	-	-	-	-
Department of Health	3,127	3,127			-	-	-	-	-	-	-	-	-	-	-	-	-	-	-	-		-	-	-	-	-	-
PRASA University of Puerto Rico	2,143 1.431	12 1,425	1,090 6	945	-	-	-	8	-	-	-	-	-	-	-	-	2	-	-	-	76	-	-	-	-	-	11
Municipio De Yauco	1,431 827	1,425	827	_	_	_	_	_	_	_	_	_	_	_	_	_	_	_	_	_	_	_	_	_	_	_	_
Municipio De Aguada	711	404	273	_	_	_	_	_	34	_	_	_	_	_	_	_	_	_	_	_	_	_	_	_	_	_	_
Infrastructure Financing Authority	637	637	-	-	-	-	_	-	-	-	-	-	-	-	-	-	_	-	-	-	-	-	-	-	-	-	-
Cardiovascular Center Corporation of Puerto Rico	614	614	-	-	-	-	-	-	-	-	-	-	-	-	-	-	-	-	-	-	-	-	-	-	-	-	-
Municipio De Arecibo	500	-	-	-	-	-	-	-	-	-	-	-	-	-	-	-	-	-	-	-	-	-	-	-	-	-	500
Municipio De San Juan	465	- 181	71 221	-	-	-	-	-	-	-	-	3	-	-	-	-	-	-	-	-	-	-	-	-	-	-	394
Teacher Retirement System Agricultural Enterprises Development Administrat	405 400	181	400	_	_	_	_	_	_	_	_	3	_	_	_	_	_	_	_	_	_	_	_	_	_	_	_
Department of Labor and Human Resources	279	_	262	_	_	_	_	_	_	_	_	_	_	_	_	_	_	_	_	_	_	_	_	_	_	17	0
Administration Retirement System of Government E	271	-	_	-	-	-	_	_	-	_	_	-	_	-	-	-	_	-	_	-	-	_	271	_	-	-	_
Municipio De Comerio	241	194	47	-	-	-	-	-	-	-	-	-	-	-	-	-	-	-	-	-	-	-	-	-	-	-	-
Municipio De San Lorenzo	236	52	184	-	-	-	-	-	-	-	-	-	-	-	-	-	-	-	-	-	-	-	-	-	-	-	-
General Services Administration	221	137	27	-	-	-	-	-	-	-	-	-	-	-	-	-	-	-	(0)	-	-	-	50	7	-	-	-
Municipio De Caguas Municipio De Trujillo Alto	214 204	204	214	_	_	_	_	_	_	_	_	_	_	_	_	_	_	_	_	_	_	_	_	_	_	_	_
Health Insurance Administration	204	-	_	204	_	_	_	_	_	_	_	_	_	_	_	_	_	_	_	_	_	_	_	_	_	_	_
Municipio De Canovanas	159	152	7	-	-	-	_	-	-	-	-	-	-	-	-	-	_	-	-	-	-	-	-	-	-	-	-
Municipio De Carolina	158	158	-	-	-	-	-	-	-	-	-	-	-	-	-	-	-	-	-	-	-	-	-	-	-	-	-
Municipio De Rio Grande	147	-	147	-	-	-	-	-	-	-	-	-	-	-	-	-	-	-	-	-	-	-	-	-	-	-	-
Municipio Bayamon	141	- 126	141	-	-	-	-	-	-	-	-	-	-	-	-	-	-	-	-	-	-	-	-	-	-	-	-
Municipio De Guayanilla Municipio De Luquillo	136 134	136 134	_	_	_	_	_	_	_	_	_	_	_	_	_	_	_	_	_	_	_	_	_	_	_	_	_
Department of the Treasury	133	19	2	_	_	_	_	_	_	_	_	_	_	_	_	_	_	_	110	_	_	_	1	_	_	_	_
Institute of Forensic Sciences	112	112	-	-	-	-	_	-	-	-	-	-	-	-	-	-	_	-	-	-	-	-	-	-	-	-	-
Municipio De Vega Baja	109	-	109	-	-	-	-	-	-	-	-	-	-	-	-	-	-	-	-	-	-	-	-	-	-	-	-
Municipio De Salinas	105	-	105	-	-	-	-	-	-	-	-	-	-	-	-	-	-	-	-	-	-	-	-	-	-	-	-
Municipio Autonomo De Guaynabo Municipio De Guayama	102 102	45	57 102	_	_	_	_	_	_	_	_	_	_	_	_	_	_	_	_	_	_	_	_	_	_	_	_
Municipio De Guayama Municipio De Orocovis	101	_	101	_	_	_	_	_	_	_	_	_	_	_	_	_	_	_	_	_	_	_	_	_	_	_	_
Municipio De Cabo Rojo	91	-	56	-	-	-	_	_	-	_	_	-	_	-	-	-	_	-	_	-	-	_	_	_	-	-	36
Governmental Agencies	85	-	83	-	-	-	-	-	-	-	-	-	-	-	-	-	-	-	-	-	-	-	-	1	-	-	-
Municipio De Guanica	83	83	_	-	-	-	-	-	-	-	-	-	-	-	-	-	-	-	-	-	-	-	-	-	-	-	-
Municipio De Yabucoa Municipio De Maunabo	68 66	_	68 66	_	-	-	-	-	_	-	_	-	_	_	_	_	_	_	_	-	-	_	-	-	-	-	_
Municipio De Maunado Municipio De Sabana Grande	59	23	35	_	_	_	_	_	_	_	_	_	_	_	_	_	_	_	_	_	_	_	_	_	_	_	_
Municipio De Juncos	56	-	56	_	_	_	_	_	_	_	_	_	_	_	_	_	_	_	_	-	_	_	_	_	-	_	_
Municipio De Coamo	56	-	56	-	-	-	-	-	-	-	-	-	-	-	-	-	-	-	-	-	-	-	-	-	-	-	-
Municipio De Humacao	54	-	54	-	-	-	-	-	-	-	-	-	-	-	-	-	-	-	-	-	-	-	-	-	-	-	-
Municipio De Fajardo	53	-	53	-	-	-	-	-	-	-	-	-	-	-	-	-	-	-	-	-	-	-	-	-	-	-	-
Municipio De Villalba Other	51 681	106	51 366	-	_	_	_	4	- 69	41	-	-	_	-	_	_	3	- 28	1	-	_	_	-	3	3	_	- 51
Other	001	100	300	_	-	-	-	4	09	41	_	-	-	_	-	-	3	20	1	-	-	-	0	3	5	-	21

⁽a) Data presented above represents the Central Government live AP Web Portal repository of third party and intergovernmental invoices by agency, implemented in FYZU19. The full transition to managing central government payables through the web portal is complete, however government agencies and vendors continue to analyze the information contained in this report to ensure its accuracy. Ongoing efforts with the largest agencies and their vendors to implement the appropriate processes and controls needed to realize improvements in reporting and efficiency continue as of the date of this report.

⁽b) On a go-forward basis, vendors submit invoices for approval through the live AP Web Portal where they are logged electronically, matched with the appropriate purchase order or other relevant documentation, and approved / vouchered at the agency level through the online interface.