

GOVERNMENT OF PUERTO RICO

Department of the Treasury

Treasury Single Account ("TSA") FY 2023 Cash Flow As of July 22, 2022

Disclaimer

- The Department of the Treasury of Puerto Rico ("Hacienda"), the Government of Puerto Rico (the "Government"), and each of their respective officers, directors, employees, agents, attorneys, advisors, members, partners or affiliates (collectively, with Hacienda and the Government the "Parties") make no representation or warranty, express or implied, to any third party with respect to the information contained herein and all Parties expressly disclaim any such representations or warranties.
- The Parties do not owe or accept any duty or responsibility to any reader or recipient of this presentation, whether in contract or tort, and shall not be liable for or in respect of any loss, damage (including without limitation consequential damages or lost profits) or expense of whatsoever nature of such third party that may be caused by, or alleged to be caused by, the use of this presentation or that is otherwise consequent upon the gaining of access to this document by such third party.
- This document does not constitute an audit conducted in accordance with generally accepted auditing standards, an examination of internal controls or other attestation or review services in accordance with standards established by the American Institute of Certified Public Accountants or any other organization. Nor does this document constitute an audit of compliance with any other federal law, rule, or regulation. Accordingly, the Parties do not express an opinion or any other form of assurance on the financial statements or any financial or other information or the internal controls of the Government and the information contained herein.
- Any statements and assumptions contained in this document, whether forward-looking or historical, are not guarantees of future performance and involve certain risks, uncertainties, estimates and other assumptions made in this document. The economic and financial condition of the Government and its instrumentalities is affected by various financial, social, economic, environmental and political factors. These factors can be very complex, may vary from one fiscal year to the next and are frequently the result of actions taken or not taken, not only by the Government and its agencies and instrumentalities, but also by entities such as the government of the United States. Because of the uncertainty and unpredictability of these factors, their impact cannot be included in the assumptions contained in this document. Future events and actual results may differ materially from any estimates, projections, or statements contained herein. Nothing in this document should be considered as an express or implied commitment to do or take, or to refrain from taking, any action by Hacienda, the Government, or any government instrumentality in the Government or an admission of any fact or future event. Nothing in this document shall be considered a solicitation, recommendation or advice to any person to participate, pursue or support a particular course of action or transaction, to purchase or sell any security, or to make any investment decision.
- By receiving this document, the recipient shall be deemed to have acknowledged and agreed to the terms of these limitations.
- This document may contain capitalized terms that are not defined herein, or may contain terms that are discussed in other documents or that are commonly understood. You should make no assumptions about the meaning of capitalized terms that are not defined, and you should consult with advisors of Hacienda should clarification be required.

Source: DTPR

2

Glossary

| Term | Definition |
|----------------------------------|--|
| ACAA | - Automobile Accident Compensation Administration, or Administración de Compensaciones por Accidentes de Automoviles, is a component unit of the Commonwealth of Puerto Rico. |
| Act 154 | - Act 154 means Act No. 154-2010, which, inter alia, imposes a temporary excise tax on the acquisition by multinationals of certain property manufactured or produced in whole or in part in Puerto Rico and on the |
| | acquisition of certain manufacturing services carried out in Puerto Rico. The Act 154 temporary excise tax expires on December 31, 2027. |
| AFI / PRIFA | - Infrastructure Financing Authority. |
| ASC | - Compulsory Liability Insurance, private insurance company. |
| ASES | Puerto Rico Health Insurance Administration, a public corporation and component unit of the Commonwealth of Puerto Rico. |
| CINE | - Puerto Rico Cinema Fund, a recipient of certain assigned sales and use tax revenues. |
| COFINA | - Puerto Rico Sales Tax Financing Corporation. |
| Deferred General Fund Receipts | - Revenues pertaining to Fiscal Year 2020, such as individual and corporate income taxes, that are collected in subsequent fiscal years due to various executive orders and tax extensions in response to the COVID-19 pandemic. |
| DTPR | - Department of the Treasury of Puerto Rico also referred to as "Hacienda". |
| DTPR Collection System | - This is the software system that DTPR uses for collections. |
| FAM | - Municipal Fund Administration, a recipient of certain assigned sales and use tax revenues. |
| General Fund Collections | - All gross tax collections received and deposited into the TSA from all Hacienda Collection Posts, through the Hacienda Colecturia Virtual (online), and/or SURI, as well as certain pass-through collections and others. |
| General Fund | - General Fund (Operating Fund) means the Commonwealth principal operating fund; disbursements from such fund are generally approved through the Commonwealth's annual budgeting process. |
| Gross Payroll | - Gross Payroll is equal to the sum of: (i) Net Payroll from the DTPR RHUM system; (ii) Other Payroll and (iii) Cash outlays for wage garnishments by Agency. |
| НТА | - Puerto Rico Highways and Transportation Authority, a public corporation and a component unit of the Commonwealth of Puerto Rico. |
| Liquidity Plan (LP) | - The Liquidity Plan is the translation of the Certified Fiscal Plan ("CFP") and Certified Budget ("Budget") into a cash flow projection. The TSA Liquidity Plan encompasses all cash flow activity within the TSA. Certain cash flow activity is contemplated in the CFP and Budget, but occurs outside the TSA. Cash flow bridges from the TSA to the CFP and Budget have been included to facilitate comparison. |
| Liquidity Plan Reforecast (RF or | - The TSA Liquidity Plan Reforecast accounts for the re-certified FY22 budget and fiscal plan which account for upward revised revenue projections, Plan related disbursements, and other budgetary changes. |
| "Reforecast") | |
| NAP | NAP, or the Nutrition Assistance Program, also known as PAN, or Programa de Asistencia Nutricional is a federal assistance nutritional program provided by the United States Department of Agriculture (USDA) solely to Puerto Rico. |
| Other Payroll | - Other Payroll expenses relate to employee withholdings, social security, insurance, and other deductions. |
| Other State Collections | - Inflows related to various Health Department programs, the State Insurance Fund, the Commissioner of Financial Institutions, interest earned on TSA bank accounts and others. |
| PayGo | - PayGo - Puerto Rico pension system that is funded through a pay-as-you-go system. Retirement benefits expenses of government employers are paid by the central government and reimbursed by the employers, with such funds received by the TSA. |
| Plan of Adjustment ("Plan") | - Plan to adjust the liabilities for the Commonwealth of Puerto Rico, the Puerto Rico Public Building Authority, and Employee Retirement System of the Government of Puerto Rico confirmed on 1/18/22 by the US District Court for the District of Puerto Rico under PROMESA. |
| PREPA | - Puerto Rico Electric Power Authority, a public corporation and a component unit of the Commonwealth of Puerto Rico. |
| PRITA | - Puerto Rico Integrated Transport Authority, a public corporation and component unit of the Commonwealth of Puerto Rico. |
| PSTBA | - The PSTBA is an amount established under Act 91-2006, as amended, and the Sales Tax Revenue Bond Resolution, as amended and restated on June 10, 2009 (the "Bond Resolution"), that currently must be received by COFINA from 5.5% of the SUT before the Commonwealth can receive any of the other 5.5% SUT. |
| Public Corporation | - Public corporations are governmental authorities with autonomous structure separate from the central government administration and with independent treasury functions. |
| RHUM System | - This is the software system that DTPR uses for payroll. |
| SIFC | - State Insurance Fund Corporation, a public corporation and a component unit of the Commonwealth of Puerto Rico. |
| Special Revenue Receipts | - Collections made by central government agencies at collection posts for services rendered by the agencies as well as fees, licenses, permits, fines and others. |
| SURI | - Sistema Unificada de Rentas Internas is the new digital tool of the Department of the Treasury that will allow integration and streamlining of the administration of taxes and revenues and eliminate the complexity of the current systems for the benefit of the Treasury and the taxpayers. |
| Sweep Account Transfers | - Transfers of Fiscal Year 2020 collections in the SURI sweep account to the TSA during Fiscal Year 2021. The closing balance of the sweep account on June 30, 2020, was \$1,024 million. |
| TSA | - Treasury Single Account, the Commonwealth's main operational bank account (concentration account) in which a majority of receipts from Governmental funds are deposited and from which most expenses are |
| 100 | disbursed. TSA receipts include tax collections, charges for services, intergovernmental collections, the proceeds of short and long-term debt issuances and amounts held in custody by the Secretary of the Treasury for the benefit of the Commonwealth's fiduciary funds. Only a portion of the revenues received by the TSA is included in the annual General Fund budget presented to the Puerto Rico Legislative Assembly for approval. Other revenues are separately assigned by law to certain agencies or public corporations but still flow through the TSA. |

Introduction

- Enclosed is the weekly Treasury Single Account ("TSA") cash flow report and supporting schedules with weekly YTD FY2023 actual results compared to the FY2023 Liquidity Plan and FY2022 actual results.
- TSA is the Commonwealth's main operational bank account (concentration account) in which a majority of receipts from Governmental funds are deposited and from which most expenses are disbursed.
- Receipts in the TSA include tax collections (including revenues assigned to certain public corporations and pledged for the payment of their debt service), charges for services, intergovernmental collections (such as reimbursements from Federal assistance grants), the proceeds of short and long-term debt issuances held in custody by the Secretary of Treasury for the benefit of the Government fiduciary funds, and other receipts. Only a portion of the revenues received by the TSA is included in the annual General Fund budget presented to the Puerto Rico Legislative Assembly for approval. Other revenues are separately assigned by law to certain agencies or public corporations but still flow through the TSA.
- Disbursements from the TSA include payroll and related costs, vendor and operational disbursements (including those reimbursed by Federal assistance grants and funded from Special Revenue Funds), welfare expenditures, capital outlays, debt service payments, required budgetary formulas and appropriation payments, pass-through payments of pledged revenues to certain public corporations, tax refunds, payments of current pension benefits and other disbursements.
- Federal funds related to disaster relief for hurricanes Irma and Maria are deposited in a separate bank account overseen by the Government Authorized Representative ("GAR"). Funds may be transferred to the TSA either: (i) after admissible disbursements (per approved Project Worksheets) have been made or (ii) once supporting documentation for an accrual or related expense are provided to and approved by FEMA. Therefore, FEMA funding may also be received in advance of actual cash disbursement, as payments to vendors may occur subsequent to when the corresponding services are rendered / expenses are recorded.
- Data limitations and commentary:
 - The government has focused on cash transaction information for which access to reliable, timely, and detailed data is readily available. The government continues to work with DTPR and other parties to access additional reliable data that would help to provide additional detail in the future.

5

Puerto Rico Department of Treasury | Hacienda

Executive Summary - TSA Cash Flow Actual Results (figures in Millions)

Bank Cash Position \$8,289 Weekly Cash Flow \$361 YTD Net Cash Flow \$290

Fiscal Year 2023 began on July 1, 2022. The FY23 Liquidity Plan is currently being developed based on the Certified Fiscal Plan, Certified Budget and other inputs. Once the Liquidity Plan is completed, the weekly TSA cash flow report will report actual results against the Liquidity Plan and include all of the detailed supporting receipts and disbursements schedules. In the meantime, an abridged version of the TSA cash flow report will be published weekly with a comparison to the same period from FY21 to help contextualize results. Please note that on July 31, 2022, Hacienda will publish the 1(A) report for June 30, 2022 that shows TSA cash flow results relative to the FY22 Liquidity Plan for June FY22, Q4 FY22, and the full year FY22.

Puerto Rico Department of Treasury | Hacienda TSA Cash Flow Actual Results for the Week Ended July 22, 2022

| | FY23 Actual | FY23 Actual | FY22 Actual | Variance |
|---|--------------|--------------|-----------------|--------------|
| (figures in Millions) | 7/22 | YTD | YTD (a) | YTD FY23 vs |
| State Collections | | | 4 | 4 |
| General fund collections (b) Other fund revenues & Pass-throughs (c) | \$436 | \$756 20 | \$616 | \$140 |
| Special Revenue receipts | 2 14 | 30 25 | 15 27 | 15 (2) |
| All Other state collections (d) | 12 | 34 | 45 | (11) |
| Sweep Account Transfers | | | _ | |
| Subtotal - State collections (e) | \$465 | \$845 | \$702 | \$143 |
| Federal Fund Receipts | | | | |
| Medicaid | - | 1 | 207 | (206) |
| Nutrition Assistance Program All Other Federal Programs | 68 86 | 196 425 | 302 95 | (106) 330 |
| Other | _ | - | 44 | (44) |
| Subtotal - Federal Fund receipts | \$154 | \$622 | \$648 | (\$26) |
| Balance Sheet Related | | | | |
| 2 Paygo charge | 2 | 15 | 20 | (6) |
| 3 Other 4 Subtotal - Other Inflows | \$2 | \$15 | <u> </u> | (\$6) |
| Plan of Adjustment Related | Y- | Ų.IS | 720 | (40) |
| CW Intragovernmental Transfers (f) | _ | _ | - | _ |
| 5 Other 7 Subtotal - Plan Inflows | | | <u> </u> | |
| | - 6631 | Ć1 402 | ć1 271 | <u>-</u> |
| | \$621 | \$1,482 | \$1,371 | \$111 |
| Payroll and Related Costs (g) General fund (j) | (52) | (174) | (136) | (38) |
| Federal fund | (3) | (25) | (23) | (2) |
| Other State fund | 7 | (13) | (9) | (4) |
| 2 Subtotal - Payroll and Related Costs | (\$47) | (\$212) | (\$168) | (\$44) |
| Operating Disbursements (h) General fund (i) | (26) | (108) | (139) | 31 |
| Federal fund | (27) | (106) | (81) | (25) |
| 5 Other State fund | (25) | (76) | (61) | (15) |
| Subtotal - Vendor Disbursements | (\$78) | (\$289) | (\$280) | (\$9) |
| State-funded Budgetary Transfers | (-) | | () | |
| 7 General Fund (j) 3 Other State Fund | (6) (2) | (216) (2) | (265) (8) | 49 6 |
| Subtotal - Appropriations - All Funds | (\$7) | (\$218) | (\$273) | \$55 |
| Federal Fund Transfers | | | | |
|) Medicaid | _ | (1) | | (1) |
| Nutrition Assistance Program | (68) | (182) | (299) | 117 |
| 2 All other federal fund transfers 3 Subtotal - Federal Fund Transfers | (\$68) | (\$183) | (91) (\$390) | 91 \$206 |
| Other Disbursements - All Funds | (1) | (,, | (1-2-2) | , |
| Retirement Contributions | (12) | (119) | (124) | 5 |
| Tax Refunds & other tax credits (i) (j) | (44) | (98) | (87) | (11) |
| 5 Title III Costs | (3) | (7) | (14) | 7 |
| 7 State Cost Share | - | _ | _ | - |
| Milestone Transfers Custody Account Transfers | | _ | (5) | 5 |
| Other items paid from FY22 Surplus | _ | _ | (5) | _ |
| L Cash Reserve | _ | _ | _ | _ |
| 2 All Other | (400) | - (4005) | - (*****) | |
| 3 Subtotal - Other Disbursements - All Funds | (\$60) | (\$225) | (\$231) | \$6 |
| Plan of Adjustment Related Disbursements to Paying Agent | _ | (64) | _ | (64) |
| 5 Direct Disbursements | | <u> </u> | _ | |
| 5 Subtotal - Plan Disbursements | - | (\$64) | - | (\$64) |
| 7 Total Outflows | (\$260) | (\$1,192) | (\$1,342) | \$150 |
| Net Operating Cash Flow | \$361 | \$290 | \$29 | \$261 |
| Bank Cash Position, Beginning | 7,928 | 7,999 | 11,671 | (3,672) |
| Bank Cash Position, Ending | \$8,289 | \$8,289 | \$11,699 | (\$3,410) |
| Memo: Summary of Accounts Operational | \$4,226 | | | |
| Reserves (k) | 4,063 | | | |

 $\underline{\textbf{Note:}} \ \textit{Refer to the next page for footnote reference descriptions}.$

7

Puerto Rico Department of Treasury | Hacienda

FY22 TSA Cash Flow Actual Results - Footnotes

Footnotes:

- (a) Represents FY2022 actual results through July 23, 2021.
- (b) Represents gross tax collections received and deposited from all Hacienda Collection Posts, through the Hacienda Colecturia Virtual (online) and/or SURI. Additionally, as of the date of this report, the "General Fund Collections" line item includes unreconciled collections due to DTPR transition to collecting various gross tax receipts through the new SURI system. The transition from the Hacienda Colecturia collections system to SURI is ongoing and as such, revenue concept detail for the general tax SURI collections is not available at this time for the portion of collections received by the new general tax SURI account. This resulted in timing-related unreconciled gross collections which will be retroactively allocated to "General Collections" as appropriate once this information becomes available.
- (c) These revenues are collected by DTPR and immediately appropriated.
- (d) Inflows related to the State Insurance Fund, the Department of Labor and Human Resources, the Commissioner of Financial Institutions, interest earned on TSA bank accounts and others. As of the date this report the TSA has received \$0.3M in interest income in FY22 from earnings on the TSA cash balance.
- (e) As of July 22, 2022, there are \$15M in collections in the SURI sweep account pending reconciliation and transfer to the TSA.
- (f) Transfer of Government cash balances previously held outside of the TSA into a segregated TSA Plan account. These funds are being accumulated pursuant to the Plan for disbursement on, or after, the Plan effective date.
- (g) Represents total gross payroll. Gross payroll includes net payroll disbursed to government employees, cash transfers to the Police Department for payroll costs, and other payroll related costs (employee withholdings, social security, insurance, and other deductions).
- (h) Includes payments to third-party vendors as well as intergovernmental payments to agencies with separate Treasuries.
- (i) Includes Federally Funded Employee Retention Credits.
- (j) These line items include transfers out of the TSA related to the COVID-19 Emergency Measures Support Package. Total TSA outflows related to the COVID-19 Emergency Measures Support Package are approximately \$534M as of July 22, 2022. Of this amount, \$459M was disbursed in FY2020, \$75M in FY2021, and \$562k in FY2022.
- (k) Funds held in segregated accounts and unavailable for ordinary-course Commonwealth operations. These funds include the "rainy day" reserve, funds for Plan-related payments, and the revolving Disaster Relief Fund ("DRF").

Net Cash

Flow

1

55

56

8

Puerto Rico Department of Treasury | Hacienda

Federal Funds Net Cash Flow Summary (a)(b)

Key Takeaways / Notes

1.) Receipts for the Nutritional Assistance Program (NAP) and Medicaid (ASES Pass-through) are received in advance of the subsequent pass through disbursements. Federal Funds received for Payroll and Vendor Payments are typically reimbursed following disbursement. There may be temporary week to week surplus / (deficit) due to timing differences. These funds are held in a separate account outside of TSA. Some of the measures funded by the accounts are initially paid out through TSA, and later reimbursed from the respective external account.

| Weekly FF Net Surplus (Deficit) | FF Ir | nflows |
|--|-------|--------|
| Medicaid (ASES) | \$ | - |
| Nutritional Assistance Program (NAP) | | 68 |
| Payroll / OpEx / Other Federal Programs, incl. COVID | | 86 |
| Federally Reimbursable Tax Credits | | - |
| Total | \$ | 154 |
| | | |

| YTD Cumulative FF Net Surplus (Deficit) |
|--|
| Medicaid (ASES) |
| Nutritional Assistance Program (NAP) |
| Payroll / OpEx / Other Federal Programs, incl. COVID |
| Federally Reimbursable Tax Credits |
| Total |

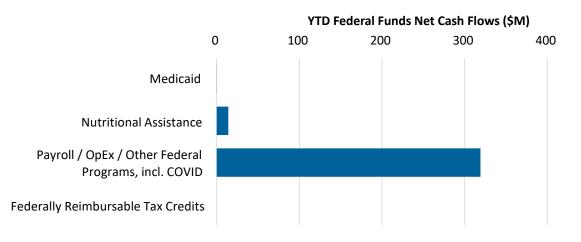
| FF I | nflows | FF | Outflows | Net Cash Flow | |
|------|--------|----|----------|------------------|-----|
| \$ | 1 | \$ | (1) | \$ | 0 |
| | 196 | | (182) | | 14 |
| | 425 | | (131) | | 294 |
| | - | | - | | - |
| \$ | 622 | \$ | (314) | \$ | 308 |

FF Outflows

(68)

(30)

(98) \$



Footnotes

(a) Please note that federal fund classification as represented here is based on the fund classification at the point of transaction. Agencies regularly review cash transactions and make accounting adjustments that result in fund reclassifications.

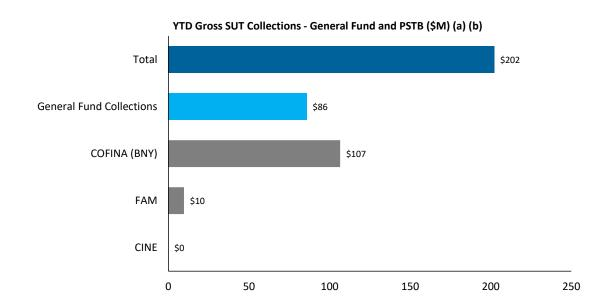
9

Puerto Rico Department of Treasury | Hacienda

Sales and Use Tax Collections Summary

Key Takeaways / Notes

1.) The proceeds from the Puerto Rico 10.5% SUT rate are allocated as follows: Of the 10.5%, 5.5% is deposited into a COFINA BNY Mellon account until the PSTBA cap is reached, and 4.5% is deposited into the General Fund. The remaining 0.5% is remitted to FAM.



Footnotes

- (a) This schedule reflects gross cash activity and is subject to revision based on periodic reconciliations and accounting adjustments.
- (b) As of July 22, 2022 there is \$54M in SUT collected pending verification and allocation. The verification process includes matching receipts with the appropriate returns and reconciling government account information. Once this process is complete, SUT funds are distributed in accordance with the COFINA Plan of Adjustment based on the ownership of funds and otherwise based on the limits on distributions established therein.

Plan of Adjustment TSA Transfers Summary

Key Takeaways / Notes: Intragovernmental Transfers

1.) In order to make distributions pursuant to the Commonwealth Plan of Adjustment and to achieve certain conditions precedent for Plan effectiveness, the Commonwealth is aggregating cash from certain agencies outside of the TSA consistent with the Oversight Board cash restriction analysis. Below reflects the funds that have been transferred into the TSA to date for this purpose.

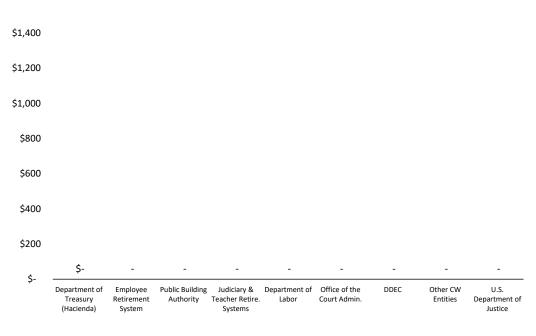
| Plan-Related Intragovernmental Transfers (\$M) Transferring Entity Name | Actu | al YTD |
|--|------|--------|
| Department of Treasury (Hacienda) | \$ | - |
| Employee Retirement System | | - |
| Public Building Authority | | - |
| Judiciary & Teacher Retire. Systems | | - |
| Department of Labor | | - |
| Office of the Court Admin. | | - |
| DDEC | | - |
| Other CW Entities | | - |
| U.S. Department of Justice | | - |
| Total | \$ | - |

Key Takeaways / Notes: Plan Disbursements

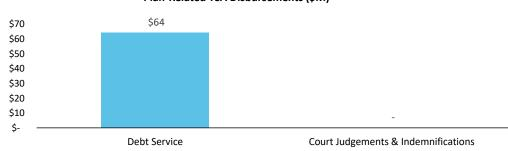
 A total of \$0.1B has been transferred out of the TSA for Plan-related payments.

| Plan-Related TSA Disbursements (\$M) | Actual YTD | |
|--------------------------------------|------------|----|
| Debt Service | \$ | 64 |
| Court Judgements & Indemnifications | | - |
| Total | \$ | 64 |

Plan-Related Introgovernmental Transfers (\$M)



Plan-Related TSA Disbursements (\$M)



Schedule A: Central Government - Live Web Portal AP by Payee Type (a) (b) All Agencies

(figures in \$000s) Continues and Continued...

| ID | Agency Name | 3rd Party Payables | Intergovernmental Payables | Total |
|-----|--|-----------------------|-------------------------------|---------------|
| 071 | Department of Health | \$ 182,441 | \$ 45,831 | \$ 228,272 |
| 081 | Department of Education | 149,431 | 8,394 | 157,825 |
| 271 | Office of Information Technology and Communications | 47,621 | - | 47,621 |
| 123 | Families and Children Administration | 41,924 | 159 | 42,083 |
| 025 | Hacienda (entidad interna - fines de contabilidad) | 30,684 | 5,432 | 36,116 |
| 045 | Department of Public Security | 34,903 | 12 | 34,915 |
| 050 | Department of Natural and Environmental Resources | 31,365 | 61 | 31,425 |
| 049 | Department of Transportation and Public Works | 30,769 | 12 | 30,781 |
| 122 | Department of the Family | 25,708 | 89 | 25,797 |
| 329 | Socio-Economic Development Office | 11,983 | 6,726 | 18,709 |
| 038 | Department of Justice | 16,970 | 260 | 17,229 |
| 127 | Administration for Socioeconomic Development of the Family | 16,201 | 229 | 16,430 |
| 078 | Department of Housing | 14,506 | 353 | 14,859 |
| 043 | Puerto Rico National Guard | 12,760 | 53 | 12,813 |
| 067 | Department of Labor and Human Resources | 11,299 | 102 | 11,401 |
| 095 | Mental Health and Addiction Services Administration | 10,437 | 23 | 10,460 |
| 137 | Department of Correction and Rehabilitation | 10,084 | 13 | 10,098 |
| 031 | General Services Administration | 8,645 | 58 | 8,704 |
| 126 | Vocational Rehabilitation Administration | 7,671 | 1 | 7,672 |
| 241 | Administration for Integral Development of Childhood | 5,663 | 1,681 | 7,345 |
| 087 | Department of Sports and Recreation | 7,009 | 162 | 7,172 |
| 014 | Environmental Quality Board | 5,757 | 329 | 6,086 |
| 124 | Child Support Administration | 4,819 | 89 | 4,908 |
| 021 | Emergency Management and Disaster Administration Agency | 4,476 | 65 | 4,541 |
| 120 | Veterans Advocate Office | 4,412 | 2 | 4,414 |
| 010 | General Court of Justice | 4,323 | 2 | 4,326 |
| 024 | Department of the Treasury | 3,581 | - | 3,581 |
| 015 | Office of the Governor | 2,366 | 25 | 2,391 |
| 022 | Office of the Commissioner of Insurance | 2,169 | - | 2,169 |
| 028 | Commonwealth Election Commission | 2,168 | - | 2,168 |
| 055 | Department of Agriculture | 2,142 | 0 | 2,142 |
| 133 | Natural Resources Administration | 1,879 | 149 | 2,028 |
| 311 | Gaming Comission | 1,990 | 0 | 1,990 |
| 018 | Planning Board | 1,806 | 1 | 1,807 |
| 037 | Civil Rights Commission | 1,544 | - | 1,544 |
| 290 | State Energy Office of Public Policy | 1,519 | - | 1,519 |
| 105 | Industrial Commission | 1,155 | 191 | 1,345 |
| 189 | Institute of Forensic Sciences | 1,214 | 6 | 1,219 |
| 040 | Puerto Rico Police | 1,039 | 13 | 1,051 |
| 298 | Public Service Regulatory Board | 1,038 | 0 | 1,038 |
| 273 | Permit Management Office | 1,021 | - | 1,021 |
| 075 | Office of the Financial Institutions Commissioner | 922 | 52 | 973 |
| 023 | Department of State | 909 | - | 909 |
| 152 | Elderly and Retired People Advocate Office | 870 | 0 | 871 |
| | | | | |

Schedule A: Central Government - Live Web Portal AP by Payee Type (a) (b) All Agencies

(figures in \$000s)

Continues and Continued...

| ID | Agency Name 3rd Party Payables | | Intergovernmental Payables | al Total | |
|-----|---|------------|-------------------------------|----------|--|
| 220 | Correctional Health | 816 | - | 816 | |
| 096 | Women's Advocate Office | 596 | 153 | 749 | |
| 026 | Special Appropriations for the Central Government Retirement System | 570 | - | 570 | |
| 035 | Industrial Tax Exemption Office | 564 | - | 564 | |
| 266 | Office of Public Security Affairs | 547 | - | 547 | |
| 272 | Office of the Inspector General of the Government of Puerto Rico | 511 | - | 511 | |
| 016 | Office of Management and Budget | 504 | 6 | 510 | |
| 155 | State Historic Preservation Office | 463 | 4 | 466 | |
| 242 | PPD Central Committee | 427 | - | 427 | |
| 141 | Telecommunication's Regulatory Board | 427 | - | 427 | |
| 065 | Public Services Commission | 309 | 0 | 309 | |
| 089 | Horse Racing Industry and Sport Administration | 233 | - | 233 | |
| 296 | Com Audit Int Cred Publico | 150 | - | 150 | |
| 244 | PIP Central Committee | 148 | - | 148 | |
| 243 | PNP Central Committee | 121 | - | 121 | |
| 069 | Department of Consumer Affairs | 111 | 2 | 113 | |
| 226 | Joint Special Counsel on Legislative Donations | 108 | - | 108 | |
| 153 | Advocacy for Persons with Disabilities of the Commonwealth of Puerto Rico | 106 | - | 106 | |
| 060 | Citizen's Advocate Office (Ombudsman) | 104 | 0 | 105 | |
| 281 | Office of the Electoral Comptroller | 66 | - | 66 | |
| | Other | 343 | 7 | 349 | |
| | Total | \$ 768,416 | \$ 70,748 \$ | 839,164 | |

Footnotes:

⁽a) Data presented above represents the Central Government live AP Web Portal repository of third party and intergovernmental invoices by agency, implemented in FY2019. The full transition to managing central government payables through the web portal is complete, however government agencies and vendors continue to analyze the information contained in this report to ensure its accuracy. Ongoing efforts with the largest agencies and their vendors to implement the appropriate processes and controls needed to realize improvements in reporting and efficiency continue as of the date of this report.

⁽b) On a go-forward basis, vendors submit invoices for approval through the live AP Web Portal where they are logged electronically, matched with the appropriate purchase order or other relevant documentation, and approved / vouchered at the agency level through the online interface.

Schedule B: Central Government - Live Web Portal AP Aging (a) (b) All Agencies

(figures in \$000s) Continues and Continued...

| ID | Agency Name | 0 - 30 | 31 - 60 | 61 - 90 | Over 90 days | Total |
|-----|--|----------|----------|---------|-----------------|-----------|
| 071 | Department of Health | \$23,243 | \$25,331 | \$9,536 | \$170,162 | \$228,272 |
| 081 | Department of Education | 57,895 | 41,401 | 22,538 | 35,991 | 157,825 |
| 271 | Office of Information Technology and Communications | 8,696 | 385 | 4,029 | 34,512 | 47,621 |
| 123 | Families and Children Administration | 2,686 | 1,131 | 522 | 37,745 | 42,083 |
| 025 | Hacienda (entidad interna - fines de contabilidad) | 7,641 | 1,544 | 587 | 26,344 | 36,116 |
| 045 | Department of Public Security | 7,816 | 1,068 | 345 | 25,687 | 34,915 |
| 050 | Department of Natural and Environmental Resources | 3,180 | 10,958 | 380 | 16,907 | 31,425 |
| 049 | Department of Transportation and Public Works | 4,267 | 1,686 | 489 | 24,338 | 30,781 |
| 122 | Department of the Family | 1,026 | 1,508 | 367 | 22,895 | 25,797 |
| 329 | Socio-Economic Development Office | 6,206 | 2,856 | 17 | 9,630 | 18,709 |
| 038 | Department of Justice | 3,224 | 440 | 255 | 13,310 | 17,229 |
| 127 | Administration for Socioeconomic Development of the Family | 2,319 | 974 | 394 | 12,743 | 16,430 |
| 078 | Department of Housing | 759 | 483 | 310 | 13,306 | 14,859 |
| 043 | Puerto Rico National Guard | 496 | 724 | 407 | 11,187 | 12,813 |
| 067 | Department of Labor and Human Resources | 1,367 | 1,174 | 672 | 8,188 | 11,401 |
| 095 | Mental Health and Addiction Services Administration | 3,640 | 1,624 | 1,124 | 4,072 | 10,460 |
| 137 | Department of Correction and Rehabilitation | 2,385 | 893 | 382 | 6,438 | 10,098 |
| 031 | General Services Administration | 705 | 490 | 204 | 7,306 | 8,704 |
| 126 | Vocational Rehabilitation Administration | 1,366 | 674 | 177 | 5,455 | 7,672 |
| 241 | Administration for Integral Development of Childhood | 3,883 | 276 | 281 | 2,904 | 7,345 |
| 087 | Department of Sports and Recreation | 189 | 251 | 38 | 6,694 | 7,172 |
| 014 | Environmental Quality Board | 501 | 435 | 59 | 5,091 | 6,086 |
| 124 | Child Support Administration | 669 | 690 | 176 | 3,372 | 4,908 |
| 021 | Emergency Management and Disaster Administration Agency | - | - | - | 4,541 | 4,541 |
| 120 | Veterans Advocate Office | 530 | 24 | 34 | 3,827 | 4,414 |
| 010 | General Court of Justice | 890 | 28 | 84 | 3,324 | 4,326 |
| 024 | Department of the Treasury | 2,597 | 725 | 65 | 194 | 3,581 |
| 015 | Office of the Governor | 317 | 26 | 37 | 2,011 | 2,391 |
| 022 | Office of the Commissioner of Insurance | 75 | 50 | 46 | 1,999 | 2,169 |
| 028 | Commonwealth Election Commission | 216 | 136 | 47 | 1,769 | 2,168 |
| 055 | Department of Agriculture | 63 | 344 | 19 | 1,715 | 2,142 |
| 133 | Natural Resources Administration | - | - | - | 2,028 | 2,028 |
| 311 | Gaming Comission | 1,667 | 64 | 3 | 256 | 1,990 |
| 018 | Planning Board | 522 | 575 | 449 | 261 | 1,807 |
| 037 | Civil Rights Commission | 1,507 | 4 | - | 34 | 1,544 |

Schedule B: Central Government - Live Web Portal AP Aging (a) (b) All Agencies

(figures in \$000s)

Continues and Continued...

| ID | Agency Name | 0 - 30 | 31 - 60 | 61 - 90 | Over 90 days | Total |
|-----|---|------------|------------|-----------|-----------------|------------|
| 290 | State Energy Office of Public Policy | 84 | 93 | 82 | 1,260 | 1,519 |
| 105 | Industrial Commission | 117 | 61 | 42 | 1,125 | 1,345 |
| 189 | Institute of Forensic Sciences | 205 | 178 | 20 | 816 | 1,219 |
| 040 | Puerto Rico Police | - | - | - | 1,051 | 1,051 |
| 298 | Public Service Regulatory Board | 157 | 83 | 34 | 764 | 1,038 |
| 273 | Permit Management Office | 130 | 144 | 17 | 730 | 1,021 |
| 075 | Office of the Financial Institutions Commissioner | 524 | - | 15 | 434 | 973 |
| 023 | Department of State | 148 | 15 | 26 | 720 | 909 |
| 152 | Elderly and Retired People Advocate Office | 101 | 189 | 45 | 535 | 871 |
| 220 | Correctional Health | 172 | 0 | 0 | 643 | 816 |
| 096 | Women's Advocate Office | 100 | 176 | 3 | 470 | 749 |
| 026 | Special Appropriations for the Central Government Retirement System | 2 | 2 | 23 | 543 | 570 |
| 035 | Industrial Tax Exemption Office | 0 | 0 | 0 | 564 | 564 |
| 266 | Office of Public Security Affairs | 16 | 2 | 2 | 527 | 547 |
| 272 | Office of the Inspector General of the Government of Puerto Rico | 6 | 16 | 18 | 472 | 511 |
| 016 | Office of Management and Budget | 242 | 131 | 120 | 17 | 510 |
| 155 | State Historic Preservation Office | 207 | 3 | - | 256 | 466 |
| 242 | PPD Central Committee | - | - | - | 427 | 427 |
| 141 | Telecommunication's Regulatory Board | - | - | - | 427 | 427 |
| 065 | Public Services Commission | - | 3 | - | 306 | 309 |
| 089 | Horse Racing Industry and Sport Administration | - | - | - | 233 | 233 |
| 296 | Com Audit Int Cred Publico | - | - | - | 150 | 150 |
| 244 | PIP Central Committee | - | - | - | 148 | 148 |
| 243 | PNP Central Committee | - | - | - | 121 | 121 |
| 069 | Department of Consumer Affairs | 34 | 4 | - | 75 | 113 |
| 226 | Joint Special Counsel on Legislative Donations | 1 | 0 | - | 107 | 108 |
| 153 | Advocacy for Persons with Disabilities of the Commonwealth of Puerto Rico | 13 | 4 | 4 | 85 | 106 |
| 060 | Citizen's Advocate Office (Ombudsman) | 42 | 0 | 1 | 61 | 105 |
| 281 | Office of the Electoral Comptroller | 25 | 38 | - | 3 | 66 |
| | Other | 111 | 18 | 7 | 213 | 349 |
| | Total | \$ 154,979 | \$ 100,135 | \$ 44.529 | \$ 539,521 | \$ 839.164 |

Footnotes:

⁽a) Data presented above represents the Central Government live AP Web Portal repository of third party and intergovernmental invoices by agency, implemented in FY2019. The full transition to managing central government payables through the web portal is complete, however government agencies and vendors continue to analyze the information contained in this report to ensure its accuracy. Ongoing efforts with the largest agencies and their vendors to implement the appropriate processes and controls needed to realize improvements in reporting and efficiency continue as of the date of this report.

⁽b) On a go-forward basis, vendors submit invoices for approval through the live AP Web Portal where they are logged electronically, matched with the appropriate purchase order or other relevant documentation, and approved / vouchered at the agency level through the online interface.