

## **GOVERNMENT OF PUERTO RICO**

Department of the Treasury

Treasury Single Account ("TSA") FY 2023 Cash Flow As of January 13, 2023

#### Disclaimer

- The Department of the Treasury of Puerto Rico ("Hacienda"), the Government of Puerto Rico (the "Government"), and each of their respective officers, directors, employees, agents, attorneys, advisors, members, partners or affiliates (collectively, with Hacienda and the Government the "Parties") make no representation or warranty, express or implied, to any third party with respect to the information contained herein and all Parties expressly disclaim any such representations or warranties.
- The Parties do not owe or accept any duty or responsibility to any reader or recipient of this presentation, whether in contract or tort, and shall not be liable for or in respect of any loss, damage (including without limitation consequential damages or lost profits) or expense of whatsoever nature of such third party that may be caused by, or alleged to be caused by, the use of this presentation or that is otherwise consequent upon the gaining of access to this document by such third party.
- This document does not constitute an audit conducted in accordance with generally accepted auditing standards, an examination of internal controls or other attestation or review services in accordance with standards established by the American Institute of Certified Public Accountants or any other organization. Nor does this document constitute an audit of compliance with any other federal law, rule, or regulation. Accordingly, the Parties do not express an opinion or any other form of assurance on the financial statements or any financial or other information or the internal controls of the Government and the information contained herein.
- Any statements and assumptions contained in this document, whether forward-looking or historical, are not guarantees of future performance and involve certain risks, uncertainties, estimates and other assumptions made in this document. The economic and financial condition of the Government and its instrumentalities is affected by various financial, social, economic, environmental and political factors. These factors can be very complex, may vary from one fiscal year to the next and are frequently the result of actions taken or not taken, not only by the Government and its agencies and instrumentalities, but also by entities such as the government of the United States. Because of the uncertainty and unpredictability of these factors, their impact cannot be included in the assumptions contained in this document. Future events and actual results may differ materially from any estimates, projections, or statements contained herein. Nothing in this document should be considered as an express or implied commitment to do or take, or to refrain from taking, any action by Hacienda, the Government, or any government instrumentality in the Government or an admission of any fact or future event. Nothing in this document shall be considered a solicitation, recommendation or advice to any person to participate, pursue or support a particular course of action or transaction, to purchase or sell any security, or to make any investment decision.
- By receiving this document, the recipient shall be deemed to have acknowledged and agreed to the terms of these limitations.
- This document may contain capitalized terms that are not defined herein, or may contain terms that are discussed in other documents or that are commonly understood. You should make no assumptions about the meaning of capitalized terms that are not defined, and you should consult with advisors of Hacienda should clarification be required.

Source: DTPR

2

### Glossary

Source: DTPR

Term	Definition
ACAA	- Automobile Accident Compensation Administration, or Administración de Compensaciones por Accidentes de Automoviles, is a component unit of the Commonwealth of Puerto Rico.
Act 154	- Act 154 means Act No. 154-2010, which, inter alia, imposes a temporary excise tax on the acquisition by multinationals of certain property manufactured or produced in whole or in part in Puerto Rico and on the acquisition of certain manufacturing services carried out in Puerto Rico. The Act 154 temporary excise tax expires on December 31, 2027.
AFI / PRIFA	- Infrastructure Financing Authority.
ASC	- Compulsory Liability Insurance, private insurance company.
ASES	Puerto Rico Health Insurance Administration, a public corporation and component unit of the Commonwealth of Puerto Rico.
CINE	- Puerto Rico Cinema Fund, a recipient of certain assigned sales and use tax revenues.
COFINA	- Puerto Rico Sales Tax Financing Corporation.
Deferred General Fund Receipts	- Revenues pertaining to Fiscal Year 2020, such as individual and corporate income taxes, that are collected in subsequent fiscal years due to various executive orders and tax extensions in response to the COVID-19 pandemic.
DTPR	- Department of the Treasury of Puerto Rico also referred to as "Hacienda".
DTPR Collection System	- This is the software system that DTPR uses for collections.
FAM	- Municipal Fund Administration, a recipient of certain assigned sales and use tax revenues.
General Fund Collections	- All gross tax collections received and deposited into the TSA from all Hacienda Collection Posts, through the Hacienda Colecturia Virtual (online), and/or SURI, as well as certain pass-through collections and others.
General Fund	- General Fund (Operating Fund) means the Commonwealth principal operating fund; disbursements from such fund are generally approved through the Commonwealth's annual budgeting process.
Gross Payroll	- Gross Payroll is equal to the sum of: (i) Net Payroll from the DTPR RHUM system; (ii) Other Payroll and (iii) Cash outlays for wage garnishments by Agency.
НТА	- Puerto Rico Highways and Transportation Authority, a public corporation and a component unit of the Commonwealth of Puerto Rico.
Liquidity Plan (LP)	- The Liquidity Plan is the translation of the Certified Fiscal Plan ("CFP") and Certified Budget ("Budget") into a cash flow projection. The TSA Liquidity Plan encompasses all cash flow activity within the TSA. Certain cash flow activity is contemplated in the CFP and Budget, but occurs outside the TSA. Cash flow bridges from the TSA to the CFP and Budget have been included to facilitate comparison.
Liquidity Plan Reforecast (RF or "Reforecast")	- The TSA Liquidity Plan Reforecast accounts for the re-certified FY22 budget and fiscal plan which account for upward revised revenue projections, Plan related disbursements, and other budgetary changes.
NAP	- NAP, or the Nutrition Assistance Program, also known as PAN, or Programa de Asistencia Nutricional is a federal assistance nutritional program provided by the United States Department of Agriculture (USDA) solely to Puerto Rico.
Other Payroll	- Other Payroll expenses relate to employee withholdings, social security, insurance, and other deductions.
Other State Collections	- Inflows related to various Health Department programs, the State Insurance Fund, the Commissioner of Financial Institutions, interest earned on TSA bank accounts and others.
PayGo	- PayGo - Puerto Rico pension system that is funded through a pay-as-you-go system. Retirement benefits expenses of government employers are paid by the central government and reimbursed by the employers, with such funds received by the TSA.
Plan of Adjustment ("Plan")	- Plan to adjust the liabilities for the Commonwealth of Puerto Rico, the Puerto Rico Public Building Authority, and Employee Retirement System of the Government of Puerto Rico confirmed on 1/18/22 by the US District Court for the District of Puerto Rico under PROMESA.
PREPA	- Puerto Rico Electric Power Authority, a public corporation and a component unit of the Commonwealth of Puerto Rico.
PRITA	- Puerto Rico Integrated Transport Authority, a public corporation and component unit of the Commonwealth of Puerto Rico.
PSTBA	- The PSTBA is an amount established under Act 91-2006, as amended, and the Sales Tax Revenue Bond Resolution, as amended and restated on June 10, 2009 (the "Bond Resolution"), that currently must be received by COFINA from 5.5% of the SUT before the Commonwealth can receive any of the other 5.5% SUT.
Public Corporation	- Public corporations are governmental authorities with autonomous structure separate from the central government administration and with independent treasury functions.
RHUM System	- This is the software system that DTPR uses for payroll.
SIFC	- State Insurance Fund Corporation, a public corporation and a component unit of the Commonwealth of Puerto Rico.
Special Revenue Receipts	- Collections made by central government agencies at collection posts for services rendered by the agencies as well as fees, licenses, permits, fines and others.
SURI	- Sistema Unificada de Rentas Internas is the new digital tool of the Department of the Treasury that will allow integration and streamlining of the administration of taxes and revenues and eliminate the complexity of the current systems for the benefit of the Treasury and the taxpayers.
Sweep Account Transfers	- Transfers of Fiscal Year 2020 collections in the SURI sweep account to the TSA during Fiscal Year 2021. The closing balance of the sweep account on June 30, 2020, was \$1,024 million.
TSA	- Treasury Single Account, the Commonwealth's main operational bank account (concentration account) in which a majority of receipts from Governmental funds are deposited and from which most expenses are disbursed. TSA receipts include tax collections, charges for services, intergovernmental collections, the proceeds of short and long-term debt issuances and amounts held in custody by the Secretary of the Treasury for the benefit of the Commonwealth's fiduciary funds. Only a portion of the revenues received by the TSA is included in the annual General Fund budget presented to the Puerto Rico Legislative Assembly for

3

approval. Other revenues are separately assigned by law to certain agencies or public corporations but still flow through the TSA.

### Introduction

- Enclosed is the weekly Treasury Single Account ("TSA") cash flow report and supporting schedules with weekly YTD FY2023 actual results compared to the FY2023 Liquidity Plan and FY2022 actual results.
- TSA is the Commonwealth's main operational bank account (concentration account) in which a majority of receipts from Governmental funds are deposited and from which most expenses are disbursed.
- Receipts in the TSA include tax collections (including revenues assigned to certain public corporations and pledged for the payment of their debt service), charges for services, intergovernmental collections (such as reimbursements from Federal assistance grants), the proceeds of short and long-term debt issuances held in custody by the Secretary of Treasury for the benefit of the Government fiduciary funds, and other receipts. Only a portion of the revenues received by the TSA is included in the annual General Fund budget presented to the Puerto Rico Legislative Assembly for approval. Other revenues are separately assigned by law to certain agencies or public corporations but still flow through the TSA.
- Disbursements from the TSA include payroll and related costs, vendor and operational disbursements (including those reimbursed by Federal assistance grants and funded from Special Revenue Funds), welfare expenditures, capital outlays, debt service payments, required budgetary formulas and appropriation payments, pass-through payments of pledged revenues to certain public corporations, tax refunds, payments of current pension benefits and other disbursements.
- Federal funds related to disaster relief for hurricanes Irma and Maria are deposited in a separate bank account overseen by the Government Authorized Representative ("GAR"). Funds may be transferred to the TSA either: (i) after admissible disbursements (per approved Project Worksheets) have been made or (ii) once supporting documentation for an accrual or related expense are provided to and approved by FEMA. Therefore, FEMA funding may also be received in advance of actual cash disbursement, as payments to vendors may occur subsequent to when the corresponding services are rendered / expenses are recorded.
- Data limitations and commentary:
  - The government has focused on cash transaction information for which access to reliable, timely, and detailed data is readily available. The government continues to work with DTPR and other parties to access additional reliable data that would help to provide additional detail in the future.

### Puerto Rico Department of Treasury | Hacienda

Executive Summary - TSA Cash Flow Actual Results (figures in Millions)

Bank Cash Position Weekly Cash Flow YTD Net Cash Flow YTD Actual vs LP Variance \$6,448 (\$68) (\$1,551) \$468

### Bridge from FY23 Liquidity Plan projected TSA Cash Balance to actual FY23 TSA Cash Balance as of January 13, 2023

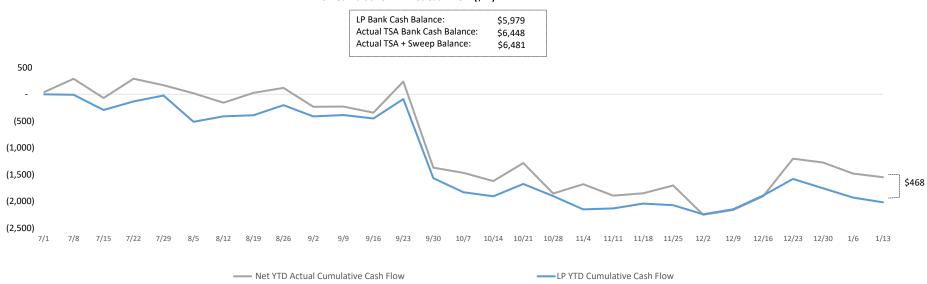
Cash Flow line item	Variance Bridge (\$M)	Comments
Liquidity Plan Projected Cash Balance 1/13/23:	\$ 5,979	1. State collections are higher than projected, mainly driven by negative \$135m in GF Collections partially offset by \$160m in SRF.
1 State Collections	25	2. The reimbursement are often received with a timing difference regarding the outflows,
2 Federal Fund net cash flow	888	which can result in temporary variances. The positive variance is mainly due to a result of the operating disbusrsements being lower than projected of \$656 millions.
3 Tax Credits & Refunds	233	3. Tax Credits and Refunds are temporarily under projected cash flow.
4 Plan of Adjustment Related	(368)	, , , , , , , , , , , , , , , , , , , ,
5 Payroll and Related Costs	(213)	these payment there were not considered in FY23 LP: 1) \$12.5m for the payment to the bondholders of PFC to be paid if a qualifying modification for PFC was approved by the Court
All Other	(97)	and 2) \$100m For the payment of GUC Reserve Funding and Avoidance Actions Trust to be paid in accordance with Section 1.354, 62.3, and 78.11.
Actual TSA Cash Account Balance	\$ 6,448	5. The variance in GF and SRF is mainly driven by the Special Bonus awarded to employees
		represented by SPU and AFSCME as established in the central government's debt adjustment plan.

Memo: Summary of Cash Balances		
TSA Operational Cash	Ś	2,815
TSA Reserves	r	3,632
SURI Sweep Account Balance	\$	33

### Puerto Rico Department of Treasury | Hacienda

YTD TSA Cash Flow Summary - Actual vs LP

### TSA Cumulative YTD Net Cash Flow (\$M)



#### YTD Actuals vs. Liquidity Plan

YTD net cash flow is -\$1,551M and cash flow variance to the Liquidity Plan is \$468M, with various offsetting variances within.

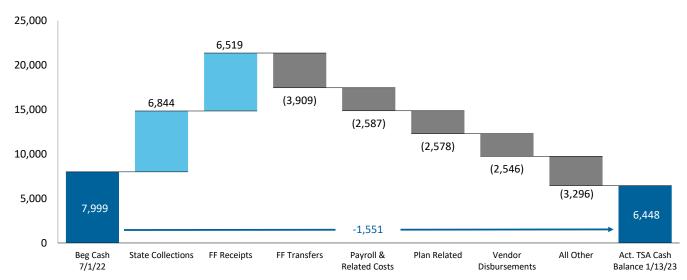
### Puerto Rico Department of Treasury | Hacienda

YTD Cash Flow Summary - TSA Cash Flow Actual Results

#### **Net Cash Flow - YTD Actuals**

1.) The primary cash driver of FY23 are state collections. Federal Fund inflows of \$6,519M represent 48% of YTD inflows, but are largely offset by Federal Fund disbursements, with YTD net surplus of \$849M (Refer to page 13 for additional detail).

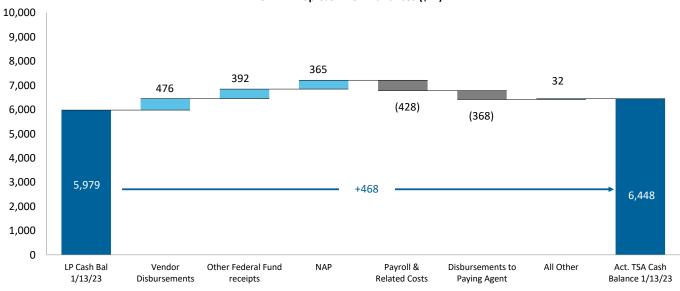
### TSA YTD Cash Flow Actuals: Key Cash Flow Concepts (\$M)



#### Net Cash Flow YTD Variance - LP vs. Actual

 Vendor disbursements, Federal Fund receipt and NAP drive YTD cash flow variance. This is offset by higher than projected amounts in Payroll & related cost and Disbursements to Paying Agent.

#### TSA YTD Top Cash Flow Variances (\$M)



Puerto Rico Department of Treasury | Hacienda TSA Cash Flow Actual Results for the Week Ended January 13, 2023

	FY23 Actual	FY23 LP	Variance	FY23 Actual	FY23 LP	Variance
(figures in Millions)	1/13	1/13	1/13	YTD	YTD	YTD FY23
State Collections	<del></del> -	_				
1 General fund collections (b)	\$168	\$170	(\$2)	\$5,969	\$6,104	(\$135)
2 Other fund revenues & Pass-throughs (c)	54	1	52	214	96	118
<ul><li>3 Special Revenue receipts</li><li>4 All Other state collections (d)</li></ul>	5 25	12 8	(7) 16	272 389	264 355	8 34
5 Sweep Account Transfers	_	-	-	-	-	-
6 Subtotal - State collections (e)	\$251	\$192	\$60	\$6,844	\$6,819	\$25
Federal Fund Receipts			(6)	2.064	4.020	4.044
7 Medicaid 8 Nutrition Assistance Program	- 66	6 29	(6) 37	2,064 1,712	1,020 1,347	1,044 365
9 All Other Federal Programs	108	141	(33)	2,351	2,177	174
10 Other		_		392		392
11 Subtotal - Federal Fund receipts	\$174	\$177	(\$2)	\$6,519	\$4,544	\$1,975
Balance Sheet Related Paygo charge	9	15	(6)	293	223	70
13 Other	-	_	(6)	293		-
4 Subtotal - Other Inflows	\$9	\$15	(\$6)	\$293	\$223	\$70
Plan of Adjustment Related						
15 CW Intragovernmental Transfers (f) 16 Other		_	_	_ _		_
17 Subtotal - Plan Inflows		=		_	_	_
18 Total Inflows	\$435	\$383	\$52	\$13,656	\$11,586	\$2,070
Payroll and Related Costs (g) General fund (j)	(58)	(70)	13	(1,828)	(1,619)	(209)
20 Federal fund	(59)	(30)	(29)	(666)	(450)	(216)
Other State fund	10	(2)	11	(93)	(89)	(4)
22 Subtotal - Payroll and Related Costs	(\$107)	(\$102)	(\$5)	(\$2,587)	(\$2,158)	(\$428)
Operating Disbursements (h)	(25)	(25)	(40)	(0.50)	(764)	(100)
General fund (j) Federal fund	(35) (48)	(25) (67)	(10) 20	(863) (1,095)	(761) (1,751)	(102) 656
25 Other State fund	(23)	(25)	2	(587)	(510)	(78)
26 Subtotal - Vendor Disbursements	(\$105)	(\$117)	\$11	(\$2,546)	(\$3,021)	\$476
State-funded Budgetary Transfers						
General Fund (j)	(0)	(8)	8	(1,510)	(1,418)	(92)
Other State Fund Subtotal - Appropriations - All Funds	<u>(15)</u> (\$15)	(1) (\$9)	(14)	(131) (\$1,641)	(93) (\$1,510)	(38)
Federal Fund Transfers	(\$13)	(55)	(50)	(51,041)	(\$1,510)	(7131)
Medicaid	_	_	_	(2,070)	(1,013)	(1,057)
1 Nutrition Assistance Program	(57)	(55)	(2)	(1,750)	(1,369)	(382)
All other federal fund transfers	(1)	- (+==)	(1)	(88)	- (10.001)	(88)
3 Subtotal - Federal Fund Transfers	(\$57)	(\$55)	(\$2)	(\$3,909)	(\$2,381)	(\$1,527)
Other Disbursements - All Funds Retirement Contributions	(96)	(104)	9	(1,420)	(1,389)	(30)
5 Tax Refunds & other tax credits (i) (j)	(4)	(31)	27	(366)	(600)	233
6 Title III Costs	(5)	(6)	1	(86)	(69)	(18)
7 State Cost Share	_	-	-	- (2)	- (44)	_
8 Milestone Transfers 9 Custody Account Transfers	_	(47)	- 47	(2) (62)	(11) (257)	9 195
Other items paid from FY22 Surplus	_	(47)	-	(02)	(237)	-
1 Cash Reserve	-	_	-	_	_	_
2 All Other 3 Subtotal - Other Disbursements - All Funds	(\$105)	(\$188)	\$83	(12) (\$1,948)	(\$2,325)	(12) \$377
Plan of Adjustment Related	(5103)	(3100)	၃၀၁	(71,740)	ادعد,عد)	<i>3311</i>
4 Disbursements to Paying Agent	(113)	-	(113)	(2,578)	(2,209)	(368)
5 Direct Disbursements 6 Subtotal - Plan Disbursements	(\$113)		<u> </u>	(\$2,578)	(\$2,209)	(\$368)
7 Total Outflows	(\$502)	(\$471)	(\$32)	(\$15,208)	(\$13,606)	(\$1,602)
8 Net Operating Cash Flow	(\$68)	(\$88)	\$20	(\$1,551)	(\$2,019)	\$468
9 Bank Cash Position, Beginning	6,515	6,067	448	7,999	7,999	0
Bank Cash Position, Ending	\$6,448	\$5,979	\$468	\$6,448	\$5,979	\$468
Memo: Summary of Accounts						
Operational Reserves (k)	\$2,815 3,632					

 $\underline{\textit{Note:}} \ \textit{Refer to the next page for footnote reference descriptions}.$ 

FY23 TSA Cash Flow Actual Results - Footnotes

### Footnotes:

- (a) Represents FY2022 actual results through January 14, 2022.
- (b) Represents gross tax collections received and deposited from all Hacienda Collection Posts, through the Hacienda Colecturia Virtual (online) and/or SURI. Additionally, as of the date of this report, the "General Fund Collections" line item includes unreconciled collections due to DTPR transition to collecting various gross tax receipts through the new SURI system. The transition from the Hacienda Colecturia collections system to SURI is ongoing and as such, revenue concept detail for the general tax SURI collections is not available at this time for the portion of collections received by the new general tax SURI account. This resulted in timing-related unreconciled gross collections which will be retroactively allocated to "General Collections" as appropriate once this information becomes available.
- (c) These revenues are collected by DTPR and immediately appropriated.
- (d) Inflows related to the State Insurance Fund, the Department of Labor and Human Resources, the Commissioner of Financial Institutions, interest earned on TSA bank accounts and others. As of the date this report the TSA has received \$70.2M in interest income in FY23 from earnings on the TSA cash balance.
- (e) As of January 13, 2023, there are \$33M in collections in the SURI sweep account pending reconciliation and transfer to the TSA.
- (f) Transfer of Government cash balances previously held outside of the TSA into a segregated TSA Plan account. These funds are being accumulated pursuant to the Plan for disbursement on, or after, the Plan effective date.
- (g) Represents total gross payroll. Gross payroll includes net payroll disbursed to government employees, cash transfers to the Police Department for payroll costs, and other payroll related costs (employee withholdings, social security, insurance, and other deductions).
- (h) Includes payments to third-party vendors as well as intergovernmental payments to agencies with separate Treasuries.
- (i) Includes Federally Funded Employee Retention Credits.
- (j) These line items include transfers out of the TSA related to the COVID-19 Emergency Measures Support Package. Total TSA outflows related to the COVID-19 Emergency Measures Support Package are approximately \$534M as of January 13, 2023. Of this amount, \$459M was disbursed in FY2020, \$75M in FY2021, and \$562k in FY2022.
- (k) Funds held in segregated accounts and unavailable for ordinary-course Commonwealth operations. These funds include the "rainy day" reserve, funds for Plan-related payments, and the revolving Disaster Relief Fund ("DRF").

General Fund Collections Summary

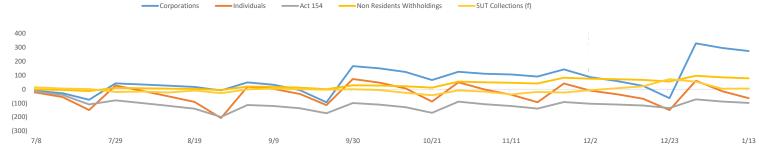
#### **Key Takeaways / Notes**

1.) Accumulated collections into TSA sweep accounts are generally transferred to the TSA with a 7-10 day lag. As of the date of this report, there were \$33M in collections in the SURI sweep account pending transfer to the TSA. Typically, the Other General Fund revenue line in the table to the right includes cash receipts that have not yet been allocated to specific concepts. As of the date of this report, the total of unallocated collections included therein was approximately -\$230M. The schedule on this page will be updated as information becomes available.

## General Fund Collections Year to Date: Actual vs. Forecast (\$M)

	Actual (a)	LP	Var \$	Var %
	YTD 1/13	YTD 1/13	YTD 1/13	YTD 1/13
General Fund Collections				
Corporations	\$1,281	\$1,011	\$270	27%
Individuals	1,517	1,581	(65)	-4%
Partnerships	198	178	20	11%
Act 154	575	674	(99)	-15%
Non Residents Withholdings	255	187	68	37%
Current Year Collections	251	173	78	45%
Current Year NRW for FEDE (Act 73-2008) (b)	4	14	(10)	-73%
Motor Vehicles	311	240	71	30%
Rum Tax (c)	154	133	21	16%
Alcoholic Beverages	149	149	(0)	0%
Cigarettes (d)	76	70	5	7%
HTA	226	293	(67)	-23%
Gasoline Taxes	49	99	(51)	-51%
Gas Oil and Diesel Taxes	2	12	(10)	-80%
Vehicle License Fees (\$15 portion)	12	17	(5)	-28%
Vehicle License Fees (\$25 portion)	29	59	(30)	-50%
Petroleum Tax	115	96	19	20%
Other	18	10	9	92%
CRUDITA	69	117	(48)	-41%
Other General Fund	33	349	(316)	-91%
Total	\$4,843	\$4,983	(\$140)	-3%
SUT Collections (e)	1,126	1,121	5	0%
<b>Total General Fund Collections</b>	\$ 5,969	\$ 6,104	\$ (135)	-2%

### YTD General Fund Receipts Cumulative Variance Liquidity Plan Reforecast vs. Actual Cumulative Variance by Category (\$M)



#### Footnotes:

- (a) General Fund gross cash receipts by concept are approximated using net General Fund revenues adjusted for recurring monthly gross-ups and other adjustments.
- (b) Relates to income tax reserves that are subsequently passed through to PRIDCO.
- c) Rum Tax is in line with projected cashflow.
- (d) Includes some cigarette tax collections that are subsequently passed through to HTA, PRMBA and other.
- (e) SUT collections excludes PSTBA, FAM & CINE, and only includes the amounts deposited into the TSA for General Fund use.
- (g) This amount includes year-to-date collections in the SURI sweep account, which also holds some SRF collections pending reconciliation.

Other State Fund Collections Summary

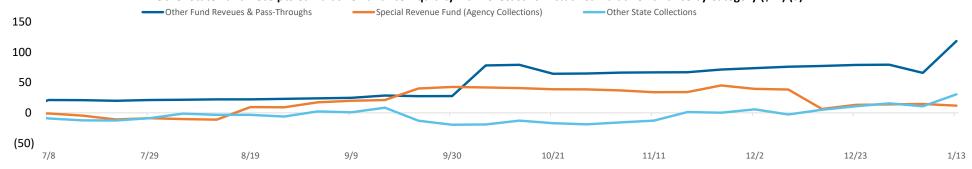
### **Key Takeaways / Notes**

### Other State Fund Collections Year to Date: Actual vs. Forecast (\$M)

 Other state fund collections and SRF are ahead of the Liquidity Plan. Most variance is mostly assumed to be temporary due to timing, as special revenues and other collections may be received with irregular cadence.

	Actual (a) YTD 1/13	LP YTD 1/13	Var \$ YTD 1/13	Var % YTD 1/13
Other State Fund Collections				
Other Fund Revenues & Pass-Throughs	\$214	\$96	\$118	123%
ACCA Pass Through	46	44	1	3%
Other	39	5	33	615%
Special Revenue Fund (Agency Collections)	272	264	8	3%
Department of Education	5	14	(10)	-68%
Department of Health	49	34	14	41%
Department of State	8	8	(0)	-1%
All Other	211	208	4	2%
Other state collections	389	355	34	10%
Bayamón University Hospital	1	2	(0)	-21%
Adults University Hospital (UDH)	25	25	0	1%
Pediatric University Hospital	13	9	4	45%
Commissioner of the Financial Institution	30	31	(0)	-1%
Department of Housing	10	15	(5)	-31%
Gaming Commission	121	119	2	1%
All Other	188	155	33	21%
Total	\$875	\$716	\$160	22%

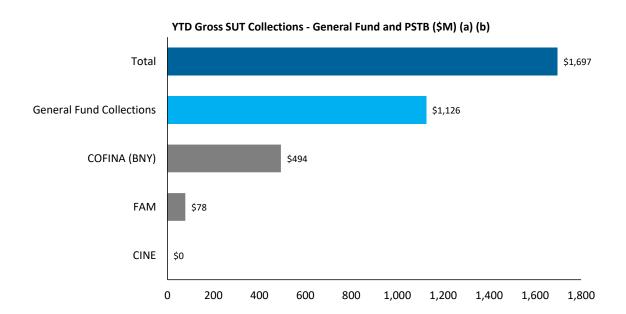
### YTD Other State Fund Receipts Cumulative Variance Liquidity Plan forecast vs. Actual Cumulative Variance by Category (\$M) (a)



Sales and Use Tax Collections Summary

#### **Key Takeaways / Notes**

1.) The proceeds from the Puerto Rico 10.5% SUT rate are allocated as follows: Of the 10.5%, 5.5% is deposited into a COFINA BNY Mellon account until the PSTBA cap is reached, and 4.5% is deposited into the General Fund. The remaining 0.5% is remitted to FAM.



#### Footnotes

- (a) This schedule reflects gross cash activity and is subject to revision based on periodic reconciliations and accounting adjustments.
- (b) As of January 13, 2023 there is \$21M in SUT collected pending verification and allocation. The verification process includes matching receipts with the appropriate returns and reconciling government account information. Once this process is complete, SUT funds are distributed in accordance with the COFINA Plan of Adjustment based on the ownership of funds and otherwise based on the limits on distributions established therein.

**Net Cash** 

13

### Puerto Rico Department of Treasury | Hacienda

Federal Funds Net Cash Flow Summary (a)

#### **Key Takeaways / Notes**

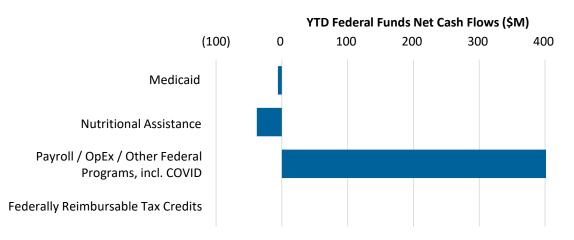
1.) Receipts for the Nutritional Assistance Program (NAP) and Medicaid (ASES Pass-through) are received in advance of the subsequent pass through disbursements. Federal Funds received for Payroll and Vendor Payments are typically reimbursed following disbursement. There may be temporary week to week surplus / (deficit) due to timing differences. These funds are held in a separate account outside of TSA. Some of the measures funded by the accounts are initially paid out through TSA, and later reimbursed from the respective external account. The positive variance is due to lower than projected operating disbursments of \$656 millions.

Weekly FF Net Surplus (Deficit)
Medicaid (ASES)
Nutritional Assistance Program (NAP)
Payroll / OpEx / Other Federal Programs, incl. COVID
Federally Reimbursable Tax Credits
Total

YTD Cumulative FF Net Surplus (Deficit)
Medicaid (ASES)
Nutritional Assistance Program (NAP)
Payroll / OpEx / Other Federal Programs, incl. COVID
Federally Reimbursable Tax Credits
Total

				cas		
_FF II	nflows	FF (	Outflows		Flow	
\$	-	\$	-	\$	-	
	66		(57)		10	
	108		(107)		1	
	-		-		-	
\$	174	\$	(163)	\$	11	

	FF	Inflows	FF	Outflows	Ν	let Cash Flow
	\$	2,064	\$	(2,070)	\$	(6)
		1,712		(1,750)		(38)
		2,743		(1,850)		893
_		-		-		-
	\$	6,519	\$	(5,670)	\$	849



### **Footnotes**

(a) Please note that federal fund classification as represented here is based on the fund classification at the point of transaction. Agencies regularly review cash transactions and make accounting adjustments that result in fund reclassifications.

### Puerto Rico Department of Treasury | Hacienda

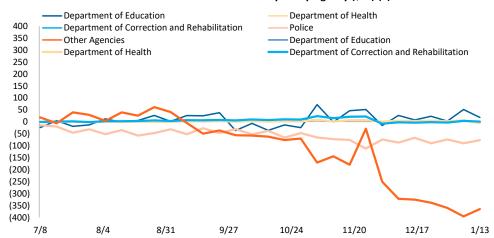
Payroll / Vendor Disbursements Summary

#### Key Takeaways / Notes: Gross Payroll

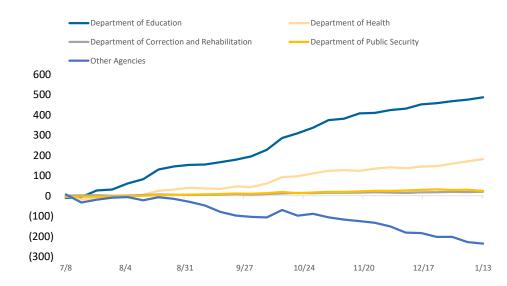
 Negative YTD payroll variance is primarily driven by lower than projected for Puerto Rico Police.

Gross Payroll (\$M) (a)	YTD
Agency	Variance
Department of Education	\$ 18
Police	(77)
Department of Correction & Rehabilitation	1
Department of Health	(6)
All Other Agencies	 (365)
Total YTD Variance	\$ (428)

#### Cumulative YTD Variance - Payroll by Agency (\$M) (a)



#### Cumulative YTD Variance - Vendor Disbursements by Agency (\$M)



#### Key Takeaways / Notes : Vendor Disbursements

1.) Positive overall variance is due to lower than projected spending by the Department of Education and Dept of Health, primarily of federal funds.

Vendor Disbursements (\$M) Agency	YTD Variance
Department of Education	\$ 487
Department of Health	181
Department of Health	24
Department of Correction & Rehabilitation	20
All Other Agencies	 (236)
Total YTD Variance	\$ 476

#### **Footnotes**

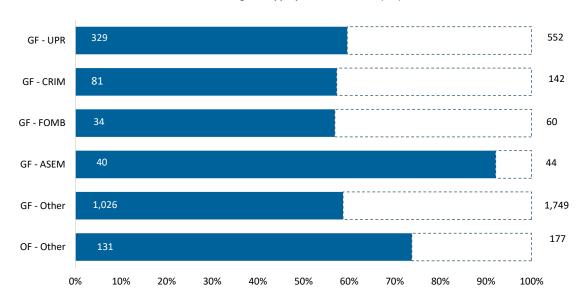
(a) Gross Payroll is equal to the sum of: (i) Net Payroll by Agency from the DTPR RHUM system; (ii) Other Payroll and (iii) Cash outlays for wage garnishments by Agency.

State Funded Budgetary Transfers Summary

#### **Key Takeaways / Notes**

1.) General Fund appropriations are generally executed throughout the year on a consistent basis in the first week of a given month. The amount transferred each month is usually the sum of the receiving entity's budgeted amount for FY22 divided into twelve, subject to a 2.5% holdback through the first nine months of the fiscal year, to be disbursed during the fourth quarter following reconciliation of General Fund revenues to Fiscal Plan projections and subsequent approval and authorization for release by the Oversight Board and the Director of OMB. Other General Fund transfers and Other Fund transfers require the recognition of certain revenues within DTPR accounting records prior to sending funds to a receiving entity.

#### YTD FY2022 Budgeted Appropriations Executed (\$M)



#### Remaining Appropriation Budget (\$M)

		Full Year	
Entity Name	Actual YTD	Expectation	Remaining
GF - UPR	\$ 329	\$ 552	\$ 223
GF - CRIM	81	142	61
GF - FOMB	34	60	26
GF - ASEM	40	44	3
GF - Other	1,026	1,749	723
OF - Other	131	177	47
Total	\$ 1,641	\$ 2,723	\$ 1,082

#### YTD Appropriation Variance (\$M)

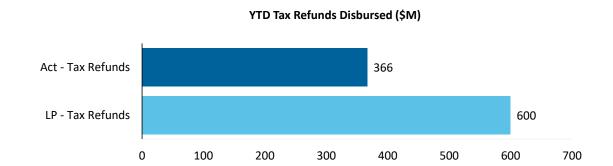
	Liquidity Plan							
<b>Entity Name</b>	 <b>Actual YTD</b>		YTD		Variance			
GF - UPR	\$ 329	\$	314	\$	(15)			
GF - CRIM	81		81		(1)			
GF - FOMB	34		34		-			
GF - ASEM	40		25		(15)			
GF - Other	1,026		965		(61)			
OF - Other	131		93		(38)			
Total	\$ 1,641	\$	1,510	\$	(131)			

### **Puerto Rico Department of Treasury | Hacienda**

Tax Refunds / PayGo and Pensions Summary

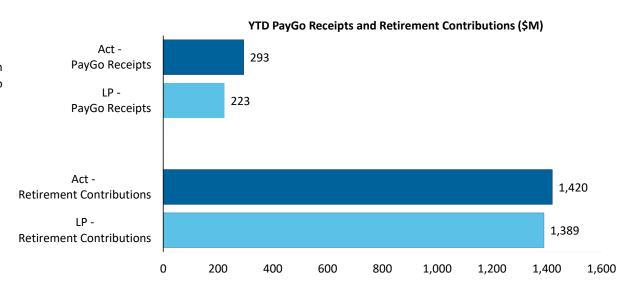
### Key Takeaways / Notes : Tax Refunds & Credits

 Tax refunds include EITC distributions, refunds to individuals and seniors as well as other tax credits. Tax Refunds are -\$233M under projected YTD.



# **Key Takeaways / Notes : PayGo Receipts and Retirement Contributions**

1.) YTD PayGo Receipts are over projected. Further details on the status of PayGo can be found in the monthly PayGo Report on Hacienda website in Public Finance section.

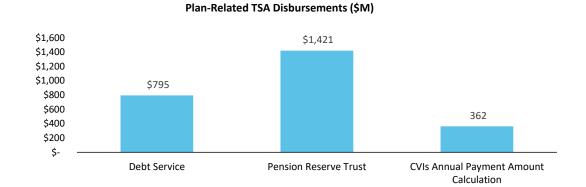


Plan of Adjustment TSA Transfers Summary

### Key Takeaways / Notes: Plan Disbursements

1.) A total of \$2.6B has been transferred out of the TSA for Plan-related payments.

Plan-Related TSA Disbursements (\$M) Actua		
Debt Service	\$	795
Pension Reserve Trust		1,421
CVIs Annual Payment Amount Calculation		362
Total	\$ 2,578	



Schedule A: Central Government - Live Web Portal AP by Payee Type (a) (b)

All Agencies

(figures in \$000s)

Continues and Continued...

ID	ID Agency Name		3rd Party Payables	Intergovernmental Payables			Total	
071	Department of Health	\$	182,726	\$	39,781	\$	222,508	
081	Department of Education		136,896		8,135		145,031	
271	Office of Information Technology and Communications		99,628		0		99,628	
049	Department of Transportation and Public Works		58,561		407		58,967	
123	Families and Children Administration		50,907		-		50,907	
025	Hacienda (entidad interna - fines de contabilidad)		40,480		432		40,912	
045	Department of Public Security		35,500		70		35,570	
050	Department of Natural and Environmental Resources		34,970		49		35,018	
122	Department of the Family		29,461		41		29,502	
078	Department of Housing		19,777		629		20,406	
127	Administration for Socioeconomic Development of the Family		18,964		-		18,964	
137	Department of Correction and Rehabilitation		17,582		-		17,582	
043	Puerto Rico National Guard		15,706		12		15,718	
311	Gaming Comission		12,909		-		12,909	
095	Mental Health and Addiction Services Administration		12,837		12		12,849	
329	Socio-Economic Development Office		5,741		6,694		12,434	
024	Department of the Treasury		9,852		10		9,862	
067	Department of Labor and Human Resources		9,562		-		9,562	
031	General Services Administration		9,487		2		9,489	
010	General Court of Justice		8,067		-		8,067	
038	Department of Justice		7,747		108		7,854	
126	Vocational Rehabilitation Administration		7,177		-		7,177	
014	Environmental Quality Board		6,835		329		7,164	
241	Administration for Integral Development of Childhood		6,896		5		6,901	
087	Department of Sports and Recreation		5,816		76		5,893	
120	Veterans Advocate Office		4,705		-		4,705	
124	Child Support Administration		4,623		1		4,624	
021	Emergency Management and Disaster Administration Agency		4,475		-		4,475	
028	Commonwealth Election Commission		3,627		-		3,627	
266	Office of Public Security Affairs		2,677		13		2,689	
055	Department of Agriculture		2,541		-		2,541	
023	Department of State		2,031		-		2,031	
133	Natural Resources Administration		1,877		-		1,877	
290	State Energy Office of Public Policy		1,567		-		1,567	
037	Civil Rights Commission		1,556		-		1,556	

Schedule A: Central Government - Live Web Portal AP by Payee Type (a) (b)

All Agencies

(figures in \$000s)

Continues and Continued...

ID	Agency Name	3rd Party Payables	Intergovernmental Payables	Total	
018	Planning Board	1,342	-	1,342	
105	Industrial Commission	1,292	1	1,293	
016	Office of Management and Budget	1,278	12	1,290	
189	Institute of Forensic Sciences	1,192	-	1,192	
273	Permit Management Office	1,115	-	1,115	
152	Elderly and Retired People Advocate Office	980	128	1,108	
040	Puerto Rico Police	1,038	-	1,038	
096	Women's Advocate Office	956	-	956	
220	Correctional Health	853	-	853	
015	Office of the Governor	661	151	813	
298	Public Service Regulatory Board	786	2	787	
272	Office of the Inspector General of the Government of Puerto	626	95	721	
026	Special Appropriations for the Central Government Retireme	615	-	615	
155	State Historic Preservation Office	603	4	607	
035	Industrial Tax Exemption Office	567	-	567	
242	PPD Central Committee	427	-	427	
075	Office of the Financial Institutions Commissioner	280	-	280	
029	Federal Affairs Administration	277	-	277	
022	Office of the Commissioner of Insurance	243	-	243	
089	Horse Racing Industry and Sport Administration	233	-	233	
296	Com Audit Int Cred Publico	150	-	150	
244	PIP Central Committee	148	-	148	
069	Department of Consumer Affairs	142	2	144	
226	Joint Special Counsel on Legislative Donations	135	-	135	
062	Cooperative Development Commission	122	-	122	
243	PNP Central Committee	121	-	121	
030	Office of Administration and Transformation of HR in the Gov	113	7	120	
153	Advocacy for Persons with Disabilities of the Commonwealth	108	0	108	
060	Citizen's Advocate Office (Ombudsman)	93	0	93	
	Other	333	-	333	
	Total \$	890,590	\$ 57,208	947,798	

#### Footnotes:

<sup>(</sup>a) Data presented above represents the Central Government live AP Web Portal repository of third party and intergovernmental invoices by agency, implemented for FY2019. The full transition to managing central government payables through the web portal is not yet complete and therefore the table above may not represent all Central Government AP. Ongoing efforts with the largest agencies to implement the appropriate processes and controls needed to fully transition to the web portal and realize improvements in reporting and efficiency continue as of the date of this report.

<sup>(</sup>b) On a go-forward basis, vendors submit invoices for approval through the live AP Web Portal where they are logged electronically, matched with the appropriate purchase order or other relevant documentation, and approved / vouchered at the agency level through the online interface.

Schedule B: Central Government - Live Web Portal AP Aging (a) (b)

All Agencies

(figures in \$000s) Continues and Continued...

ID	Agency Name	0 - 30	31 - 60	61 - 90	Over 90 days	Total
071	Department of Health \$	38,499	\$ 21,942	\$ 15,307	\$ 146,759	\$ 222,508
081	Department of Education	30,339	45,178	23,325	46,189	145,031
271	Office of Information Technology and Communications	8,793	637	3,778	86,420	99,628
049	Department of Transportation and Public Works	9,171	9,510	8,600	31,687	58,967
123	Families and Children Administration	3,591	2,615	2,211	42,490	50,907
025	Hacienda (entidad interna - fines de contabilidad)	1,283	295	1,628	37,706	40,912
045	Department of Public Security	2,805	3,254	1,061	28,450	35,570
050	Department of Natural and Environmental Resources	4,877	1,709	775	27,657	35,018
122	Department of the Family	1,168	852	770	26,712	29,502
078	Department of Housing	1,795	1,651	1,149	15,811	20,406
127	Administration for Socioeconomic Development of the Family	1,384	1,188	1,768	14,624	18,964
137	Department of Correction and Rehabilitation	5,576	3,373	814	7,819	17,582
043	Puerto Rico National Guard	831	516	510	13,862	15,718
311	Gaming Comission	4,077	1,698	1,609	5,525	12,909
095	Mental Health and Addiction Services Administration	3,004	1,766	1,376	6,703	12,849
329	Socio-Economic Development Office	23	24	53	12,335	12,434
024	Department of the Treasury	6,176	2,242	1,138	306	9,862
067	Department of Labor and Human Resources	1,351	838	583	6,790	9,562
031	General Services Administration	400	735	382	7,972	9,489
010	General Court of Justice	4,514	10	42	3,501	8,067
038	Department of Justice	2,845	647	395	3,967	7,854
126	Vocational Rehabilitation Administration	1,387	185	120	5,485	7,177
014	Environmental Quality Board	420	356	123	6,265	7,164
241	Administration for Integral Development of Childhood	1,358	1,783	564	3,196	6,901
087	Department of Sports and Recreation	216	137	66	5,473	5,893
120	Veterans Advocate Office	711	60	17	3,917	4,705
124	Child Support Administration	717	105	87	3,715	4,624
021	Emergency Management and Disaster Administration Agency	-	-	-	4,475	4,475
028	Commonwealth Election Commission	734	133	709	2,051	3,627
266	Office of Public Security Affairs	14	765	1,341	569	2,689
055	Department of Agriculture	36	163	84	2,258	2,541
023	Department of State	660	56	89	1,225	2,031
133	Natural Resources Administration	-	-	-	1,877	1,877
290	State Energy Office of Public Policy	-	8	40	1,519	1,567
037	Civil Rights Commission	11	1	-	1,545	1,556

Schedule B: Central Government - Live Web Portal AP Aging (a) (b)

All Agencies

(figures in \$000s)
Continues and Continued...

ID	Agency Name	0 - 30	31 - 60	61 - 90	Over 90 days	Total
018	Planning Board	62	450	327	504	1,342
105	Industrial Commission	122	82	89	1,000	1,293
016	Office of Management and Budget	254	352	278	405	1,290
189	Institute of Forensic Sciences	71	69	50	1,002	1,192
273	Permit Management Office	12	19	21	1,063	1,115
152	Elderly and Retired People Advocate Office	368	183	38	519	1,108
040	Puerto Rico Police	0	-	-	1,038	1,038
096	Women's Advocate Office	327	10	73	545	956
220	Correctional Health	-	7	-	846	853
015	Office of the Governor	70	14	154	575	813
298	Public Service Regulatory Board	604	61	28	95	787
272	Office of the Inspector General of the Government of Puerto	5	6	9	700	721
026	Special Appropriations for the Central Government Retireme	2	3	2	608	615
155	State Historic Preservation Office	54	176	101	275	607
035	Industrial Tax Exemption Office	0	0	0	567	567
242	PPD Central Committee	-	-	-	427	427
075	Office of the Financial Institutions Commissioner	243	14	-	24	280
029	Federal Affairs Administration	275	-	-	2	277
022	Office of the Commissioner of Insurance	64	126	37	16	243
089	Horse Racing Industry and Sport Administration	-	-	-	233	233
296	Com Audit Int Cred Publico	-	-	-	150	150
244	PIP Central Committee	-	-	-	148	148
069	Department of Consumer Affairs	15	20	5	105	144
226	Joint Special Counsel on Legislative Donations	21	4	-	110	135
062	Cooperative Development Commission	17	14	11	79	122
243	PNP Central Committee	-	-	-	121	121
030	Office of Administration and Transformation of HR in the Gov	82	1	0	37	120
153	Advocacy for Persons with Disabilities of the Commonwealth	5	10	5	88	108
060	Citizen's Advocate Office (Ombudsman)	11	7	4	71	93
	Other	87	31	7	208	333
	Total \$	141,534	106,091	\$ 71,752	\$ 628,421 \$	947,79

#### Footnotes:

<sup>(</sup>a) Data presented above represents the Central Government live AP Web Portal repository of third party and intergovernmental invoices by agency, implemented for FY2019. The full transition to managing central government payables through the web portal is not yet complete and therefore the table above may not represent all Central Government AP. Ongoing efforts with the largest agencies to implement the appropriate processes and controls needed to fully transition to the web portal and realize improvements in reporting and efficiency continue as of the date of this report.

<sup>(</sup>b) On a go-forward basis, vendors submit invoices for approval through the live AP Web Portal where they are logged electronically, matched with the appropriate purchase order or other relevant documentation, and approved / vouchered at the agency level through the online interface.