

# GOVERNMENT OF PUERTO RICO

Department of the Treasury

Treasury Single Account ("TSA") FY 2025 Cash Flow As of July 26, 2024

#### Disclaimer

- The Department of the Treasury of Puerto Rico ("Hacienda"), the Government of Puerto Rico (the "Government"), and each of their respective officers, directors, employees, agents, attorneys, advisors, members, partners or affiliates (collectively, with Hacienda and the Government the "Parties") make no representation or warranty, express or implied, to any third party with respect to the information contained herein and all Parties expressly disclaim any such representations or warranties.
- The Parties do not owe or accept any duty or responsibility to any reader or recipient of this presentation, whether in contract or tort, and shall not be liable for or in respect of any loss, damage (including without limitation consequential damages or lost profits) or expense of whatsoever nature of such third party that may be caused by, or alleged to be caused by, the use of this presentation or that is otherwise consequent upon the gaining of access to this document by such third party.
- This document does not constitute an audit conducted in accordance with generally accepted auditing standards, an examination of internal controls or other attestation or review services in accordance with standards established by the American Institute of Certified Public Accountants or any other organization. Nor does this document constitute an audit of compliance with any other federal law, rule, or regulation. Accordingly, the Parties do not express an opinion or any other form of assurance on the financial statements or any financial or other information or the internal controls of the Government and the information contained herein.
- Any statements and assumptions contained in this document, whether forward-looking or historical, are not guarantees of future performance and involve certain risks, uncertainties, estimates and other assumptions made in this document. The economic and financial condition of the Government and its instrumentalities is affected by various financial, social, economic, environmental and political factors. These factors can be very complex, may vary from one fiscal year to the next and are frequently the result of actions taken or not taken, not only by the Government and its agencies and instrumentalities, but also by entities such as the government of the United States. Because of the uncertainty and unpredictability of these factors, their impact cannot be included in the assumptions contained in this document. Future events and actual results may differ materially from any estimates, projections, or statements contained herein. Nothing in this document should be considered as an express or implied commitment to do or take, or to refrain from taking, any action by Hacienda, the Government, or any government instrumentality in the Government or an admission of any fact or future event. Nothing in this document shall be considered a solicitation, recommendation or advice to any person to participate, pursue or support a particular course of action or transaction, to purchase or sell any security, or to make any investment decision.
- By receiving this document, the recipient shall be deemed to have acknowledged and agreed to the terms of these limitations.
- This document may contain capitalized terms that are not defined herein, or may contain terms that are discussed in other documents or that are commonly understood. You should make no assumptions about the meaning of capitalized terms that are not defined, and you should consult with advisors of Hacienda should clarification be required.

3

## Glossary

Term	Definition
ACAA	- Automobile Accident Compensation Administration, or Administración de Compensaciones por Accidentes de Automoviles, is a component unit of the Commonwealth of Puerto Rico.
Act 154	- Act 154 means Act No. 154-2010, which, inter alia, imposes a temporary excise tax on the acquisition by multinationals of certain property manufactured or produced in whole or in part in Puerto Rico and or the acquisition of certain manufacturing services carried out in Puerto Rico. The Act 154 temporary excise tax expires on December 31, 2027.
AFI / PRIFA	- Infrastructure Financing Authority.
ASC	- Compulsory Liability Insurance, private insurance company.
ASES	Puerto Rico Health Insurance Administration, a public corporation and component unit of the Commonwealth of Puerto Rico.
CINE	- Puerto Rico Cinema Fund, a recipient of certain assigned sales and use tax revenues.
COFINA	- Puerto Rico Sales Tax Financing Corporation.
DTPR	- Department of the Treasury of Puerto Rico also referred to as "Hacienda".
DTPR Collection System	- This is the software system that DTPR uses for collections.
FAM	- Municipal Fund Administration, a recipient of certain assigned sales and use tax revenues.
General Fund Collections	- All gross tax collections received and deposited into the TSA from all Hacienda Collection Posts, through the Hacienda Colecturia Virtual (online), and/or SURI, as well as certain pass-through collections and others.
General Fund	- General Fund (Operating Fund) means the Commonwealth principal operating fund; disbursements from such fund are generally approved through the Commonwealth's annual budgeting process.
Gross Payroll	- Gross Payroll is equal to the sum of: (i) Net Payroll from the DTPR RHUM system; (ii) Other Payroll and (iii) Cash outlays for wage garnishments by Agency.
HTA	- Puerto Rico Highways and Transportation Authority, a public corporation and a component unit of the Commonwealth of Puerto Rico.
Liquidity Plan (LP)	- The Liquidity Plan is the translation of the Certified Fiscal Plan ("CFP") and Certified Budget ("Budget") into a cash flow projection. The TSA Liquidity Plan encompasses all cash flow activity within the TSA Certain cash flow activity is contemplated in the CFP and Budget, but occurs outside the TSA. Cash flow bridges from the TSA to the CFP and Budget have been included to facilitate comparison.
NAP	- NAP, or the Nutrition Assistance Program, also known as PAN, or Programa de Asistencia Nutricional is a federal assistance nutritional program provided by the United States Department of Agriculture (USDA solely to Puerto Rico.
OMB	- The Office of Management and Budget of Puerto Rico.
Other Payroll	- Other Payroll expenses relate to employee withholdings, social security, insurance, and other deductions.
Other State Collections	- Inflows related to various Health Department programs, the State Insurance Fund, the Commissioner of Financial Institutions, interest earned on TSA bank accounts and others.
PayGo	- PayGo - Puerto Rico pension system that is funded through a pay-as-you-go system. Retirement benefits expenses of government employers are paid by the central government and reimbursed by the employers, with such funds received by the TSA.
Plan of Adjustment ("Plan")	- Plan to adjust the liabilities for the Commonwealth of Puerto Rico, the Puerto Rico Public Building Authority, and Employee Retirement System of the Government of Puerto Rico confirmed on 1/18/22 by the US District Court for the District of Puerto Rico under PROMESA.
PREPA	Puerto Rico Electric Power Authority, a public corporation and a component unit of the Commonwealth of Puerto Rico.
PRITA	- Puerto Rico Integrated Transport Authority, a public corporation and component unit of the Commonwealth of Puerto Rico.
PSTBA	- The PSTBA is an amount established under Act 91-2006, as amended, and the Sales Tax Revenue Bond Resolution, as amended, and restated on June 10, 2009 (the "Bond Resolution"), that currently must be received by COFINA from 5.5% of the SUT before the Commonwealth can receive any of the other 5.5% SUT.
Public Corporation	- Public corporations are governmental authorities with autonomous structure separate from the central government administration and with independent treasury functions.
RHUM System	- This is the software system that DTPR uses for payroll.
SIFC	State Insurance Fund Corporation, a public corporation and a component unit of the Commonwealth of Puerto Rico.
Special Revenue Receipts	- Collections made by central government agencies at collection posts for services rendered by the agencies as well as fees, licenses, permits, fines and others.
SURI	- Sistema Unificado de Rentas Internas is the new digital tool of the Department of the Treasury that will allow integration and streamlining of the administration of taxes and revenues and eliminate the complexity of the current systems for the benefit of the Treasury and the taxpayers.
SURI Sweep Account Transfers	- The SURI Sweep Account balance transfers is included as part of the General Fund Collections.
TSA	- Treasury Single Account, the Commonwealth's main operational bank account (concentration account) in which a majority of receipts from Governmental funds are deposited and from which most expenses are disbursed. TSA receipts include tax collections, charges for services, intergovernmental collections, the proceeds of short and long-term debt issuances and amounts held in custody by the Secretary of the Treasury for the benefit of the Commonwealth's fiduciary funds. Only a portion of the revenues received by the TSA is included in the annual General Fund budget presented to the Puerto Rico Legislative Assembly for approval. Other revenues are separately assigned by law to certain agencies or public corporations but still flow through the TSA.

#### Introduction

- Enclosed is the weekly Treasury Single Account ("TSA") cash flow report and supporting schedules with weekly YTD FY2025 actual results compared to the FY2024 actual results.
- TSA is the Commonwealth's main operational bank account (concentration account) in which a majority of receipts from Governmental funds are deposited and from which most expenses are disbursed.
- Receipts in the TSA include tax collections (including revenues assigned to certain public corporations and pledged for the payment of their debt service), charges for services, intergovernmental collections (such as reimbursements from Federal assistance grants), the proceeds of short and long-term debt issuances held in custody by the Secretary of Treasury for the benefit of the Government fiduciary funds, and other receipts. Only a portion of the revenues received by the TSA is included in the annual General Fund budget presented to the Puerto Rico Legislative Assembly for approval. Other revenues are separately assigned by law to certain agencies or public corporations but still flow through the TSA.
- Disbursements from the TSA include payroll and related costs, vendor and operational disbursements (including those reimbursed by Federal assistance grants and funded from Special Revenue Funds), welfare expenditures, capital outlays, debt service payments, required budgetary formulas and appropriation payments, pass-through payments of pledged revenues to certain public corporations, tax refunds, payments of current pension benefits and other disbursements.
- Federal funds related to disaster relief for hurricanes Irma and Maria are deposited in a separate bank account overseen by the Government Authorized Representative ("GAR"). Funds may be transferred to the TSA either: (i) after admissible disbursements (per approved Project Worksheets) have been made or (ii) once supporting documentation for an accrual or related expense are provided to and approved by FEMA. Therefore, FEMA funding may also be received in advance of actual cash disbursement, as payments to vendors may occur subsequent to when the corresponding services are rendered / expenses are recorded.
- Data limitations and commentary:

The government has focused on cash transaction information for which access to reliable, timely, and detailed data is readily available. The government continues to work with DTPR and other parties to access additional reliable data that would help to provide additional detail in the future.

Executive Summary - TSA Cash Flow Actual Results (figures in Millions)

Bank Cash Position \$10,082 Weekly Cash Flow (\$58)

YTD Net Cash Flow (\$66)

Fiscal Year 2025 began on July 1, 2024. The FY25 Liquidity Plan is currently being developed based on the Certified Fiscal Plan, Certified Budget and other inputs. Once the Liquidity Plan is completed, the weekly TSA cash flow report will report actual results against the Liquidity Plan and include all of the detailed supporting receipts and disbursements schedules. In the meantime, an abridged version of the TSA cash flow report will be published weekly with a comparison to the same period from FY24 to help contextualize results.

Puerto Rico Department of Treasury | Hacienda TSA Cash Flow Actual Results for the Week Ended July 26, 2024

	FY25 Actual	FY25 Actual	FY24 Actual	Variance YT
(figures in Millions)	7/26	YTD	YTD	FY25 vs FY2
State Collections				
General fund collections (a)	\$172	\$969	\$882	\$86
Other fund revenues & Pass-throughs (b)	2	10	15	(4)
Special Revenue receipts	5	27	25	2
All Other state collections (c)	19	122	83	38
Subtotal - State collections	\$197	\$1,128	\$1,005	\$122
Federal Fund Receipts				
Medicaid	_		6	(6)
Nutrition Assistance Program All Other Federal Programs	45	249	233	16
All Other Federal Programs	35	259	449	(191)
Other Subtotal - Federal Fund receipts	\$80	\$507	<u>1</u> \$689	(\$182
'	780	\$307	\$005	(\$102)
Balance Sheet Related	4	26	22	163
Paygo charge Other	4	26	32	(6)
Subtotal - Other Inflows	\$4	\$26	\$32	(\$6
Subtotal - Other Inflows	\$4	\$20	<b>\$32</b>	(\$0
Plan of Adjustment Related				
CW Intragovernmental Transfers (d)	_	26	24	2
Other				
Subtotal - Plan Inflows		\$26	\$24	\$2
Total Inflows	\$281	\$1,687	\$1,751	(\$63)
	, -	, ,	. , -	(,
Payroll and Related Costs (e)	/27\	(150)	(220)	74
General fund Federal fund	(27) (0)	(150) (43)	(220) (81)	71 38
Other State fund	(1)	(43)	(10)	1
Subtotal - Payroll and Related Costs	(\$28)	(\$202)	(\$312)	\$110
•	(728)	(3202)	(5312)	Ş110
Operating Disbursements (f)				
General fund	(50)	(175)	(111)	(64)
Federal fund	(67)	(236)	(252)	16
Other State fund	(1)	(21)	(15)	(6
Subtotal - Vendor Disbursements	(\$118)	(\$432)	(\$378)	(\$54)
State-funded Budgetary Transfers				
General Fund	(17)	(266)	(259)	(7)
Other State Fund		(17)	(12)	(5
Subtotal - Appropriations - All Funds	(\$17)	(\$283)	(\$271)	(\$12
Federal Fund Transfers				
Medicaid	(50)	(288)	_	(288)
Nutrition Assistance Program	(74)	(263)	(231)	(32
All other federal fund transfers	(12)	(37)	(53)	16
Subtotal - Federal Fund Transfers	(\$135)	(\$588)	(\$284)	(\$304)
Other Disbursements - All Funds				
Retirement Contributions	(5)	(125)	(223)	98
Tax Refunds & other tax credits (g)	(34)	(123)	(104)	(18
Title III Costs	(1)	(123)	(35)	34
State Cost Share	_			_
Milestone Transfers	-	_	_	_
Custody Account Transfers	_	_	_	_
Other items paid from FY24 Surplus	-	_	-	_
Loans and Notes Transactions	-	_	16	(16
All Other	- '4.0'	- (62.52)	- (62.17)	
Subtotal - Other Disbursements - All Funds	(\$40)	(\$248)	(\$347)	\$98
Plan of Adjustment Related				
Disbursements to Paying Agent	-	_	_	_
Direct Disbursements				
Subtotal - Plan Disbursements	_	_	_	_
Total Outflows	(\$339)	(\$1,754)	(\$1,591)	(\$162)
Net Operating Cash Flow		(\$66)	\$159	
, ,	(\$58)			(\$226)
Bank Cash Position, Beginning	10,140	10,148	8,274	1,87
Bank Cash Position, Ending	\$10,082	\$10,082	\$8,433	\$1,649
Memo: Summary of Accounts	<b>60.005</b>	1		
Operational Reserves (h)	\$8,065 2,017			
Total Bank Cash Position	\$10,082			

7

## **Puerto Rico Department of Treasury | Hacienda**

FY24 TSA Cash Flow Actual Results - Footnotes

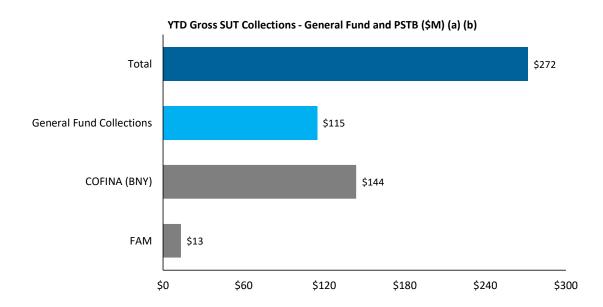
#### Footnotes:

- (a) Represents gross tax collections received and deposited from all Hacienda Collection Posts, through the Hacienda Colecturia Virtual (online) and/or SURI. Additionally, as of the date of this report, the "General Fund Collections" line item includes unreconciled collections due to DTPR transition to collecting various gross tax receipts through SURI system. The SURI Sweep Account balance transfers is included as part of the General Fund Collections.
- (b) These revenues are collected by DTPR and immediately appropriated.
- (c) Inflows related to the State Insurance Fund, the Department of Labor and Human Resources, the Commissioner of Financial Institutions, interest earned on TSA bank accounts and others. As of the date of this report, the TSA has received \$38.2M in interest income in FY25 from earnings on the TSA cash balance.
- (d) Transfer of CRIM portion pursuant to the POA. CRIM shall pay to the Commonwealth amounts collected by CRIM in connection with the 1.03% property tax levied pursuant to Act 83-1991 and which are due and owing to the Commonwealth.
- (e) Represents total gross payroll. Gross payroll includes net payroll disbursed to government employees, cash transfers to the Police Department for payroll costs, and other payroll related costs (employee withholdings, social security, insurance, and other deductions).
- (f) Includes payments to third-party vendors as well as intergovernmental payments to agencies with separate Treasuries.
- (g) Includes Federally Funded Employee Retention Credits.
- (h) Funds are held in a separate bank account outside of the TSA Operational Cash. Some of these funds are not restricted, as defined by the Governmental Accounting Standard Board (GASB), but have been segregated by the Government for the service to the debt and the Disaster Relief Fund, among other purposes.

Sales and Use Tax Collections Summary

#### **Key Takeaways / Notes**

1) The proceeds from the Puerto Rico 10.5% SUT rate are allocated as follows: Of the 10.5%, 5.5% is deposited into a COFINA BNY Mellon account until the PSTBA cap is reached, and 4.5% is deposited into the General Fund. The remaining 0.5% is remitted to FAM.



#### Footnotes

- (a) This schedule reflects gross cash activity and is subject to revision based on periodic reconciliations and accounting adjustments.
- (b) As of July 26, 2024 there is \$41M in SUT collected pending verification and allocation. The verification process includes matching receipts with the appropriate returns and reconciling government account information. Once this process is complete, SUT funds are distributed in accordance with the COFINA Plan of Adjustment based on the ownership of funds and otherwise based on the limits on distributions established therein.

Federal Funds Net Cash Flow Summary (a)

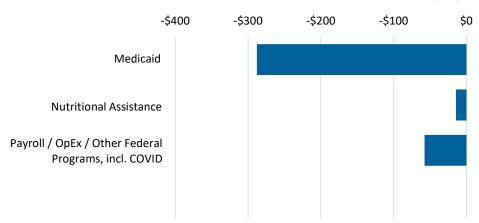
#### **Key Takeaways / Notes**

- Receipts for the Nutritional Assistance Program (NAP) and Medicaid (ASES Pass-through) are received in advance of the subsequent pass-through disbursements. Federal Funds received for Payroll and Vendor Payments are typically reimbursed following disbursement. There may be temporary week to week surplus / (deficit) due to timing differences. These funds are held in a separate account outside of TSA. Some of the measures funded by the accounts are initially paid out through TSA, and later reimbursed from the respective external account.
- As of the date of the report, \$37M related to Coronavirus Relief Fund (CRF) and Coronavirus State and Local Fiscal Recovery Funds were disbursed and reported herein as All Other Federal Funds Transfers.

					N	let Cash
Weekly FF Net Surplus (Deficit)	FF	Inflows	FF	Outflows		Flow
Medicaid (ASES)	\$	-	\$	(50)	\$	(50)
Nutritional Assistance Program (NAP)		45		(74)		(29)
Payroll / OpEx / Other Federal Programs, incl. COVID		35		(79)		(44)
Payroll / Vendor Disbursements / Other Federal Programs		35		(49)		(14)
COVID-19 Federal Funds (CRF & CSFRF)		-		(30)		(30)
Federally Reimbursable Tax Credits		-		-		-
Total	\$	80	\$	(202)	\$	(122)
					$\overline{}$	

YTD Cumulative FF Net Surplus (Deficit)	FF I	Inflows	FF (	Outflows	N	let Cash Flow
Medicaid (ASES)	\$	-	\$	(288)	\$	(288)
Nutritional Assistance Program (NAP)		249		(263)		(14)
Payroll / OpEx / Other Federal Programs, incl. COVID		259		(316)		(57)
Payroll / Vendor Disbursements / Other Federal Programs		259		(279)		(20)
COVID-19 Federal Funds (CRF & CSLFRF)		-		(37)		(37)
Total	\$	507	\$	(867)	\$	(360)

#### YTD Federal Funds Net Cash Flows (\$M)



#### Footnotes

(a) Please note that federal fund classification as represented here is based on the fund classification at the point of transaction. Agencies regularly review cash transactions and make accounting adjustments that result in fund reclassifications.

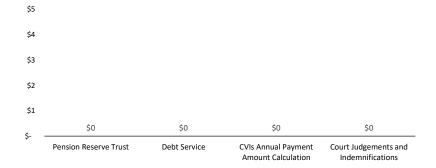
Plan of Adjustment TSA Transfers Summary

#### Key Takeaways / Notes: Plan Disbursements

1) The General Obligation's payment of \$52M corresponding to July 2024 was made on June 28, 2024 (FY2024).

lan-Related TSA Disbursements (\$M)	Actu	ıal YTD
Pension Reserve Trust	\$	-
Debt Service		-
CVIs Annual Payment Amount Calculation		-
Court Judgements and Indemnifications		-
Total .	\$	-

#### Plan-Related TSA Disbursements (\$M)



Schedule A: Central Government - Live Web Portal AP by Payee Type (a) (b) All Agencies

(figures in \$000s)
Continues and Continued...

ID	Agency Name	3rd Party Payables	Intergovernmental Payables	Total
081	Department of Education	\$ 202,842	15,080	\$ 217,922
071	Department of Health	197,726	6,630	204,357
049	Department of Transportation and Public Works	43,805	2	43,807
025	Hacienda (entidad interna - fines de contabilidad)	31,940	8,899	40,838
045	Department of Public Security	17,809	9	17,817
024	Department of the Treasury	17,030	43	17,073
271	Office of Information Technology and Communications	13,010	85	13,094
067	Department of Labor and Human Resources	11,930	105	12,035
241	Administration for Integral Development of Childhood	11,404	-	11,404
127	Administration for Socioeconomic Development of the Famil	10,300	162	10,461
050	Department of Natural and Environmental Resources	8,788	1,512	10,300
014	Environmental Quality Board	8,983	331	9,314
079	Automobile Accident Compensation Administration	-	7,959	7,959
095	Mental Health and Addiction Services Administration	6,612	1,196	7,808
122	Department of the Family	7,199	-	7,199
137	Department of Correction and Rehabilitation	6,790	8	6,797
023	Department of State	6,447	-	6,447
120	Veterans Advocate Office	5,050	2	5,053
038	Department of Justice	4,591	105	4,696
016	Office of Management and Budget	4,342	3	4,345
123	Families and Children Administration	3,943	62	4,005
028	Commonwealth Election Commission	3,961	1	3,963
329	Socio-Economic Development Office	559	3,324	3,883
126	Vocational Rehabilitation Administration	3,221	27	3,248
087	Department of Sports and Recreation	3,079	78	3,157
124	Child Support Administration	2,590	-	2,590
031	General Services Administration	2,587	-	2,587
078	Department of Housing	1,623	893	2,516
311	Gaming Comission	2,422	1	2,423
043	Puerto Rico National Guard	2,380	3	2,383
055	Department of Agriculture	2,306	-	2,306
018	Planning Board	1,672	0	1,672
105	Industrial Commission	1,001	1	1,002
208	Contributions to Municipalities	-	810	810
266	Office of Public Security Affairs	3	804	807
096	Women's Advocate Office	782	0	782
026	Special Appropriations for the Central Government Retireme	739	-	739

Schedule A: Central Government - Live Web Portal AP by Payee Type (a) (b) All Agencies

(figures in \$000s)
Continues and Continued...

ID	Agency Name	3rd Party Payables	Intergovernmental Payables	Total
155	State Historic Preservation Office	678	4	682
152	Elderly and Retired People Advocate Office	537	89	626
143	Office of Protection and Advocacy of Persons with Disabilitie:	372	-	372
220	Correctional Health	290	-	290
022	Office of the Commissioner of Insurance	287	-	287
015	Office of the Governor	264	12	277
242	PPD Central Committee	241	-	241
153	Advocacy for Persons with Disabilities of the Commonwealth	162	44	206
298	Public Service Regulatory Board	158	0	158
030	Office of Administration and Transformation of HR in the Gov	60	-	60
281	Office of the Electoral Comptroller	60	-	60
244	PIP Central Committee	53	-	53
069	Department of Consumer Affairs	52	-	52
231	Health Advocate Office	39	-	39
068	Labor Relations Board	36	-	36
075	Office of the Financial Institutions Commissioner	28	-	28
139	Parole Board	18	3	21
062	Cooperative Development Commission	21	-	21
279	Public Service Appeals Commission	16	-	16
037	Civil Rights Commission	14	-	14
021	Emergency Management and Disaster Administration Agency	7	-	7
060	Citizen's Advocate Office (Ombudsman)	1	0	2
034	Investigation, Prosecution and Appeals Commission	1	0	1
	Other	0	-	0
	Total	\$ 652,861	\$ 48,286	\$ 701,147

#### Footnotes:

- (a) Data presented above represents the Central Government live AP Web Portal repository of third party and intergovernmental invoices by agency, implemented for FY2019. The full transition to managing central government payables through the web portal is not yet complete and therefore the table above may not represent all Central Government AP. Ongoing efforts with the largest agencies to implement the appropriate processes and controls needed to fully transition to the web portal and realize improvements in reporting and efficiency continue as of the date of this report.
- (b) On a go-forward basis, vendors submit invoices for approval through the live AP Web Portal where they are logged electronically, matched with the appropriate purchase order or other relevant documentation, and approved / vouchered at the agency level through the online interface.

Schedule B: Central Government - Live Web Portal AP Aging (a) (b) All Agencies

(figures in \$000s)
Continues and Continued...

071 049 025 045 024 271 067 241 127 050	Department of Education \$  Department of Health  Department of Transportation and Public Works  Hacienda (entidad interna - fines de contabilidad)  Department of Public Security	21,414	\$ 			
049 025 045 024 271 067 241 127 050	Department of Transportation and Public Works Hacienda (entidad interna - fines de contabilidad)		54,565	\$ 29,927	\$ 80,209 \$	217,
025 045 024 271 067 241 127 050	Hacienda (entidad interna - fines de contabilidad)	C 42F	16,833	6,611	159,499	204,
045 024 271 067 241 127 050 014	•	6,435	8,011	3,660	25,701	43,
024 271 067 241 127 050 014	Department of Public Security	14,552	303	2,757	23,227	40,
271 067 241 127 050 014	Department of Fubile Security	3,409	8,452	548	5,408	17,
067 241 127 050 014	Department of the Treasury	15,089	703	377	903	17,0
241 127 050 014	Office of Information Technology and Communications	3,111	3,812	2,350	3,822	13,
127 050 014	Department of Labor and Human Resources	3,449	3,344	1,489	3,753	12,
050 014	Administration for Integral Development of Childhood	1,777	1,895	1,144	6,589	11,
014	Administration for Socioeconomic Development of the Family	4,006	1,477	801	4,177	10,
	Department of Natural and Environmental Resources	1,821	1,413	1,181	5,884	10,
079	Environmental Quality Board	290	243	89	8,693	9,:
	Automobile Accident Compensation Administration	7,959	-	-	-	7,
095	Mental Health and Addiction Services Administration	3,474	1,108	1,362	1,863	7,
122	Department of the Family	2,733	1,662	1,115	1,689	7,
137	Department of Correction and Rehabilitation	2,277	1,345	1,492	1,684	6,
023	Department of State	462	5,834	25	126	6,
120	Veterans Advocate Office	573	40	5	4,434	5,0
038	Department of Justice	3,394	394	238	670	4,
016	Office of Management and Budget	2,597	539	676	534	4,
	Families and Children Administration	1,675	861	238	1,231	4,0
028	Commonwealth Election Commission	492	1,626	663	1,182	3,
329	Socio-Economic Development Office	46	3,485	44	309	3,
	Vocational Rehabilitation Administration	1,644	455	178	972	3,:
087	Department of Sports and Recreation	320	775	1,436	626	3,
	Child Support Administration	784	1,085	198	524	2,
031	General Services Administration	1,218	432	292	645	2,
078	Department of Housing	719	1,041	341	415	2,
311	Gaming Comission	2,171	238	4	10	2,
	Puerto Rico National Guard	472	688	625	598	2,
055	Department of Agriculture	77	279	42	1,908	2,
	Planning Board	232	455	225	760	1,
	Industrial Commission	135	57	51	759	1,0
208	Contributions to Municipalities	-	-	-	810	
	Office of Public Security Affairs	26	1	_	779	
	Women's Advocate Office	577	67	70	68	
026	Special Appropriations for the Central Government Retirement Syste	13	11	14	700	
	State Historic Preservation Office	372	27	254	30	
152	Elderly and Retired People Advocate Office	246	92	31	256	
	Office of Protection and Advocacy of Persons with Disabilities	-	6	332	34	:
	Correctional Health	_	120	3	167	
	Office of the Commissioner of Insurance	174	64	_	49	
	Office of the Governor	137	75	52	12	:
	PPD Central Committee	18	4	58	161	
	Advocacy for Persons with Disabilities of the Commonwealth of Puer	7	41	4	153	
	Public Service Regulatory Board	59	99		0	•
	Office of Administration and Transformation of HR in the Govt.	26	23	_	11	
	Office of the Electoral Comptroller	41	17	_	1	
	PIP Central Committee	53	-	_	_	
	Department of Consumer Affairs	20	8	- 15	10	

Schedule B: Central Government - Live Web Portal AP Aging (a) (b) All Agencies

(figures in \$000s)
Continues and Continued...

ID	Agency Name	0	- 30	31 - 60	61 - 90	Over 90 days	Total
231	Health Advocate Office		34	3	1	1	39
068	Labor Relations Board		36	-	-	0	36
075	Office of the Financial Institutions Commissioner		28	-	-	-	28
139	Parole Board		16	1	-	4	21
062	Cooperative Development Commission		13	8	-	-	21
279	Public Service Appeals Commission		7	7	-	1	16
037	Civil Rights Commission		13	0	-	0	14
021	Emergency Management and Disaster Administration Agency		-	-	-	7	7
060	Citizen's Advocate Office (Ombudsman)		1	-	-	0	2
034	Investigation, Prosecution and Appeals Commission		1	-	0	0	1
	Other		-	0	-	0	0
	Total	\$	163,948 \$	124,125	61,017	\$ 352,056 \$	701,147

#### Footnotes:

- (a) Data presented above represents the Central Government live AP Web Portal repository of third party and intergovernmental invoices by agency, implemented for FY2019. The full transition to managing central government payables through the web portal is not yet complete and therefore the table above may not represent all Central Government AP. Ongoing efforts with the largest agencies to implement the appropriate processes and controls needed to fully transition to the web portal and realize improvements in reporting and efficiency continue as of the date of this report.
- (b) On a go-forward basis, vendors submit invoices for approval through the live AP Web Portal where they are logged electronically, matched with the appropriate purchase order or other relevant documentation, and approved / vouchered at the agency level through the online interface.