





# University of Puerto Rico (UPR)

LIQUIDITY REPORT FOR THE MONTH OF DECEMBER 2019

#### **DISCLAIMER**

This presentation was prepared and is being published by the Puerto Rico Fiscal Agency and Financial Advisory Authority ("AAFAF") as part of its ongoing evaluation of financial matters of the Government of Puerto Rico, its public corporations and instrumentalities (collectively, the "Government"). Government creditors and other third parties should not rely on the information included in this presentation to purchase or sell any security or make any investment decision regarding securities issued by the Government. The amounts shown on this presentation are based on information obtained by AAFAF from governmental instrumentalities and financial institutions as of the dates indicated. AAFAF has not validated all of the information received and, as a result, cannot and does not assume any responsibility for the accuracy of such information. As additional information becomes available, there could be material changes to the information contained herein.

This presentation contains certain "forward-looking" statements and information (including the liquidity projections set forth herein). These forward-looking statements are not guarantees of future performance and involve certain risks, uncertainties, estimates, expectations and assumptions by AAFAF and the Government that are difficult to predict, inherently uncertain and some of which are beyond the control of AAFAF and the Government. Information that subsequently becomes available may have a material impact on the liquidity projections set forth herein.

Certain amounts shown in this presentation are for specific periods or as of specific dates. Cash flows and account balances are expected to change, potentially materially, on a day to day basis based on, among other things, the receipts and disbursements of funds by the Government, which can be affected by a number of factors, including judicial determinations.

Any statement as to the restricted or unrestricted nature of any amounts is preliminary and subject to further analysis.

The amounts shown in this presentation (including those related to the cash receipts, disbursements, accounts receivable, accounts payable and account balances) have not been confirmed through an audit conducted in accordance with generally accepted auditing standards, an examination of internal controls or other attestation or review services in accordance with standards established by the American Institute of Certified Public Accountants or any other organization. Accordingly, none of AAFAF, the Government, and each of their respective officers, directors, employees, agents, attorneys, advisors, members, partners or affiliates (collectively, with AAFAF and the Government, the "Parties") express an opinion or any other form of assurance on the financial or other information contained in this presentation.

The Parties make no representation or warranty, express or implied, to any third party with respect to the information contained in this presentation, and all Parties expressly disclaim any such representations or warranties.

The Parties do not owe or accept any duty or responsibility to any reader or recipient of this presentation, whether in contract or tort, and shall not be liable for or in respect of any loss, damage (including without limitation consequential damages or lost profits) or expense of whatsoever nature of such third party that may be caused by, or alleged to be caused by, the use of this presentation or that is otherwise consequent upon the gaining of access to this document by such third party.

This presentation may contain capitalized terms that are not defined herein, or may contain terms that are discussed in other documents or that are commonly understood. You should make no assumptions about the meaning of capitalized terms that are not defined, and you should consult with AAFAF should clarification be required.

The Parties do not undertake any duty to update the information contained in this presentation.

By receiving this document, the recipient shall be deemed to have acknowledged and agreed to the terms and limitations described in these disclaimers.

# **GLOSSARY**

AAFAF	Puerto Rico Fiscal Agency and Financial Advisory Authority.
A/P	Accounts payable.
A/R	Accounts receivable.
СарЕх	Capital expenditures.
СМ	Conway MacKenzie, Inc.
Component Unit (CU)	Public corporation of the Commonwealth of Puerto Rico.
Contracted Professor	Contracted professors where contracts will not exceed four (4) years
Disaster-Related Disbursements	Expenditures related to the damages caused from hurricanes Irma and Maria.
Disaster-Related Receipts	Federal emergency funds, insurance related to hurricanes Irma and Maria.
DPO (Intergovernmental)	Days Payable Outstanding [Intergovernmental Payables divided by trailing 12 months PayGo Charges plus Facilities/Rent Payments multiplied by 365].
DPO (Third Party)	Days Payable Outstanding [Third Party Payables divided by trailing 12 months Operating Disbursements, not including Payroll Costs, PayGo, Christmas Bonus, or Facilities/Rent Payments multiplied by 365].
DSO (Intergovernmental)	Days Sales Outstanding [Intergovernmental Receivables divided by trailing 12 months Intergovernmental Receipts multiplied by 365].
DSO (Third Party)	Days Sales Outstanding [Third Party Receivables divided by trailing 12 months Third Party Receipts multiplied by 365].
DTPR, Hacienda	Puerto Rico Department of Treasury.
FEMA	Federal Emergency Management Agency coordinates the federal government's role in preparing for, preventing, mitigating the effects of, responding to, and recovering from all domestic disasters, whether natural or man-made, including acts of terror.
FOMB	Financial Oversight and Management Board of Puerto Rico.
General Fund	The Commonwealth's principal operating fund.
Intergovernmental Receipts	General fund appropriations to and funds transferred between public corporations and municipalities.
Liquidity Plan (LP)	UPR Liquidity Plan (The Liquidity Plan) is the translation of the Fiscal Year 2020 UPR Budget into a cash flow forecast, updated adjusted for seasonality of cash receipts and disbursements.
OCFO	The office of the Chief Financial Officer of Puerto Rico.
Operating Disbursements	Includes payroll and related costs, material and supplies, purchased services, professional services, donations, subsidies, transportation expenses, media ads, and other operating payments.
Operating Receipts	Revenues collected from operations.
Part-time Appointees	Fixed-term appointments granted to cover a position, or an unregulated position that entails the provision of services through an irregular schedule, depending on their classification as teaching staff or non-teaching staff. The permanence to the employees of the University of Puerto Rico is guaranteed.
Permanent Appointees	Appointments granted to cover a position, or regular position approved in the budget, after the incumbent has satisfactorily complied the period of probationary work.
Probationary Appointees	Appointments initially granted to cover a position, or a position approved in the budget for a fixed duration in accordance with the provisions of the General Rules of UPR. During the appointment period, the appointee will be subjected to evaluation to determine, if at the end of the probationary period, he/she will be retained for a permanent appointment.
PROMESA	The Puerto Rico Oversight, Management, and Economic Stability Act (PROMESA) is a 2016 US federal law that established an oversight board, a process for restructuring debt, and expedited procedures for approving critical infrastructure projects in order to combat the Puerto Rican government-debt crisis.

Special Appointees	Appointments granted to cover a position, or position paid with funds of extra university origin, whose recurrence is not guaranteed. The University authorities may consider the experience acquired by employees with this type of appointment, if they happen to occupy regular positions.
Substitute Appointees	Appointments granted to university staff for a period not greater than twelve (12) months, to provisionally cover a position or regular position approved in the budget, while the incumbent in ownership thereof is in use of the license. This appointment must not be the prelude to a probationary or permanent appointment, unless this is achieved through the regular procedure that establishes the General Rules of UPR.
Temporary Appointees	Appointments granted to cover a non-regular position or positions, which get approved for a fixed period no longer than twelve (12) months to meet the needs of special services, such as unforeseen and occasional increases in the volume of the work.
Trust Position	Appointments that extend to university personnel denominated of trust in Chapter VIII, Article 71 of the General Rules of UPR. The positions of trust will be of free selection and removal in regard to the positions or posts thus classified; but will retain the rights acquired by virtue of some previous regular appointment in the System.
UPR	University of Puerto Rico, a public corporation and a component unit of the Commonwealth of Puerto Rico. UPR consists of 11 campuses: Medical Sciences, Aguadilla, Arecibo, Bayamón, Carolina, Cayey, Humacao, Mayagüez, Ponce, Río Piedras, and Utuado.

#### **INTRODUCTION**

AAFAF has been compiling financial information from selected public corporations of the Commonwealth of Puerto Rico that are component units ("CU") for financial reporting purposes, as part of AAFAF's evaluation of the liquidity of the Government of Puerto Rico and its public corporations.

This report is for the month of December 2019 of FY20, and presents information with respect to the University of Puerto Rico (UPR). UPR prepared its Fiscal Year 2020 ("FY20") Liquidity Plan in September of 2019, using the FOMB certified budget as the baseline for liquidity planning. For FY20, a forecast is provided that takes into consideration timing and seasonality of cash inflows and outflows, based on conversations with UPR finance and accounting management, and based on observations for historical FY18 and FY19 actual cash flow data.

The forecast contains projections of cash receipts (which include revenues collected from operations; intergovernmental receipts – general fund appropriations and other transfers from Central Government and public corporations; disaster relief receipts – federal funds, insurance proceeds related to Hurricanes Irma and Maria, and other federal funds), and cash disbursements (which include operating payments – e.g. payroll and related costs, purchased services, professional services, transportation expenses, disaster relief disbursements – e.g. expenditures related to the damages caused from Hurricanes Irma and Maria), and CapEx. This cash flow information is included in section "A" of this report.

UPR is also expected to report monthly headcount figures in order to monitor changes in staff levels and their actual and projected effects on payroll costs. This information is presented in the document under section "B".

A full year FY20 Sources and Uses of Funds is provided to allow readers to bridge the beginning cash balance as of July 1, 2019 and forecasted ending cash at June 30, 2020. This information is presented in the document under section "C".

This report also contains pertinent working capital information for UPR. Where available, UPR has provided information on Accounts Payable and Accounts Receivable. Figures are unaudited and subject to change. This information is presented in the document under section "D".

The report contains three Appendix items. The first Appendix is the cash flow template 'Actual vs Liquidity Plan' for the month of December 2019 of FY20 figures and variances. The second Appendix is the headcount detail, which is based on information provided by UPR management. The third of these Appendix items is a cash reconciliation. A bridge is provided between the actual cash data provided by UPR as of December 31, 2019 and the December 2019 AAFAF reported figures represented in the "Summary of Bank Account Balances for the Government of Puerto Rico and its Instrumentalities".

# **TABLE OF CONTENTS**

Executive Summary	7
University of Puerto Rico ("UPR") Liquidity Report	8-9
Appendix A: Cash Flow template: Actual vs Liquidity Plan	10
Appendix B: Headcount Summary	11-13
Appendix C: Reconciliation between UPR reported figures and Bank Account Balances Report	14

# **EXECUTIVE SUMMARY – OPERATING LIQUIDITY AS OF DECEMBER 2019**

COMPONENT UNIT	HIGHLIGHTS	FY20 BEGINNING BALANCE	12/31/19 ACTUAL ENDING BALANCE	FY20 FORECAST YEAR-END BALANCE
University of Puerto Rico (UPR)	Through December-2019, UPR experienced negative net cash flow of \$26.4M (after debt service) and ended the month with a cash balance of \$286.9M. The forecasted decrease in cash for the rest of the year is mostly due to incremental pension expenses for which there is no identified revenue source.	313.3	286.9	228.5

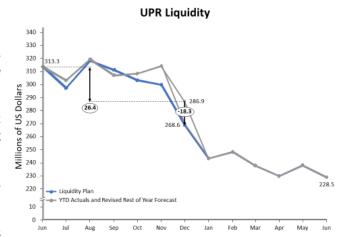
#### I. UNIVERSITY OF PUERTO RICO ("UPR")

**Primary Business Activity:** UPR is a state-supported university system created by the Law No. 1 of January 20, 1966, "Law of the University of Puerto Rico" ("Act No. 1"), as amended. UPR is responsible for serving the people of Puerto Rico to contribute to the development and enjoyment of the fundamental, ethical, and aesthetic values of Puerto Rican culture by providing high-quality education and creating new knowledge through research and exploration of the Arts, Sciences, and Technology.

**Key Takeaways:** Through December-19, UPR experienced negative \$26.4M in net cash flow and ended the month of December with a cash balance of \$286.9M. However, UPR has a positive net cash flow variance after debt service of \$18.3M compared to forecast driven by lower than projected disbursements in payroll, pension, scholarships and donations and capex; positive variances are partially offset by negative variances in federal fund receipts and vendor disbursements.

#### A. FY20 Operating Liquidity - Actuals and FY20 Liquidity Plan

- 1. \$18.3M FY20 actuals vs. Liquidity Plan YTD actuals:
  - \$23.2M lower than projected scholarship and donations driven by deferred disbursements; expected to reverse during FY20.
  - \$20.2M lower than projected disbursements in capex expenditures driven by a timing variance in projects being initiated.
  - c. \$44.3M lower than project pension disbursements which is timing related and expected to reverse in the next months.
  - d. \$2.5M mainly due to lower PREPA payments which are is timing related and expected to reverse in the next months




- e. (\$30.7M) timing variance in federal fund receipts mostly to due to seasonality that will be probably reverse in the next months.
- f. (\$31.5M) negative variance which is most likely permanent driven by higher than projected vendor disbursements for prior year supplier payables.
- g. (\$7.1M) higher than projected payroll disbursements. (\$8.8M) relates to payroll, and \$1.7M relates to medical plan outflows. Both are most likely permanent due to attrition assumptions used in the budgeting process.
- h. (\$2.7M) net variance in remaining receipts/disbursements, primarily driven by lower than expected funds for Tuition caused by collections the University may not receive in FY20. Tuition variance is partially offset by higher than expected collections in campus-generated inflows and other receipts.

#### B. Headcount / Payroll

- 1. Headcount FTEs: Increased from 10,400 to 10,646 (or 246) from Jun-19 to Dec-19. Increase in headcounts are due to normal seasonality.
  - a. By campus: Increase in headcount is primarily due to Increases at the Rio Piedras (+356), Bayamon (+66), Cayey (+22) and Ciencias Medicas (+13).

By category: Increase in headcount is primarily due to increases in temporary (+226), part-time (+168), and special teachers (+149), partially offset by decreases in permanent (-205), and contracted teacher (-75).

2. Payroll: Disbursements through Dec-19 were \$330.4M, slightly higher than forecast driven by permanent variances in payroll.

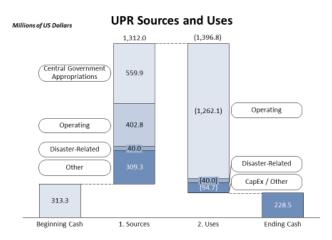


 $<sup>^{1}</sup>$  Appendix includes reconciliation between AAFAF reported cash figures and the figures in this report.

#### I. UNIVERSITY OF PUERTO RICO ("UPR") (Continued)

#### C. Full Year FY20 Sources and Uses of Funds

- 1. Sources \$1,311.9M:
  - a. \$559.9M in General Fund appropriations from the central government.
  - b. Operating receipts total \$402.8M, comprised of \$179.4M in tuition receipts, \$158.0M in campus-generated inflows, \$65.3M in slot machine revenues remitted to UPR from Tourism.
  - c. Disaster-related receipts of \$40.0M are a result of anticipated funding from FEMA. Inflows are completely offset by \$40.0M in projected outflows.



Note: Beginning and ending cash as presented in Section A.

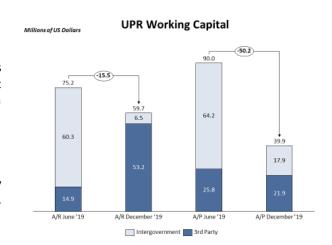
- d. Federal funds received for federally supported UPR projects and programs total \$309.8M.
- 2. Uses (\$1,396.8M):
  - a. Total operating disbursement (\$1,262.1M), driven by gross payroll and pension disbursements of (\$796.0M), scholarships and donations of (\$230.7M), vendor payments to PREPA (\$35.3M), and all other vendor payments (\$200.0M).
  - b. Projected pass-through outflows of FEMA funds (\$40.0M), total capital expenditures and total debt service of (\$94.7M) (\$46.5M, \$48.2M, respectively).

#### D. Accounts Receivable / Accounts Payable<sup>2</sup>

- 1. Accounts Receivable:
  - a. \$15.5M decrease from Jun-19 to Dec-19, driven by collections from the Commonwealth, ASEM and Federal Government receivable accounts and partially offset by an increase in Student Tuition and Other Fees receivable accounts.

#### 2. Accounts Payable:

 a. (\$50.2M) decrease from Jun-19 to Dec-19 primarily driven by \$46.3M pay-down in prior year intergovernmental payables, and \$4.9M pay-down in supplier payables.



#### 3. Working Capital:

a. The change in net working capital through Dec-19 was a \$34.7M use of cash due to the above changes.

<sup>&</sup>lt;sup>2</sup> Figures are unaudited and subject to change.

#### APPENDIX A: CASH FLOW TEMPLATE: ACTUAL vs LP

	•	Actual		LP	V	ariance		Actual		LP	v	ariance
(figures in \$000's)		Dec-19		Dec-19		Dec-19		YTD		YTD		YTD
Central Government Appropriations: TSA General Fund Appropriation (net measures)	\$	40,592	\$	40,715	\$	(122)	\$	243,553	ć	244,287	\$	(735)
TSA General Fund Appropriation (Resoluciones Conjuntas)	Ş	2,439	Ş	2,439	\$	(0)	\$	14,636	\$ \$	14,637	\$	(0)
Other Appropriations	\$	2,458	\$	2,458	\$	(0)	\$	14,750	\$	14,750	\$	(0)
Total Central Government Appropriations		45,490	\$	45,612	\$	(123)	\$	272,939	\$	273,674	\$	(735)
	Ψ.	.5,.50	Ÿ	.5,012	,	(123)	,	2,2,555	Ψ.	275,67	,	(,,,,
Operating Receipts: PR Slot Machine Receipts (Law 36)	\$	5,193	\$	5,444	\$	(251)	\$	32,171	\$	32,666	\$	(495)
Tuition	Y	381	Ų	165	1	216	y	82,644	Y	91,188	7	(8,544)
Law 44 Scholarships		-		105		-		1,176		51,100		1,176
Campus-generated inflows & Other Receipts		9,663		7,234		2,429		80,656		74,379		6,277
Total Operating Receipts	\$	15,237	\$	12,843	\$	2,394	\$	196,647	\$	198,232	\$	(1,585)
Other Receipts:												
Total Federal Fund Receipts	\$	14,963	\$	17,399	\$	(2,436)	\$	131,720	\$	162,390	\$	(30,670)
Total Other Receipts	<u> </u>	14,963	\$	17,399	\$	(2,436)	\$	131,720	\$	162,390	\$	(30,670)
Disaster Relief Receipts:						•						
Insurance Proceeds	\$	20	\$	-	\$	20	\$	165	\$	_	\$	165
FEMA Receipts	Ψ.	-	~	-	*	-	_	-	~	-	_	-
Other Federal Programs		-		-		-		-		-		-
Total Disaster Relief Receipts	\$	20	\$	-	\$	20	\$	165	\$	-	\$	165
Total Receipts	\$	75,710	\$	75,854	\$	(145)	\$	601,471	\$	634,296	\$	(32,825)
Operating Disbursements:												
Payroll and Related Costs		(57,444)		(57,886)		442		(302,067)		(293,198)		(8,869)
Medical Plan		(4,816)		(5,002)		186		(28,285)		(30,013)		1,728
Total Payroll & Other Payroll Related Disbursements	\$	(62,260)	\$	(62,888)	\$	628	\$	(330,352)	\$	(323,210)	\$	(7,142)
Scholarships and Donations	\$	(2,798)	\$	(2,860)		63	\$	(87,067)	\$	(110,279)		23,212
Vendor Disbursements - PREPA	*	(3,432)	,	(2,944)		(488)	,	(15,097)	*	(17,667)		2,570
Vendor Disbursements - All Other		(24,376)		(16,670)		(7,706)		(131,475)		(100,020)		(31,455)
Total Operating Disbursements	\$	(30,605)	\$	(22,475)	\$	(8,131)	\$	(233,639)	\$	(227,965)	\$	(5,674)
4)								4				
Pension Payments (a)		(5,225)	_	(13,408)	l	8,183	l <u></u>	(36,166)		(80,450)	l <u> </u>	44,284
Total Pensions Disbursements	\$	(5,225)	\$	(13,408)	\$	8,183	\$	(36,166)	\$	(80,450)	\$	44,284
Disaster Relief Disbursements												
FEMA Supported Projects	\$	-	\$	-	\$	_	\$	-	\$	-	\$	-
Other Federally Supported Projects		-		-		-		-		-		-
Insurance Supported Projects		-						-				
Total Disaster-related Disbursements	\$	-	\$	-	\$	-	\$	-	\$	-	\$	-
Total Capital Expenditures & Equipment	\$	(396)	\$	(3,871)	\$	3,474	\$	(3,006)	\$	(23,224)	\$	20,218
Total Disbursements (before Debt Service)		(98,487)	\$	(102,642)	\$	4,155	\$	(603,163)	\$	(654,850)	\$	51,687
Net Cash Flow (before Debt Service)	\$	(22,777)	\$	(26,787)	\$	4,010	\$	(1,692)	\$	(20,554)	\$	18,862
Beginning Cash Balance	Ś	334,378	\$	319,526	Ś	14,851	\$	313,292	\$	313,292	\$	(0)
Net Cash Flow (before debt service)	Ţ	(22,777)	ڔ	(26,787)	۲	4,010	٠	(1,692)	ڔ	(20,554)	٠	18,862
Ending Bank Cash Balance (before Debt Service)	\$	311,600	\$	292,739	\$	18,861	\$	311,600	\$	292,739	\$	18,861
Debt-Related Disbursements:	•	•	•	*	'	-		•	•	*		-
Debt-Reigned Disbursements.  Debt Payments	\$	(4,125)	\$	(4,021)	\$	(104)	\$	(24,704)	\$	(24,126)	\$	(578)
Interest	Ţ	(4,123)	Y	(-,021)		-	,	(24,704)	ų	(Z-7,120) -	,	(370)
Total Debt Related Disbursements	\$	(4,125)	\$	(4,021)	\$	(104)	\$	(24,704)	\$	(24,126)	\$	(578)
Total Disbursements	\$	(102,612)	\$	(106,663)	\$	4,051	\$	(627,867)	\$	(678,976)	\$	51,109
Net Cash Flow (After Debt Service)	\$	(26,902)	\$	(30,808)	\$	3,906	\$	(26,396)	\$	(44,680)	\$	18,283
Beginning Cash Balance (after Debt Service)	\$	313,798	\$	299,421	\$	14,377	\$	313,292	\$	313,292	\$	(0)
Total Net Cash Flow	т	(26,902)	7	(30,808)	*	3,906	, T	(26,396)	7	(44,680)	,	18,283
Ending Bank Cash Balance (after Debt Service)	\$	286,896	\$	268,613	\$	18,283	\$	286,896	\$	268,613	\$	18,283
Ending Bank Cash Balance (after Debt Service)	\$	286,896	\$	268,613	\$	18,283	\$	286,896	\$	268,613	\$	18,283

<sup>(</sup>a) Pension disbursements are defined as employer contributions solely.

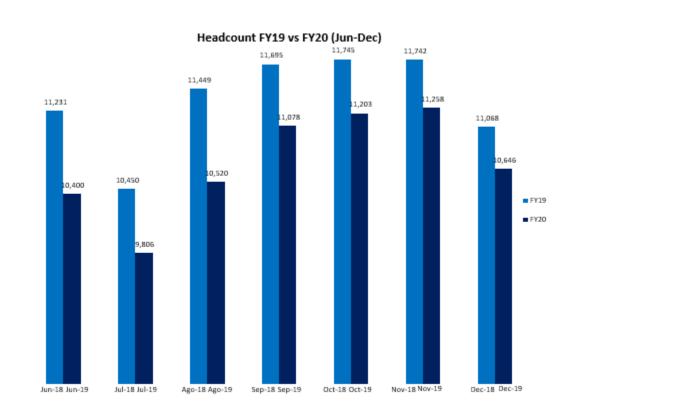
# APPENDIX A (CONT.): CASH FLOW TEMPLATE: ACTUAL VS LP Q1 AND Q2

•	•	Actual		LP		Actual		LP		Actual		LP	v	ariance
(figures in \$000's)	_	Q1		Q1		Q2		Q2		YTD		YTD		YTD
Control Consumers to Assessment States														
Central Government Appropriations: TSA General Fund Appropriation (net measures)	\$	121,776	\$	122,144	\$	121,776	\$	122,144	\$	243,553	\$	244,287	\$	(735)
TSA General Fund Appropriation (Resoluciones Conjuntas)	Y	7,318	7	7,318	Y	7,318	Y	7,318	7	14,636	Y	14,637	,	- (733)
Other Appropriations		7,375		7,375		7,375		7,375		14,750		14,750		(0)
Total Central Government Appropriations	\$	136,469	\$	136,837	\$	136,469	\$	136,837	\$	272,939	\$	273,674	\$	(735)
Operating Receipts:														
PR Slot Machine Receipts (Law 36)	\$	16,570	\$	16,333	\$	15,601	\$	16,333	\$	32,171	\$	32,666	\$	(495)
Tuition		60,501		65,848		22,143		25,339		82,644		91,188		(8,544)
Law 44 Scholarships		708		-		468		-		1,176		-		1,176
Campus-generated inflows & Other Receipts		35,285		37,372		45,372		37,007		80,656		74,379	l	6,277
Total Operating Receipts	\$	113,063	\$	119,553	\$	83,584	\$	78,679	\$	196,647	\$	198,232	\$	(1,585)
Other Receipts:														
Total Federal Fund Receipts	. \$	74,973	\$	96,661	\$	56,747	\$	65,729	\$	131,720	\$	162,390	\$	(30,670)
Total Other Receipts	\$	74,973	\$	96,661	\$	56,747	\$	65,729	\$	131,720	\$	162,390	\$	(30,670)
Disaster Relief Receipts:														
Insurance Proceeds	\$	97	\$	-	\$	69	\$	-	\$	165	\$	-	\$	165
FEMA Receipts		-		-		-		-		-		-		-
Other Federal Programs  Total Disactor Police Programs	\$	97	\$	-	\$	69	\$	-	\$	165	\$		\$	165
Total Disaster Relief Receipts														
Total Receipts	\$	324,602	\$	353,051	\$	276,869	\$	281,245	\$	601,471	\$	634,296	\$	(32 <i>,</i> 825)
Operating Disbursements:														
Payroll and Related Costs	\$	(144,501)	\$	(137,231)	\$	(157,566)	\$	(155,967)	\$	(302,067)	\$	(293,198)	\$	(8,869)
Medical Plan		(15,323)		(15,006)	_	(12,962)		(15,006)		(28,285)		(30,013)	l —	1,728
Total Payroll & Other Payroll Related Disbursements	\$	(159,824)	\$	(152,237)	\$	(170,528)	\$	(170,973)	\$	(330,352)	\$	(323,210)	\$	(7,142)
Scholarships and Donations	\$	(70,538)	\$	(80,633)	\$	(16,529)	\$	(29,646)	\$	(87,067)	\$	(110,279)	\$	23,212
Vendor Disbursements - PREPA		(6,697)		(8,833)		(8,400)		(8,833)		(15,097)		(17,667)		2,570
Vendor Disbursements - All Other		(65,194) (142,428)	_	(50,010)	_	(66,281)	_	(50,010)	_	(131,475)	_	(100,020)	_	(31,455)
Total Operating Disbursements	\$	(142,428)	Þ	(139,476)	Þ	(91,211)	Þ	(88,489)	Þ	(233,639)	Þ	(227,965)	\$	(5,674)
Pension Payments <sup>(a)</sup>	\$	(15,444)	\$	(40,225)	\$	(20,722)	Ś	(40,225)	Ś	(36,166)	\$	(80,450)	\$	44,284
Total Pensions Disbursements	_ <u> </u>	(15,444)	\$	(40,225)	\$	(20,722)		(40,225)	_	(36,166)	_	(80,450)	Ś	44,284
	•	(==,,	•	(10,==0,	•	(//	•	(,,	•	(,,	*	(00).00)	,	,
Disaster Relief Disbursements														
FEMA Supported Projects	\$	-	\$	-	\$	-	\$	-	\$	-	\$	-	\$	-
Other Federally Supported Projects		-		-		-		-		-		-		-
Insurance Supported Projects		-	_	-	_	-	_	-	_	-	_			
Total Disaster-related Disbursements	\$	-	\$	-	\$	-	\$	-	\$	-	\$	-	\$	-
Total Capital Expenditures & Equipment		(1,239)	\$	(11,612)		(1,767)	\$	(11,612)	\$	(3,006)	\$	(23,224)	\$	20,218
Total Disbursements (before Debt Service)	\$	(318,935)	\$	(343,550)	\$	(284,227)	\$	(311,300)	\$	(603,163)	\$	(654,850)	\$	51,687
Net Cash Flow (before Debt Service)	\$	5,667	\$	9,501	\$	(7,358)	\$	(30,054)	\$	(1,692)	\$	(20,554)	\$	18,862
Beginning Cash Balance	\$	313,292	\$	313,292	\$	318,959	\$	322,793	Ġ	313,292		313,292	\$	
Net Cash Flow (before debt service)	Ų	5,667	Ţ	9,501	Ţ	(7,358)	Ţ	(30,054)	Ţ	(1,692)	Ų	(20,554)	7	18,862
Ending Bank Cash Balance (before Debt Service)	<u> </u>	318,959	Ġ	322,793	\$	311,600	Ġ	292,738	Ġ	311,600	Ġ	292,738	\$	18,862
	Y	310,333	,	322,733	Ţ	311,000	Ţ	232,730	Ţ	311,000	Ţ	232,730	,	10,002
Debt-Related Disbursements:	ć	(12.275)	,	(12.002)	ć	(12.220)	ć	(12.002)	Ļ	(24.704)	ć	(24.126)	۲,	(570)
Debt Payments Interest	\$	(12,375)	ş	(12,063)	Ş	(12,329)	Ş	(12,063)	۶	(24,704)	ş	(24,126)	\$	(578)
Total Debt Related Disbursements	\$	(12,375)	\$	(12,063)	\$	(12,329)	\$	(12,063)	\$	(24,704)	\$	(24,126)	\$	(578)
Total Disbursements	_ <del>,</del>	(331,310)		(355,613)		(296,557)		(323,363)		(627,867)		(678,976)	\$	51,109
Net Cash Flow (After Debt Service)														
,	\$	(6,709)		(2,562)		(19,688)		(42,117)		(26,396)		(44,680)	\$	18,284
Beginning Cash Balance (after Debt Service)	\$	313,292	\$	313,292	\$	306,583	\$	310,730	\$	313,292	\$	313,292	\$	(0)
Total Net Cash Flow		(6,709)		(2,562)		(19,688)		(42,117)		(26,396)		(44,680)	l	18,284
Ending Bank Cash Balance (after Debt Service)	\$	306,583	\$	310,730	\$	286,896	\$	268,613	\$	286,896	\$	268,613	\$	18,283

<sup>(</sup>a) Pension disbursements are defined as employer contributions solely.

### APPENDIX B: HEADCOUNT SUMMARY FOR UPR BY DEPARTMENT, CAMPUS AND CATEGORY

	Jun-19	Jul-19	Aug-19	Sep-19	Oct-19	Nov-19	Dec-19	Jan-20	Feb-20	Mar-20	Apr-20	May-20	Jun-20
Breakdown by employee category		Ju. 25	7146 25	- CCP 25				54 20			p. =0	, 20	
Permanent	5,986	5,853	5,827	5,810	5,796	5,795	5,781						
Special	1,664	1,823	1,777	1,793	1,809	1,830	1,813						
Trust	841	821	837	843	845	848	850						
Part-time	629	294	557	920	996	1,008	797						
Contracted Teachers	242	82	329	421	444	444	167						
Probationary	379	335	334	328	322	324	320						
Temporary	196	199	422	500	513	509	422						
Substitute	208	162	169	175	174	173	169						
All other	256	237	268	288	304	327	327						
Total	10,401	9,806	10,520	11,078	11,203	11,258	10,646						
	Jun-19	Jul-19	Aug-19	Sep-19	Oct-19	Nov-19	Dec-19	Jan-20	Feb-20	Mar-20	Apr-20	May-20	Jun-20
Breakdown by Depart. and Campus													
Junta de Gobierno	70	67	72	73	73	71	70						
Administracion Central	303	290	289	284	289	287	277						
Universitario de Rio Piedras	2,275	2,104	2,312	2,558	2,634	2,645	2,631						
Universitario Mayaguez	2,400	2,348	2,399	2,435	2,447	2,462	2,369						
Ciencias Medicas	2,423	2,347	2,377	2,398	2,410	2,434	2,436						
Cayey	433	395	438	456	463	463	455						
Humacao	493	462	520	562	579	584	485						
Aguadilla	280	269	322	361	361	360	275						
Utuado	190	176	202	205	202	201	172						
Carolina	395	314	302	397	396	389	300						
Arecibo	435	392	452	483	478	486	414						
Ponce	309	284	390	408	409	415	302						
Bayamon	394	358	445	458	462	461	460						
Total	10,400	9,806	10,520	11,078	11,203	11,258	10,646						



# APPENDIX B: HEADCOUNT SUMMARY FOR UPR BY DEPARTMENT, CAMPUS AND CATEGORY (Continues)

Personation					6 40	0.140	N. 40	D 40		** **			
Tomognoy         3         3         3         3         3         2         2         c	Junta de Gobierno	Jun-19	Jul-19	Aug-19	Sep-19	Oct-19	Nov-19	Dec-19	Jan-20 Feb-20	Mar-20	Apr-20	May-20	Jun-20
Personance   1													
Persistations	Temporary	3	3	3	3	3	2	2					
Positionary   1	Especial	5	5	8	8	8	8	8					
Second	Permanent	45	43	43	44	44	43	42					
Marie	Probationary	2	2	2	1	1	1	1					
Marie	Substitute	5	5	5	5	5	5	5					
Marie   Mari		_		1		1							
Triat		70	67										
Treat													
Centrolational Function	Administracion Central		Jul-19	Aug-19		Oct-19	Nov-19	Dec-19	Jan-20 Feb-20	Mar-20	Apr-20	May-20	Jun-20
Personanert								56					
Permanenter 173   188   710   187   717   171   187								- 20					
Possibilities													
Substitute													
Tempolary   1	· · · · · · · · · · · · · · · · · · ·				3			3					
Mariente	Part-time	10	6	6	6	6	6	6					
Memorisarion Central   Mail		5	5	5	5	5	5	5					
Procession of the Control of Tender   1968	_												
Trust 156 152 158 159 159 159 159 159 159 159 159 159 159	Administracion Central	303	290	289	284	289	287	277					
Contractor   Final Property   Contractor	Universitario de Rio Piedras	Jun-19	Jul-19	Aug-19	Sep-19	Oct-19	Nov-19	Dec-19	Jan-20 Feb-20	Mar-20	Apr-20	May-20	Jun-20
Promiser													
Permanent         1,500         3,546         3,546         3,546         6         6         6         6         6         6         6         78         5.85         1.83         5.85         1.83         2.84         2.94         9.86         3.88         2.88													
Poblishith													
Substitute         123         90         91         4 94         96         94         98         98         98         78													
Part-time   63   30   124   291   322   322   317   720	· · · · · · · · · · · · · · · · · · ·												
Mineritation de Rio Piedras   2,275   2,104   2,312   2,258   2,634   2,635   2,635   2,634   2,635   2,634   2,635   2,634   2,635   2,634   2,635   2,634   2,635   2,634   2,635   2,634   2,635   2,634   2,635													
	Temporary	104	122	236	290	301	297	290					
Trust				-	-	-	-	-					
Trust 118 114 115 117 117 117 115 115 117 117 117 115 115	Universitario de Rio Piedras	2,275	2,104	2,312	2,558	2,634	2,645	2,631					
Centaced Teachers	Universitario Mayaguez	Jun-19	Jul-19	Aug-19	Sep-19	Oct-19	Nov-19	Dec-19	Jan-20 Feb-20	Mar-20	Apr-20	May-20	Jun-20
Expecial   368	Trust	118	114	115		117	117	115					
Permanent   1,585   1,577   1,567   1,558   1,558   1,560   1,555   1,555   1,555													
Probationary         77         55         57         57         53         53         52         Seed of the part	•												
Part-time													
Part-lime   143   143   149   79   112   131   134   102   135   136	•												
Milother   10													
Ciencias Medicas   Jun-19   Jul-19   Aug-19   Sep-19   Oct-19   Nov-19   Dec-19   Jan-20   Feb-20   Mair-20   Apr-20   May-20   Jun-20	Temporary	4	2	47	57	59	59	11					
Ciencias Medicas         Jun-19         Jul-19         Aug-19         Sep-19         Oct-19         Nov-19         Dec-19         Jan-20         Feb-20         Mar-20         Apr-20         May-20         Jun-10           All Other         68         68         68         68         72         89         90           All Other         24         23         37         40         44         46         47           Trust         232         229         228         227         225         225         227           Contracted Teachers         30         118         27         31         31         32         31           Especial         1,046         1,038         1,036         1,048         1,053         1,052         5         227         25         227         231         1,052         5         1,052         5         1,052         5         1,052         5         1,052         5         1,052         5         1,052         1,052         5         1,052         1,052         1,052         1,052         1,052         1,052         1,052         1,052         1,052         1,052         1,052         1,052         1,052         1,052			-	-	-	-	-	-					
All Other 68 68 68 68 68 72 89 90 All Other 24 23 37 40 44 46 47 Trust 232 229 228 227 225 225 Contracted Teachers 30 18 27 31 31 32 31 Especial 1,046 1,038 1,036 1,043 1,048 1,053 1,052 Permanent 664 636 638 638 641 639 638 Probationary 104 100 97 95 90 89 89 Substitute 2 2 2 2 2 1 1 1 1 Part-time 183 175 181 188 191 193 194 Temporary 26 23 22 22 21 21 All Other 44 - 1 2,377 2,338 2,410 2,434 2,436  Cincias Medicas 2,423 2,347 2,377 2,338 2,410 2,434 2,436  Trust 37 35 36 35 38 38 39 Contracted Teachers 18 5 48 551 551 552 47 Permanent 295 293 292 289 285 284 283 Probationary 2 3 19 18 20 20 20 21 21 Substitute 19 18 18 18 19 19 19 19 Part-time 6 2 3 3 12 177 19 18 Part-time 6 2 3 3 12 177 19 18 Part-time 6 2 3 3 12 177 19 18 Part-time 6 2 3 3 12 177 19 18 Part-time 6 2 3 3 12 177 19 18 Part-time 6 2 7 2 1 24 26 28 26 24 All Other 4 4 - 1 1 1 1 1 1 1 1 1 1 1 1 1 1 1 1 1	Universitario Mayaguez	2,400	2,348	2,399	2,435	2,447	2,462	2,369					
All Other 24 23 37 40 44 46 47  Trust 232 229 228 227 225 225 227  Especial 1,046 1,038 1,036 1,043 1,048 1,053 1,052  Permanent 664 636 638 638 641 639 638  Probationary 104 100 97 95 90 89 89  Probationary 104 100 97 95 90 89 89  Substitute 2 2 2 2 2 2 2 1 1 1  Part-time 183 175 181 188 191 193 194  Temporary 26 23 22 22 22 21 21  All Other 44	Ciencias Medicas	Jun-19	Jul-19	Aug-19	Sep-19	Oct-19	Nov-19	Dec-19	Jan-20 Feb-20	Mar-20	Apr-20	May-20	Jun-20
Trust         232         229         228         227         31         31         32         31           Contracted Teachers         30         18         27         31         31         32         31           Especial         1,046         1,038         1,036         1,048         1,038         1,052           Permanent         664         636         638         638         641         639         638           Probationary         104         100         97         95         90         89         89           Substitute         2         2         2         1         1         1         1           Part-time         183         175         181         188         191         193         194         1         <	All Other	68	68	68	68	72	89	90	•				
Contracted Teachers   30   18   27   31   31   32   31     Especial   1,046   1,038   1,036   1,043   1,048   1,053   1,053     Permanent   664   664   636   638   638   641   639   638     Probationary   104   100   97   95   90   89   89     Substitute   2   2   2   2   1   1   1     Part-time   183   175   181   188   191   193   194     Part-time   44   - 2   2   2   2   2   2   2     All Other   44   - 3   2,377   2,378   2,401   2,434   2,436     Cincias Medicas   2,423   2,347   2,377   2,398   2,410   2,434   2,436     Contracted Teachers   18   5   45   51   51   52   47     Permanent   295   293   292   289   285   284   283     Probationary   23   19   18   18   19   19   19   19     Part-time   19   18   18   19   19   19   19   19	All Other	24	23	37	40	44	46	47					
Especial   1,046   1,038   1,036   1,043   1,048   1,053   1,052   1													
Permanent   664   636   638   638   641   639   638   638   Frobationary   104   100   97   95   90   89   89   89			18		31	31	32	31					
Probationary   104   100   97   95   90   89   89   89   89   89   80   80	Especial				4 0 4 2	4 0 4 0	4.050	4.050					
Substitute         2         2         2         2         1         1         1           Part-time         183         175         181         188         191         193         194           Temporary         26         23         22         22         22         21         21           All Other         44                Ciencias Medicas         2,423         2,347         2,377         2,398         2,410         2,434         2,436           Cayey         Jun-19         Jul-19         Aug-19         Sep-19         Oct-19         Nov-19         Dec-19         Jan-20         Feb-20         Mar-20         Apr-20         Jun-20         Jun-20           Cayey         Jun-19         Jul-19         Aug-19         Sep-19         Oct-19         Nov-19         Dec-19         Jan-20         Feb-20         Mar-20         Apr-20         Jun-20         Jun-20         Par-20         Apr-20         Jun-20         Jun-20         Apr-20         Apr-20         Jun-20         Feb-20         Mar-20         Apr-20         Jun-20         2         2         2         2         2         2         2 <t< td=""><td>The state of the s</td><td></td><td></td><td></td><td></td><td></td><td></td><td></td><td></td><td></td><td></td><td></td><td></td></t<>	The state of the s												
Temporary   26   23   22   22   21   21   21   21   21	Permanent	664	636	638	638	641	639	638					
All Other 44	Permanent Probationary	664 104	636 100	638 97	638 95	641 90	639 89	638 89					
Ciencias Medicas         2,423         2,347         2,377         2,398         2,410         2,434         2,436           Cayey         Jun-19         Jul-19         Aug-19         Sep-19         Oct-19         Nov-19         Dec-19         Jan-20         Feb-20         Mar-20         Apr-20         May-20         Jun-20           Trust         37         35         36         35         38         38         39         Contracted Teachers         18         5         45         51         51         52         47         Contracted Teachers         18         5         45         51         51         52         47         Contracted Teachers         18         5         45         51         51         52         47         Contracted Teachers         18         5         45         51         51         52         47         Contracted Teachers         18         295         293         292         289         285         284         283         283         283         283         285         284         283         285         284         283         285         284         283         285         284         283         285         284         283         285 <td>Permanent Probationary Substitute</td> <td>664 104 2</td> <td>636 100 2</td> <td>638 97 2</td> <td>638 95 2</td> <td>641 90 1</td> <td>639 89 1</td> <td>638 89 1</td> <td></td> <td></td> <td></td> <td></td> <td></td>	Permanent Probationary Substitute	664 104 2	636 100 2	638 97 2	638 95 2	641 90 1	639 89 1	638 89 1					
Cayey         Jun-19         Jul-19         Aug-19         Sep-19         Oct-19         Nov-19         Dec-19         Jan-20         Feb-20         Mar-20         Apr-20         May-20         Jun-20           Trust         37         35         36         35         38         38         39           Contracted Teachers         18         5         45         51         51         52         47           Permanent         295         293         292         289         285         284         283           Probationary         23         19         18         20         20         21         21           Substitute         19         18         18         19         19         19         19           Part-time         6         2         3         12         17         19         18           Temporary         4         -         -         1         1         -         -           Especial         27         21         24         26         28         26         24           All Other         4         -         -         -         -         -	Permanent Probationary Substitute Part-time	664 104 2 183	636 100 2 175	638 97 2 181	638 95 2 188	641 90 1 191	639 89 1 193	638 89 1 194					
Trust 37 35 36 35 38 38 39  Contracted Teachers 18 5 45 51 51 52 47  Permanent 295 293 292 289 285 284 283  Probationary 23 19 18 20 20 21 21  Substitute 19 18 18 19 19 19 19  Part-time 6 2 3 12 17 19 18  Temporary 4 1 1 1  Especial 27 21 24 26 28 26 24  All Other 4	Permanent Probationary Substitute Part-time Temporary All Other	664 104 2 183 26 44	636 100 2 175 23	638 97 2 181 22	638 95 2 188 22	641 90 1 191 22	639 89 1 193 21	638 89 1 194 21					
Contracted Teachers         18         5         45         51         51         52         47           Permanent         295         293         292         289         285         284         283           Probationary         23         19         18         20         20         21         21           Substitute         19         18         18         19         19         19           Part-time         6         2         3         12         17         19         18           Temporary         4         -         -         1         1         -         -           Especial         27         21         24         26         28         26         24           All Other         4         -         -         -         -         -         -         -	Permanent Probationary Substitute Part-time Temporary All Other	664 104 2 183 26 44	636 100 2 175 23	638 97 2 181 22	638 95 2 188 22	641 90 1 191 22	639 89 1 193 21	638 89 1 194 21					
Permanent         295         293         292         289         285         284         283           Probationary         23         19         18         20         20         21         21           Substitute         19         18         18         19         19         19           Part-time         6         2         3         12         17         19         18           Temporary         4         -         -         1         1         -         -           Especial         27         21         24         26         28         26         24           All Other         4         -         -         -         -         -         -	Permanent Probationary Substitute Part-time Temporary All Other Ciencias Medicas	664 104 2 183 26 44 2,423	636 100 2 175 23 -	638 97 2 181 22 -	638 95 2 188 22 - <b>2,398</b>	641 90 1 191 22 - <b>2,410</b>	639 89 1 193 21 -	638 89 1 194 21 -	Jan-20 <u>Feb-20</u>	Mar-20	Apr-20	May-20	Jun-20
Probationary         23         19         18         20         20         21         21           Substitute         19         18         18         19         19         19         19           Part-time         6         2         3         12         17         19         18           Temporary         4         -         -         1         1         -         -           Especial         27         21         24         26         28         26         24           All Other         4         -         -         -         -         -         -	Permanent Probationary Substitute Part-time Temporary All Other Ciencias Medicas Cayey	664 104 2 183 26 44 2,423	636 100 2 175 23 - 2,347 Jul-19	638 97 2 181 22 - 2,377	638 95 2 188 22 - 2,398	641 90 1 191 22 - 2,410	639 89 1 193 21 - 2,434 Nov-19	638 89 1 194 21 - 2,436 Dec-19	Jan-20 Feb-20	Mar-20	Apr-20	May-20	Jun-20
Substitute         19         18         18         19         19         19         19           Part-time         6         2         3         12         17         19         18           Temporary         4         -         -         1         1         -         -           Especial         27         21         24         26         28         26         24           All Other         4         -         -         -         -         -         -	Permanent Probationary Substitute Part-time Temporary All Other Ciencias Medicas  Cayey Trust Contracted Teachers	664 104 2 183 26 44 2,423 Jun-19 37 18	636 100 2 175 23 - 2,347 Jul-19	638 97 2 181 22 - 2,377 Aug-19	638 95 2 188 22 - <b>2,398</b> Sep-19 35 51	641 90 1 191 22 - <b>2,410</b> Oct-19	639 89 1 193 21 - <b>2,434</b> Nov-19	638 89 1 194 21 - 2,436 Dec-19	Jan-20 <u>Feb-20</u>	Mar-20	Apr-20	May-20	Jun-20
Part-time         6         2         3         12         17         19         18           Temporary         4         -         -         1         1         -         -           Especial         27         21         24         26         28         26         24           All Other         4         -         -         -         -         -         -	Permanent Probationary Substitute Part-time Temporary All Other Ciencias Medicas  Cayey Trust Contracted Teachers Permanent	664 104 2 183 26 44 2,423 Jun-19 37 18 295	636 100 2 175 23 - 2,347 Jul-19 35 5 293	638 97 2 181 22 - 2,377 Aug-19 36 45 292	638 95 2 188 22 - 2,398 Sep-19 35 51 289	641 90 1 191 22 - 2,410 Oct-19 38 51 285	639 89 1 193 21 - - 2,434 Nov-19 38 52 284	638 89 1 194 21 - 2,436 Dec-19 39 47 283	Jan-20 <u>Feb-20</u>	Mar-20	Apr-20	May-20	Jun-20
Temporary     4     -     -     1     1     -     -       Especial     27     21     24     26     28     26     24       All Other     4     -     -     -     -     -     -	Permanent Probationary Substitute Part-time Temporary All Other Ciencias Medicas  Cayey Trust Contracted Teachers Permanent Probationary	664 104 2 183 26 44 <b>2,423</b> Jun-19 37 18 295 23	636 100 2 175 23 - 2,347 Jul-19 35 5 293 19	638 97 2 181 22 - 2,377 Aug-19 36 45 292 18	638 95 2 188 22 - <b>2,398</b> Sep-19 35 51 289 20	641 90 1 191 22 - <b>2,410</b> Oct-19 38 51 285 20	639 89 1 193 21 - <b>2,434</b> Nov-19 38 52 284 21	638 89 1 194 21 - 2,436 Dec-19 39 47 283 21	Jan-20 <u>Feb-20</u>	Mar-20	Apr-20	May-20	Jun-20
Especial         27         21         24         26         28         26         24           All Other         4         -         -         -         -         -         -         -         -	Permanent Probationary Substitute Part-time Temporary All Other Ciencias Medicas  Cayey Trust Contracted Teachers Permanent Probationary Substitute	664 104 2 183 26 44 <b>2,423</b> Jun-19 37 18 295 23	636 100 2 175 23 - 2,347 Jul-19 35 5 293 19	638 97 2 181 22 - 2,377 Aug-19 36 45 292 18 18	638 95 2 188 22 - <b>2,398</b> <b>Sep-19</b> 35 51 289 20 19	641 90 1 191 22 - 2,410 Oct-19 38 51 285 20 19	639 89 1 193 21 - <b>2,434</b> Nov-19 38 52 284 21 19	638 89 1 194 21 - 2,436 Dec-19 39 47 283 21 19	Jan-20 <u>Feb-20</u>	Mar-20	Apr-20	May-20	Jun-20
	Permanent Probationary Substitute Part-time Temporary All Other Ciencias Medicas  Cayey Trust Contracted Teachers Permanent Probationary Substitute Part-time	664 104 2 183 26 44 2,423 Jun-19 37 18 295 23 19 6	636 100 2 175 23 - 2,347 Jul-19 35 5 293 19 18 2	638 97 2 181 22 - 2,377 Aug-19 36 45 292 18 18 18 3	638 95 2 188 22 - <b>2,398</b> <b>Sep-19</b> 35 51 289 20 19 12	641 90 1 191 22 - <b>2,410</b> Oct-19 38 51 285 20 19 17	639 89 1 193 21 - <b>2,434</b> Nov-19 38 52 284 21 19	638 89 1 194 21 - 2,436 Dec-19 39 47 283 21 19	Jan-20 <u>Feb-20</u>	Mar-20	Apr-20	May-20	Jun-20
Cayey 433 395 438 456 463 463 455	Permanent Probationary Substitute Part-time Temporary All Other Ciencias Medicas  Cayey Trust Contracted Teachers Permanent Probationary Substitute Part-time Temporary	664 104 2 183 26 44 2,423 Jun-19 37 18 295 23 19 6 4	636 100 2 175 23 - 2,347 Jul-19 35 5 293 19 18 2	638 97 2 181 22 - 2,377 Aug-19 36 45 292 18 18 3	638 95 2 188 22 - 2,398 Sep-19 35 51 289 20 19 12 1	641 90 1 191 22 - 2,410 Oct-19 38 51 285 20 19 17 1	639 89 1 193 21 - 2,434 Nov-19 38 52 284 21 19 19	638 89 1 194 21 - 2,436 Dec-19 39 47 283 21 19 18	Jan-20 <u>Feb-20</u>	<u>Mar-20</u>	Apr-20	May-20	Jun-20
	Permanent Probationary Substitute Part-time Temporary All Other Ciencias Medicas  Cayey Trust Contracted Teachers Permanent Probationary Substitute Part-time Temporary Especial All Other	664 104 2 183 26 44 2,423 Jun-19 37 18 295 23 19 6 4 27	636 100 2 175 23 - 2,347 Jul-19 35 5 293 19 18 2 -	638 97 2 181 22 - 2,377 Aug-19 36 45 292 18 18 3 - 24	638 95 2 188 22 - 2,398 Sep-19 35 51 289 20 19 12 1 26	641 90 1 191 22 - 2,410 Oct-19 38 51 285 20 19 17 1 28	639 89 1 193 21 - 2,434 Nov-19 38 52 284 21 19 19	638 89 1 194 21 - 2,436 Dec-19 39 47 283 21 19 18	Jan-20 <u>Feb-20</u>	Mar-20	Apr-20	<u>May-20</u>	Jun-20

#### APPENDIX B: HEADCOUNT SUMMARY FOR UPR BY DEPARTMENT, CAMPUS AND CATEGORY (Continued) UPR en Humacao Sep-19 Nov-19 Jan-20 Feb-20 Apr-20 May-20 Trust Contracted Teachers Especial Permanent Temporary Probationary Substitute Part-time All Other Humacao UPR en Aguadilla Feb-20 Mar-20 Apr-20 May-20 Trust Permanent Probationary Substitute Part-time Contracted Teachers Especial All Other Aguadilla Oct-19 Jan-20 Feb-20 Mar-20 Apr-20 May-20 Jun-20 **UPR en Utuado** Jun-19 Jul-19 Sep-19 Trust Contracted Teachers Especial Permanent Probationary Substitute Part-time Temporary Utuado Feb-20 Mar-20 Apr-20 May-20 UPR en Carolina Trust Temporary Especial Permanent Probationary Substitute Part-time Contracted Teachers Carolina UPR en Arecibo Jun-19 lul-19 Aug-19 Sep-19 Oct-19 -19 Dec-19 Jan-20 Feb-20 Mar-20 Apr-20 May-20 Trust **Contracted Teachers** Part-time Substitute Especial Probationary Temporary All Other Arecibo **UPR** en Ponce Feb-20 Mar-20 Apr-20 May-20 Jun-20 Permanent Probationary Substitute Temporary All Other Contracted Teachers Especial All Other Ponce UPR en Bayamon Feb-20 Mar-20 Apr-20 May-20 Trust Permanent Probationary Part-time Temporary Especial All Other All Other

All Other Bayamon

**Total Headcount** 

10,400

9,806

10,520

11,078

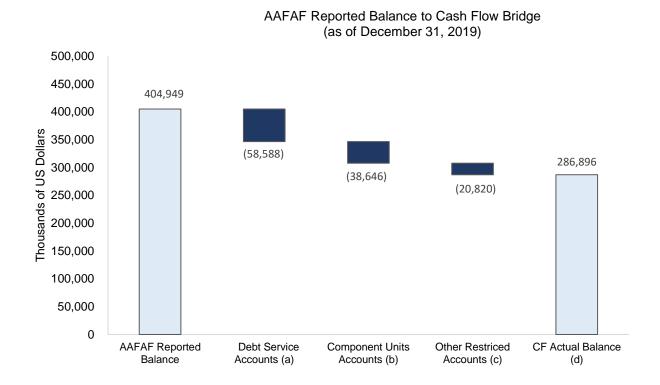
11,203

11,258

10,646

#### APPENDIX C: RECONCILIATION BETWEEN AAFAF REPORTED FIGURES<sup>3</sup> AND THE FIGURES IN THIS REPORT<sup>4</sup> AS OF DECEMBER 2019

				Varia	nce due to:
	AAFAF Reported	CF Actual			Nonoperational
(\$000's)	Balance (a)	Balance	Variance	Timing	Accounts
University of Puerto Rico ("UPR")	404,949	286,896	118,054		118,054



#### Notes:

- (a) Funds held in non-operational accounts at UPR include: \$58.6M for debt service obligations, \$38.6M for the UPR Component Units and \$20.8M in other restricted cash accounts.
- (b) Component Units Accounts managed by UPR not included in cash flow reporting: Desarrollos Universitarios, Inc. ("DUI"), Servicios Médicos Universitarios, Inc. ("the Hospital" or "SMU"), University of Puerto Rico Parking System, Inc. ("UPRPS"), Research Center for Molecular Sciences ("CICIM") and Materials Characterization Center, Inc. ("MCC").
- (c) Mainly related to accounts managed by UPR campuses; these funds are restricted and assigned to specific purposes.
- (d) Not all of ending cash balance is considered unrestricted. The University still considers some cash in its ending balance to be restricted and earmarked for designated operational purposes.

<sup>&</sup>lt;sup>3</sup> AAFAF reported figures as per "Summary of Bank Account Balances for the Government of Puerto Rico and its Instrumentalities" report dated December 31, 2019.

<sup>&</sup>lt;sup>4</sup> This report is prepared based on reported operational cash balances as of December 31, 2019, and there are two types of reconciliation differences between the sources of information: timing differences produced by the account delays, or cash being held in nonoperational bank accounts.