

PREMIUMS WRITTEN FOR ALL KIND OF MEDICAL EXPENSES AND HEALTH PLANS FOR THE YEAR 2024

									PI	REMIUMS V	VRITTEN								
	Private Small (2-5		Private La (more t	rge Groups than 51)	Private Indi	vidual Plans	Active	Employees of (Commonwealth	of PR	Retired Employ	ees of Commor	nwealth of PR	Federal	Government	Medicare	Medicare	Medicare	
Company	ACA Compliance	Transitional Period/1	ACA Compliance	Transitional Period/1	ACA Compliance	Transitional Period/1	Law 95	Law 158	Law 63	Corporations / Others	Medicare Suplementary or Medigap/1	Advantage	Other	Government Employees	Health Insurance/3	Supplementary or Medigap / 2	Advantage	Platino	Total
Health Maintenance Organizations																			
1 Auxilio Salud Plus, Inc.	95,368	-	6,842,533	-	-	-	-	-	-	-	-	-	-	-	-	-	-	-	6,937,90
2 First Medical Health Plan, Inc.	68,152,934	181,499	52,807,737	1,080,448	112,767,000	19,192,488	33,080,685	88,998,654	46,461,983	82,949,843	34,502	-	42,254,614	-	1,134,008,719	-	-	-	1,681,971,10
3 Humana Health Plans of Puerto Rico, Inc.	5,837	-	-	-	-	-	-	-	-	-	-	27,259,115	-	273,029	-	-	145,857,795	312,198,984	485,594,760
4 MCS Advantage Inc.	-	-	-	-	-	-	-	-	-	-	-	300,595,462	-	-	-	-	1,160,095,593	2,145,202,767	3,605,893,822
5 MCS Health Management Options, Inc.	-	-	-	-	-	-	-	-	-	-	-	-	-	-	-	-	-	-	-
6 MMM Healthcare, LLC	-	-	-	-	-	-	-	-	-	-	-	-	-	-	-	-	3,051,305,347	-	3,051,305,347
7 MMM Multi Health, LLC	-	-	-	-	-	-	-	-	-	-	-	-	-	-	1,225,696,436	-	-	-	1,225,696,436
8 PMC Medicare Choice, LLC	-	-	-	-	-	-	-	-	-	-	-	-	-	-	-	-	-	-	-
9 Plan Medico Servicios de Salud Bella Vista	45,303	499,011	-	1,777,471	5,217,247	347,869	-	-	339,307	-	-	-	-	-	-	9,890	-	-	8,236,098
10 Plan de Salud Menonita, Inc.	1,420,482	-	16,114,474	1,174,287	27,133,203	517,669	18,290,374	-	9,250,742	-	-	-	-	-	639,316,135	-	-	-	713,217,366
11 Ryder Health Plan, Inc.	-	-	-	30,782	1,089,355	-	-	-	-	-	-	-	-	-	-	1,800	-	-	1,121,937
12 Triple-S Advantage, Inc.	-	-	-	-	-	-	-	-	-	-	-	69,597,643	-	-	-	-	818,454,608	687,890,661	1,575,942,912
Sub-Total	69,719,924	680,510	75,764,744	4,062,988	146,206,805	20,058,026	51,371,059	88,998,654	56,052,032	82,949,843	34,502	397,452,220	42,254,614	273,029	2,999,021,290	11,690	5,175,713,343	3,145,292,412	12,355,917,685
Domestic Insurers																			
1 Delta Dental of PR, Inc.	501,881		15,538,610		1,982,577			100,628		232,492					15,746,260				34,102,448
2 Humana Insurance of Puerto Rico, Inc.	3,566,329	-	9,314,689	-	-	-	-	-	-	-	-	305,154	-	-	-	1,692,310	10,996,817	-	25,875,299
3 MAPFRE Life Insurance Company of PR	2,951,749	17,286,148	-	28,162,803	-	-	-	-	-	564,752	-	-	-	-	-	-	-	-	48,965,452
4 MCS Life Insurance Company	42,586,970	48,299,900	229,242,685	-	40,615,687	4,707,434	-	75,656	-	68,966,202	-	-	-	-	-	-	-	-	434,494,534
5 Triple-S Salud, Inc.	52,457,317	25,737,350	469,479,815	10,418,195	124,392,408	25,364,863	5,838,311	-	15,113,564	-	5,948,074	-	-	255,290,809	1,543,218,401	9,154,203	-	-	2,542,413,310
Sub-Total	102,064,246	91,323,398	723,575,799	38,580,998	166,990,672	30,072,297	5,838,311	176,284	15,113,564	69,763,446	5,948,074	305,154	-	255,290,809	1,558,964,661	10,846,513	10,996,817	-	3,085,851,043
Foreign Insurers																			
1 AETNA Life Insurance Company	-	-	-	522,329	-	-	-	-	-	-	-	-	-	553,059	-	-	-	-	1,075,388
2 Cigna Health and Life Insurance Company	14,929	-	1,492,029	-	-	-	-	-	-	-	774	-	-	-	-	-	-	-	1,507,732
3 Connecticut General Life Insurance Company	-	-	-	-	-	-	-	-	-	-	-	-	-	-	-	-	-	-	-
4 Mutual of Omaha Insurance Company	-	-	-	-	-	-	-	-	-	-	-	-	-	-	-	77,392	-	-	77,392
5 United of Omaha Life Insurance Company	-	-	-	-	-	-	-	-	-	-	-	-	-	-	-	10,916	-	-	10,916
6 United Healthcare Insurance Company	-	-	735,966	-	-	-	-	-	-	-	-	-	-	952	-	11,715,214	-	3,988,815	16,440,947
Sub-Total	14,929	-	2,227,995	522,329	-	-	-	_	-	-	774	-		554,011	-	11,803,522	-	3,988,815	19,112,375
Total	171,799,099	92,003,908	801,568,538	43,166,315	313,197,477	50,130,323	57,209,370	89,174,938	71,165,596	152,713,289	5,983,350	397,757,374	42,254,614	256,117,849	4,557,985,951	22,661,725	5,186,710,160	3,149,281,227	15,460,881,103

^{1 /} Including Grandfathered Plans

^{2 /} Supplementary to traditional Medicare

^{3 /} Include all the covered lives ~ PLAN VITAL



CLAIMS PAID FOR ALL KIND OF MEDICAL EXPENSES AND HEALTH PLANS FOR THE YEAR 2024

										CLAIMS	PAID								
	Private Small (2-5		Private La (more t	rge Groups than 51)	Private Indi	vidual Plans	Active	Employees of 0	Commonwealth	of PR	Retired Employ	rees of Commo	nwealth of PR	Federal	Government	Medicare	Medicare	Medicare	
Company	ACA Compliance	Transitional Period/1	ACA Compliance	Transitional Period/1	ACA Compliance	Transitional Period/1	Law 95	Law 158	Law 63	Corporations / Others	Medicare Suplementary or Medigap/1	Advantage	Other	Government Employees	Health Insurance/3	Supplementary or Medigap / 2	Advantage	Platino	Total
Health Maintenance Organizations															'				
1 Auxilio Salud Plus, Inc.	87,317	-	5,523,838	-	-	-	-	-	-	-		-	-	_	-	-	-	-	5,611,15
2 First Medical Health Plan, Inc.	55,135,542	129,486	45,514,291	943,693	84,405,885	19,371,977	24,825,861	93,894,705	43,079,871	84,036,363	12,794	-	43,988,043	-	1,093,201,965	-	-	-	1,588,540,47
3 Humana Health Plans of Puerto Rico, Inc.	561,253	-	-	-	280	-	-	-	-	-	-	26,423,962	-	1,608,534	-	-	144,571,280	231,932,412	405,097,721
4 MCS Advantage Inc.	-	-	-	-	-	-	-	-	-	-	-	237,651,264	-	-	-	-	850,185,494	1,954,011,453	3,041,848,211
5 MCS Health Management Options, Inc.	-	-	-	-	-	-	-	-	-	-	-	-	-	-	-	-	-	-	
6 MMM Healthcare, LLC	-	-	-	-	-	-	-	-	-	-	-	-	-	-	-	-	2,777,594,302	-	2,777,594,302
7 MMM Multi Health, LLC	-	-	-	-	-	-	-	-	-	-	-	-	-	-	1,110,172,351	-	-	-	1,110,172,351
8 PMC Medicare Choice, LLC	-	-	-	-	-	-	-	-	-	-	-	-	-	-	-	-	-	-	-
9 Plan Medico Servicios de Salud Bella Vista	10,754	192,517	-	1,317,021	2,675,415	391,494	-	-	189,728	-	-	-	-	-	-	3,821	-	-	4,780,750
10 Plan de Salud Menonita, Inc.	911,881	-	13,536,191	999,771	20,576,426	491,889	14,036,363	-	7,912,481	-	-	-	-	-	580,301,296	-	-	-	638,766,298
11 Ryder Health Plan, Inc.	-	-	-	376,030	1,176,431	-	-	-	-	-	-	-	-	-	-	8,948	-	-	1,561,409
12 Triple-S Advantage, Inc.	-	-	-	-	-	-	-	-	-	-	-	59,935,918	-	-	-	-	720,243,067	615,861,355	1,396,040,340
Sub-Total	56,706,747	322,003	64,574,320	3,636,515	108,834,437	20,255,360	38,862,224	93,894,705	51,182,080	84,036,363	12,794	324,011,144	43,988,043	1,608,534	2,783,675,612	12,769	4,492,594,143	2,801,805,220	10,970,013,013
Domestic Insurers																			
1 Delta Dental of PR, Inc.	400,131		12,388,348		1,580,634			80,227		185,357					12,553,899			-	27,188,596
2 Humana Insurance of Puerto Rico, Inc.	3,959,079	-	10,340,490	-	-	-	-	-	-	-	-	192,075	-	-	-	1,369,085	9,902,407	-	25,763,136
3 MAPFRE Life Insurance Company of PR	2,793,301	8,666,287	-	25,269,055	-	-	-	-	-	567,156	-	-	-	-	-	-	-	-	37,295,799
4 MCS Life Insurance Company	36,475,272	35,068,463	184,492,477	-	28,692,052	2,957,846	-	63,996	-	51,296,118	-	-	-	-	-	-	-	-	339,046,224
5 Triple-S Salud, Inc.	44,522,171	21,290,758	385,169,536	7,621,172	95,945,901	22,338,217	586,673	-	11,753,701	-	4,545,806	-	-	232,412,777	1,469,259,469	7,870,693	-	-	2,303,316,874
Sub-Total	88,149,954	65,025,508	592,390,851	32,890,227	126,218,587	25,296,063	586,673	144,223	11,753,701	52,048,631	4,545,806	192,075	-	232,412,777	1,481,813,368	9,239,778	9,902,407	-	2,732,610,629
Foreign Insurers																			
1 AETNA Life Insurance Company	-	-	-	471,439	-	-	-	-	-	-	_	-	-	477,144	-	-	-	-	948,583
2 Cigna Health and Life Insurance Company	308	-	216,073	-	-	-	-	-	-	-	-	-	-	-	-	-	-	-	216,381
3 Connecticut General Life Insurance Company	-	-	-	-	-	-	-	-	-	-	-	-	-	-	-	-	-	-	-
4 Mutual of Omaha Insurance Company	-	-	-		-		-	-	-	-	-	-	-	-	-	46,055	-	-	46,055
5 United of Omaha Life Insurance Company	-	-	-	-	-	-	-	-	-	-	-	-	-	-	-	3,044	-	-	3,044
6 United Healthcare Insurance Company	-	-	351,339	-	-	-	-	-	-	-	-	-	-	847	-	7,945,946	-	3,722,317	12,020,449
Sub-Total	308	-	567,412	471,439	-	-	-	-	-	-	-	-	-	477,991	-	7,995,045	-	3,722,317	13,234,512
Total	144,857,009	65,347,511	657,532,583	36,998,181	235,053,024	45,551,423	39,448,897	94,038,928	62,935,781	136,084,994	4,558,600	324,203,219	43,988,043	234,499,302	4,265,488,980	17.247.592	4,502,496,550	2.805.527.537	13,715,858,154

^{1 /} Including Grandfathered Plans

^{2 /} Supplementary to traditional Medicare

^{3 /} Include all the covered lives ~ PLAN VITAL



NUMBER OF INSURED FOR ALL KIND OF MEDICAL EXPENSES AND HEALTH PLANS FOR THE YEAR 2024

									N	JMBER OF	INSURED								
	Private Small (2-		Private Lar (more th		Private Indi	vidual Plans	Activ	e Employees of Co	ommonwealth	of PR	Retired Emplo	oyees of Common		Federal	Government	Medicare			
Company	ACA Compliance	Transitional Period/1	ACA Compliance	Transitional Period/1	ACA Compliance	Transitional Period/1	Law 95	Law 158	Law 63	Corporations / Others	Medicare Suplementary or Medigap/1	Advantage		overnment mployees	Health Insurance/3	Supplementary or Medigap / 2	Medicare Advantage	Medicare Platino	Total
Health Maintenance Organizations																			
1 Auxilio Salud Plus, Inc.	73	-	3,842	-	-	-	-	-	-	-	_	-	-	-	-		-	-	3,915
2 First Medical Health Plan, Inc.	29,684	95	19,766	468	46,337	15,631	7,217	34,162	19,940	33,296	2	-	8,025	-	267,741	-	-	-	482,364
3 Humana Health Plans of Puerto Rico, Inc.	-	-	-	-	-	-	-	-	-	-	-	2,406	-	-	-	_	17,254	18,333	37,993
4 MCS Advantage Inc.	-	-	-	-	-	-	-	-	-	-	-	16,978	-	-	-	_	109,696	164,181	290,855
5 MCS Health Management Options, Inc.	-	-	-	-	-	-	-	-	-	-	-	-	-	-	-	-	-	-	-
6 MMM Healthcare, LLC	-	-	-	-	-	-	-	-	-	-	-	-	-	-	-	_	209,914	-	209,914
7 MMM Multi Health, LLC	-	-	-	-	-	-	-	-	-	-	-	-	-	-	277,785	-	-	-	277,785
8 PMC Medicare Choice, LLC	-	-	-	-	-	-	-	-	-	-	-	-	-	-	-	_	-	-	-
9 Plan Medico Servicios de Salud Bella Vista	50	228	-	1,442	2,712	440	-	-	241	-	_	-	-	-	-	7	-	-	5,120
10 Plan de Salud Menonita, Inc.	826	-	8,797	759	12,217	278	10,981	-	4,727	-	_	-	-	-	150,900	-	-	-	189,485
11 Ryder Health Plan, Inc.	-	-	-	-	494	-	-	-	-	-	-	-	-	-	-	. 3	-	-	497
12 Triple-S Advantage, Inc.	-	-	-	-	-	-	-	-	-	-	_	20,254	-	-	-	_	65,553	37,622	123,429
Sub-Total	30,633	323	32,405	2,669	61,760	16,349	18,198	34,162	24,908	33,296	2	39,638	8,025	-	696,426	10	402,417	220,136	1,621,357
Domestic Insurers																			
1 Delta Dental of PR, Inc.	4,788		148,240		18,914			960		2,218					150,221				325,341
2 Humana Insurance of Puerto Rico, Inc.	-	-	-	-	-	-	-	-	-	-	-	25	-	-	-	910	4,755	-	5,690
3 MAPFRE Life Insurance Company of PR	898	5,541	-	13,586	-	-	-	-	-	176	-	-	-	-	-	-	-	-	20,201
4 MCS Life Insurance Company	13,053	11,628	100,530	-	19,892	2,213	-	32	-	25,418	-	-	-	-	-	-	-	-	172,766
5 Triple-S Salud, Inc.	16,884	6,233	240,177	-	51,988	11,652	-	-	1,809	10,467	1,311	-	-	58,040	397,463	3,523	-	-	799,547
Sub-Total	35,623	23,402	488,947	13,586	90,794	13,865	-	992	1,809	38,279	1,311	25	-	58,040	547,684	4,433	4,755	-	1,323,545
Foreign Insurers																			
1 AETNA Life Insurance Company	-	-	-	210	-	-	-	-	-		_	-	-	10	-	_	-	-	220
2 Cigna Health and Life Insurance Company	8	-	643	-	-	-	-	-	-	-	-	-	-	-	-	-	-	-	651
3 Connecticut General Life Insurance Company	-	-	-	-	-	-	-	-	-	-	-	-	-	-	-	-	-	-	-
4 Mutual of Omaha Insurance Company	-	-	-	-	-	-	-	-	-	-	-	-	-	-	-	45	-	-	45
5 United of Omaha Life Insurance Company	-	-	-	-	-	-	-	-	-	-	-	-	-	-	-	4	-	-	4
6 United Healthcare Insurance Company	-	-	200	-	-	-	-	-	-	-	-	-	-	-	-	5,621	-	4,104	9,925
Sub-Total	8	-	843	210	-	-	-	-	-	-	-	-	-	10	-	5,670	-	4,104	10,845
Total	66,264	23,725	522,195	16,465	152,554	30,214	18,198	35,154	26,717	71,575	1,313	39,663	8,025	58,050	1,244,110	10,113	407,172	224,240	2,955,747

^{1 /} Including Grandfathered Plans

^{2 /} Supplementary to traditional Medicare

^{3 /} Include all the covered lives ~ PLAN VITAL

								INS	URED CHILD	REN						
			Under 1 Year			1 to 5 Years			6 to 12 Years			13 to 18 Years		י	Γotal Children	
	Company	Females	Males	Total	Females	Males	Total	Females	Males	Total	Females	Males	Total	Females	Males	Total
Hea	lth Maintenance Organizations															
1	Auxilio Salud Plus, Inc.	11	2	13	66	33	99	131	45	176	235	60	295	443	140	583
2	First Medical Health Plan, Inc.	1,103	1,180	2,283	9,649	10,180	19,829	18,469	19,640	38,109	20,701	21,652	42,353	49,922	52,652	102,574
3	Humana Health Plans of Puerto Rico, Inc.	-	-	-	-	-	-	-	-	-	-	-	-	-	-	-
4	MCS Advantage Inc.	-	-	-	-	-	-	-	-	-	-	-	-	-	-	-
5	MCS Health Management Options, Inc.	-	-	-	-	-	-	-	-	-	-	-	-	-	-	-
6	MMM Healthcare, LLC	-	-	-	-	-	-	-	-	-	-	-	-	-	-	-
7	MMM Multi Health, LLC	1,212	1,206	2,418	7,373	7,633	15,006	13,399	14,099	27,498	13,616	14,056	27,672	35,600	36,994	72,594
8	PMC Medicare Choice, LLC	-	-	-	-	-	-	-	-	-	-	-	-	-	-	-
9	Plan Medico Servicios de Salud Bella Vista	9	16	25	69	81	150	149	166	315	177	168	345	404	431	835
10	Plan de Salud Menonita, Inc.	1,876	1,959	3,835	4,875	5,109	9,984	9,183	9,867	19,050	9,637	9,865	19,502	25,571	26,800	52,371
11	Ryder Health Plan, Inc.	-	-	-	1	1	2	8	4	12	16	14	30	25	19	44
12	Triple-S Advantage, Inc.	-	-	-	-	-	-	-	-	-	-	-	-	-	-	-
	Sub-Total	4,211	4,363	8,574	22,033	23,037	45,070	41,339	43,821	85,160	44,382	45,815	90,197	111,965	117,036	229,001
Don	nestic Insurers															
1	Delta Dental of PR, Inc.	1,119	1,096	2,215	7,416	7,755	15,171	13,513	14,552	28,065	15,973	16,281	32,254	38,021	39,684	77,705
2	Humana Insurance of Puerto Rico, Inc.	-	-	-	-	-	-	-	-	-	-	-	-	-	-	-
3	MAPFRE Life Insurance Company of PR	55	45	100	301	317	618	662	696	1,358	845	833	1,678	1,863	1,891	3,754
4	MCS Life Insurance Company	450	464	914	2,603	2,637	5,240	5,012	5,167	10,179	6,660	6,744	13,404	14,725	15,012	29,737
5	Triple-S Salud, Inc.	3,081	3,169	6,250	19,022	20,123	39,145	33,394	35,032	68,426	36,100	37,157	73,257	91,597	95,481	187,078
	Sub-Total	4,705	4,774	9,479	29,342	30,832	60,174	52,581	55,447	108,028	59,578	61,015	120,593	146,206	152,068	298,274
Fore	ign Insurers															
1	AETNA Life Insurance Company	-	1	1	1	1	2	1	2	3	29	16	45	31	20	51
2	Cigna Health and Life Insurance Company	-	-	-	-	-	-	-	1	1	1	-	1	1	1	2
3	Connecticut General Life Insurance Company	-	-	-	-	-	-	-	-	-	-	-	-	-	-	-
4	Mutual of Omaha Insurance Company	-	-	-	-	-	-	-	-	-	-	-	-	-	-	-
5	United of Omaha Life Insurance Company	-	-	-	-	-	-	-	-	-	-	-	-	-	-	-
6	United Healthcare Insurance Company	-	-	-	5	2	7	5	6	11	24	23	47	34	31	65
	Sub-Total	-	1	1	6	3	9	6	9	15	54	39	93	66	52	118
	Total	8,916	9,138	18,054	51,381	53,872	105,253	93,926	99,277	193,203	104,014	106,869	210,883	258,237	269,156	527,393

						INSURE	D ADULTS					
		19 to 29 Years			30 to 40 Years			41 to 52 Years		5	Sub-Total Adults	
Company	Females	Males	Total	Females	Males	Total	Females	Males	Total	Females	Males	Total
Health Maintenance Organizatio	ns											
1 Auxilio Salud Plus, Inc.	534	282	816	486	312	798	605	266	871	1,625	860	2,485
2 First Medical Health Plan, Inc.	42,084	37,754	79,838	41,179	29,863	71,042	53,646	41,307	94,953	136,909	108,924	245,833
3 Humana Health Plans of Puerto Rico, Inc.	23	64	87	101	193	294	629	882	1,511	753	1,139	1,892
4 MCS Advantage Inc.	255	449	704	783	1,106	1,889	4,526	5,336	9,862	5,564	6,891	12,455
5 MCS Health Management Options, Inc.	-	-	-		-	-		-	-	-	-	-
6 MMM Healthcare, LLC	159	276	435	467	736	1,203	2,374	3,311	5,685	3,000	4,323	7,323
7 MMM Multi Health, LLC	26,397	21,558	47,955	24,217	16,590	40,807	24,928	18,754	43,682	75,542	56,902	132,444
8 PMC Medicare Choice, LLC			-			-			-	-	-	-
9 Plan Medico Servicios de Salud Bella Vista	380	384	764	446	361	807	659	640	1,299	1,485	1,385	2,870
10 Plan de Salud Menonita, Inc.	19,668	14,436	34,104	19,021	11,365	30,386	18,936	13,338	32,274	57,625	39,139	96,764
11 Ryder Health Plan, Inc.	27	37	64	24	33	57	56	75	131	107	145	252
12 Triple-S Advantage, Inc.	84	161	245	296	445	741	1,491	1,934	3,425	1,871	2,540	4,411
Sub-Total	89,611	75,401	165,012	87,020	61,004	148,024	107,850	85,843	193,693	284,481	222,248	506,729
Domestic Insurers												
1 Delta Dental of PR, Inc.	31,256	27,127	58,383	29,526	21,718	51,244	36,108	28,480	64,588	96,890	77,325	174,215
2 Humana Insurance of Puerto Rico, Inc.	-	-	-	2	-	2	45	44	89	47	44	91
3 MAPFRE Life Insurance Company of PR	1,778	1,736	3,514	1,886	1,494	3,380	2,854	2,398	5,252	6,518	5,628	12,146
4 MCS Life Insurance Company	15,936	15,889	31,825	15,509	13,973	29,482	22,162	19,787	41,949	53,607	49,649	103,256
5 Triple-S Salud, Inc.	77,274	68,700	145,974	74,281	61,690	135,971	80,654	69,926	150,580	232,209	200,316	432,525
Sub-Total	126,244	113,452	239,696	121,204	98,875	220,079	141,823	120,635	262,458	389,271	332,962	722,233
Foreign Insurers												
1 AETNA Life Insurance Company	75	55	130	6	8	14	4	7	11	85	70	155
2 Cigna Health and Life Insurance Company	5	1	6	15	11	26	5	26	31	25	38	63
3 Connecticut General Life Insurance Compan	7		-			-			-	-	-	-
4 Mutual of Omaha Insurance Company			-			-			-	-	-	-
5 United of Omaha Life Insurance Company			-			-			-	-	-	-
6 United Healthcare Insurance Company	16	22	38	25	40	65	55	47	102	96	109	205
Sub-Total	96	78	174	46	59	105	64	80	144	206	217	423
Total	215,951	188,931	404,882	208,270	159,938	368,208	249,737	206,558	456,295	673,958	555,427	1,229,385

						INSURE	D ADULTS					
		53 to 64 Years			65 to 75 Years			75 and Over			Total Adults	
Company	Females	Males	Total	Females	Males	Total	Females	Males	Total	Females	Males	Total
Health Maintenance Organizations												
1 Auxilio Salud Plus, Inc.	554	214	768	58	17	75	3	1	4	2,240	1,092	3,332
2 First Medical Health Plan, Inc.	59,589	44,851	104,440	11,016	8,221	19,237	6,260	4,020	10,280	213,774	166,016	379,790
3 Humana Health Plans of Puerto Rico, Inc.	2,447	2,819	5,266	8,768	7,837	16,605	7,969	6,261	14,230	19,937	18,056	37,993
4 MCS Advantage Inc.	19,057	18,919	37,976	78,391	61,639	140,030	58,881	41,513	100,394	161,893	128,962	290,855
5 MCS Health Management Options, Inc.	-	-	-	-	-	-	-	-	-	-	-	-
6 MMM Healthcare, LLC	9,006	11,159	20,165	51,800	43,518	95,318	51,670	35,438	87,108	115,476	94,438	209,914
7 MMM Multi Health, LLC	28,038	21,374	49,412	8,340	6,174	14,514	5,475	3,346	8,821	117,395	87,796	205,191
8 PMC Medicare Choice, LLC			-			-			-	-	-	-
9 Plan Medico Servicios de Salud Bella Vista	710	652	1,362	18	26	44	7	2	9	2,220	2,065	4,285
10 Plan de Salud Menonita, Inc.	17,251	12,541	29,792	3,797	2,921	6,718	2,300	1,540	3,840	80,973	56,141	137,114
11 Ryder Health Plan, Inc.	108	80	188	4	2	6	7	-	7	226	227	453
12 Triple-S Advantage, Inc.	5,825	6,355	12,180	31,914	25,350	57,264	29,532	20,042	49,574	69,142	54,287	123,429
Sub-Total	142,585	118,964	261,549	194,106	155,705	349,811	162,104	112,163	274,267	783,276	609,080	1,392,356
Domestic Insurers												
1 Delta Dental of PR, Inc.	30,222	23,901	54,123	6,502	5,291	11,793	4,657	2,848	7,505	138,271	109,365	247,636
2 Humana Insurance of Puerto Rico, Inc.	180	93	273	1,415	1,446	2,861	1,354	1,111	2,465	2,996	2,694	5,690
3 MAPFRE Life Insurance Company of PR	1,982	1,923	3,905	166	176	342	23	31	54	8,689	7,758	16,447
4 MCS Life Insurance Company	18,591	16,985	35,576	1,621	2,014	3,635	260	302	562	74,079	68,950	143,029
5 Triple-S Salud, Inc.	72,037	61,505	133,542	14,866	12,664	27,530	11,510	7,362	18,872	330,622	281,847	612,469
Sub-Total	123,012	104,407	227,419	24,570	21,591	46,161	17,804	11,654	29,458	554,657	470,614	1,025,271
Foreign Insurers												
1 AETNA Life Insurance Company	1	2	3	1	3	4	6	1	7	93	76	169
2 Cigna Health and Life Insurance Company	1	12	13	1	4	5	-	-	-	27	54	81
3 Connecticut General Life Insurance Company			-			-			-	-	-	-
4 Mutual of Omaha Insurance Company			-	7	9	16	16	13	29	23	22	45
5 United of Omaha Life Insurance Company			-	1	-	1	2	1	3	3	1	4
6 United Healthcare Insurance Company	96	65	161	2,788	2,062	4,850	2,792	1,852	4,644	5,772	4,088	9,860
Sub-Total	98	79	177	2,798	2,078	4,876	2,816	1,867	4,683	5,918	4,241	10,159
Total	265,695	223,450	489,145	221,474	179,374	400,848	182,724	125,684	308,408	1,343,851	1,083,935	2,427,786

-						INSUR	ED CHILDREN AND) ADULTS				
			Total Children			Total Adult		Total	Total	Total	Total	
	Company	Females	Males	Total	Females	Males	Total	Females	Males	Classified Insureds	Unclassified Insureds	Gran Total
Hea	alth Maintenance Organizations											
1	Auxilio Salud Plus, Inc.	443	140	583	2,240	1,092	3,332	2,683	1,232	3,915	-	3,915
2	First Medical Health Plan, Inc.	49,922	52,652	102,574	213,774	166,016	379,790	263,696	218,668	482,364	-	482,364
3	Humana Health Plans of Puerto Rico, Inc.	-	-	-	19,937	18,056	37,993	19,937	18,056	37,993	-	37,993
4	MCS Advantage Inc.	-	-	-	161,893	128,962	290,855	161,893	128,962	290,855	-	290,855
5	MCS Health Management Options, Inc.	-	-	-	-	-	-	-	-	-	-	-
6	MMM Healthcare, LLC	-	-	-	115,476	94,438	209,914	115,476	94,438	209,914	-	209,914
7	MMM Multi Health, LLC	35,600	36,994	72,594	117,395	87,796	205,191	152,995	124,790	277,785	-	277,785
8	PMC Medicare Choice, LLC	-	-	-	-	-	-	-	-	-	-	-
9	Plan Medico Servicios de Salud Bella Vista	404	431	835	2,220	2,065	4,285	2,624	2,496	5,120	-	5,120
10	Plan de Salud Menonita, Inc.	25,571	26,800	52,371	80,973	56,141	137,114	106,544	82,941	189,485	-	189,485
11	Ryder Health Plan, Inc.	25	19	44	226	227	453	251	246	497	-	497
12	Triple-S Advantage, Inc.	-	-	-	69,142	54,287	123,429	69,142	54,287	123,429	-	123,429
	Sub-Total	111,965	117,036	229,001	783,276	609,080	1,392,356	895,241	726,116	1,621,357	-	1,621,357
Do	mestic Insurers											
1	Delta Dental of PR, Inc.	38,021	39,684	77,705	138,271	109,365	247,636	176,292	149,049	325,341	-	325,341
2	Humana Insurance of Puerto Rico, Inc.	-	-	-	2,996	2,694	5,690	2,996	2,694	5,690	-	5,690
3	MAPFRE Life Insurance Company of PR	1,863	1,891	3,754	8,689	7,758	16,447	10,552	9,649	20,201	-	20,201
4	MCS Life Insurance Company	14,725	15,012	29,737	74,079	68,950	143,029	88,804	83,962	172,766	-	172,766
5	Triple-S Salud, Inc.	91,597	95,481	187,078	330,622	281,847	612,469	422,219	377,328	799,547	-	799,547
	Sub-Total	146,206	152,068	298,274	554,657	470,614	1,025,271	700,863	622,682	1,323,545	-	1,323,545
For	eign Insurers											
1	AETNA Life Insurance Company	31	20	51	93	76	169	124	96	220	-	220
2	Cigna Health and Life Insurance Company	1	1	2	27	54	81	28	55	83	568	651
3	Connecticut General Life Insurance Company	-	-	-	-	-	-	-	-	-	-	-
4	Mutual of Omaha Insurance Company	-	-	-	23	22	45	23	22	45	-	45
5	United of Omaha Life Insurance Company	-	-	-	3	1	4	3	1	4	-	4
6	United Healthcare Insurance Company	34	31	65	5,772	4,088	9,860	5,806	4,119	9,925	-	9,925
	Sub-Total	66	52	118	5,918	4,241	10,159	5,984	4,293	10,277	568	10,845
	Total	258,237	269,156	527,393	1,343,851	1,083,935	2,427,786	1,602,088	1,353,091	2,955,179	568	2,955,747

GOVERNMENT OF PUERTO RICO

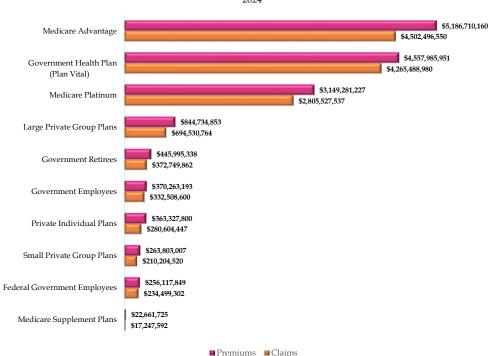
DISTRIBUTIONS BY TYPE	OF HEALTH COVERA	GE FOR THE YEAR 2024

Г	DISTRIB	UTION OF PREMI	JMS WRITTEN	AND CLAI	MS PAID	
Type of Health Coverage		Premiums	%		Claims	MLR
Medicare Advantage	\$	5,186,710,160	33.5%	\$	4,502,496,550	86.8%
Government Health Plan	\$	4,557,985,951	29.5%	\$	4,265,488,980	93.6%
Medicare Platinum	\$	3,149,281,227	20.4%	\$	2,805,527,537	89.1%
Large Private Group Plans	\$	844,734,853	5.5%	\$	694,530,764	82.2%
Government Retirees	\$	445,995,338	2.9%	\$	372,749,862	83.6%
Government Employees	\$	370,263,193	2.4%	\$	332,508,600	89.8%
Private Individual Plans	\$	363,327,800	2.3%	\$	280,604,447	77.2%
Small Private Group Plans	\$	263,803,007	1.7%	\$	210,204,520	79.7%
Federal Government Employees	\$	256,117,849	1.7%	\$	234,499,302	91.6%
Medicare Supplement Plans	\$	22,661,725	0.1%	\$	17,247,592	76.1%
Total	\$	15,460,881,103	100%	\$	13,715,858,154	

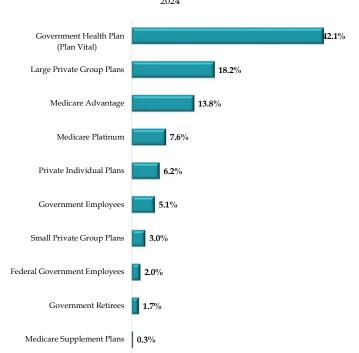
DISTRIBUT	TION OF INSURED LIVE	es .
Type of Health Coverage	Suscribers	%
Government Health Plan	1,244,110	42.1%
Large Private Group Plans	538,660	18.2%
Medicare Advantage	407,172	13.8%
Medicare Platinum	224,240	7.6%
Private Individual Plans	182,768	6.2%
Government Employees	151,644	5.1%
Small Private Group Plans	89,989	3.0%
Federal Government Employees	58,050	2.0%
Government Retirees	49,001	1.7%
Medicare Supplement Plans	10,113	0.3%
Total	2,955,747	100%

%
93.6%
91.6%
89.8%
89.1%
86.8%
83.6%
82.2%
79.7%
77.2%
76.1%

Premiums Written and Claims Paid by Type of Health Coverage



Insured Lives by Type of Health Coverage



Medical Loss Ratio 2024



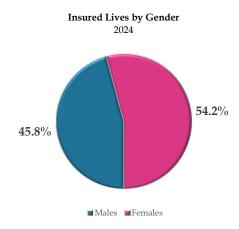
Reference: Report of Premiums Written and Claims Paid for all Kind of Medical Expense Insurance and Number of Insureds Prepared By. TCR (06/30/2025)

GOVERNMENT OF PUERTO RICO

DISTRIBUTIONS BY NUMBER OF INSURED LIVES CLASSIFIED BY AGES AND GENDER FOR THE YEAR 2024

D	DISTRIBUTION OF INSURED LIVES BY AGE AND GENDER												
Ages	Males	%	Females	%									
Under 1 Year	9,138	0.7%	8,916	0.6%									
1 to 5 Years	53,872	4.0%	51,381	3.2%									
6 to 12 Years	99,277	7.3%	93,926	5.9%									
13 to 18 Years	106,869	7.9%	104,014	6.5%									
19 to 29 Years	188,931	14.0%	215,951	13.5%									
30 to 40 Years	159,938	11.8%	208,270	13.0%									
41 to 52 Years	206,558	15.3%	249,737	15.6%									
53 to 64 Years	223,450	16.5%	265,695	16.6%									
65 to 75 Years	179,374	13.3%	221,474	13.8%									
75 and Over	125,684	9.3%	182,724	11.4%									
Total	1,353,091	100%	1,602,088	100%									

DISTRIBUTION OF INSURED LIVES BY AGE		
Ages	Suscribers	%
Under 1 Year	18,054	0.6%
1 to 5 Years	105,253	3.6%
6 to 12 Years	193,203	6.5%
13 to 18 Years	210,883	7.1%
19 to 29 Years	404,882	13.7%
30 to 40 Years	368,208	12.5%
41 to 52 Years	456,295	15.4%
53 to 64 Years	489,145	16.6%
65 to 75 Years	400,848	13.6%
75 and Over	308,408	10.4%
Total	2,955,179	100%



Insured Lives by Age and Gender

